

IBM Director 4.20 Events Reference

Part Number: 24R9672

Note:
Before using this information and the product it supports, read the general information in Appendix F, "Notices," on page 227.
Second Edition (December 2004)
© Copyright International Business Machines Corporation 2004. All rights reserved. US Government Users Restricted Rights – Use, duplication or disclosure restricted by GSA ADP Schedule Contract with IBM Corp.

Contents

Figures
Tables
Preface
How this book is organized
Notices that are used in this book
IBM Director documentation
IBM Director resources on the World Wide Web
Chapter 1. Managing and monitoring systems with event action plans
How events work in the IBM Director environment
Monitoring operating-system specific events in the IBM Director environment
Processing an event in the IBM Director environment
Planning and designing event action plan implementations
Grouping managed objects
Structuring event action plans
Structuring event filters
Building an event action plan
Creating a new event action plan
Creating event filters
Customizing event actions
Activating the event action plan
Working with existing event action plans
Modifying an event action plan
Viewing and changing system variables
Enabling and viewing an event action history
Viewing event action plan associations
Restricting event action plans

Exporting event action plans	
Chapter 2. Active PCI Manager events	1 9
Chapter 3. Platform Event Trap (PET) events from Alert Standard Format (ASF) systems	52
Chapter 4. BladeCenter Assistant events	36
Chapter 5. Capacity Manager events	30
Chapter 6. Common Information Model (CIM) events 6 FTMI events 6 FTMI queries 6	36
Chapter 7. IBM Director events 7 Resource monitor event types 7 Process monitor event types 7 Scheduler event types 7	73 73
Chapter 8. Mass Configuration events	30
Chapter 9. Management Processor Assistant (MPA) events8Component events8Deployment events9Environmental events9Platform events9Component events technical information10Deployment events technical information10Environmental events technical information10Platform events technical information10Platform events technical information10Platform events technical information10	32 93 94 97 97 98
Chanter 10 SNMP events	10

Chapter 11. Software Rejuvenation events 115 Prediction 115 Schedule events 117
Chapter 12. Storage (ServeRAID) events
Chapter 13. System Availability events
Appendix A. SNMP information
Appendix B. CIM events
Appendix C. IBM Director Agent events found in the event log
Appendix D. Terminology summary and abbreviation list 219 IBM Director terminology summary 219 Abbreviation and acronym list 220
Appendix E. Getting help and technical assistance225Before you call225Using the documentation226Getting help and information from the World Wide Web226Software service and support226
Appendix F. Notices 227 Edition notice. 228 Trademarks 228
Glossary
Index 246

Figures

1.	"Event Action Plan Builder" window	26
2.	"Simple Event Filter Builder" window: Event Type page	30
3.	"Customize Action" window: Customizing an action for a ticker-tape alert	37
4.	"Event Action Plan Builder" window: Event action plan with an event filter and event action assigned to it	40
5.	"Customize Action" window displaying example values	42
6.	Prompt when modifying an existing event action plan	45
7.	Resource monitor example for string variables	71
	Resource monitor example of an integer variable	
	"New Scheduled Job" window	

© Copyright IBM Corp. 2004

Tables

1.	Event filters	28
2.	Event Filter Builder notebook pages	31
3.	Event action types	5
4.	Event data substitution variables	37
5.	Active PCI Manager events	0
6.	Events that are published only if they occur	0
	ASF events	
8.	ASF events technical information	5
9.	BladeCenter Assistant events	9
	Capacity Manager events	
	IBM Director Agent events	
	CIM.Director Agent event extended attributes	
	Network events	
	ServeRAID Health event type text	
	IBM Director resource monitor event details	
	Process monitor event details	
	New scheduled job event details	
	IBM Director events	
	Mass Configuration events	
	MPA component events	
	Deployment events	
	Environmental events	
	Platform events	
	MPA events component technical information	
	Deployment events	
	Environmental events	
	Platform events	
28	SNMP events 111	4

29.	Software Rejuvenation prediction	115
30.		
31.	System availability events	123
32.	iBMPSGTemperatureEvent	124
33.	iBMPSGVoltageEvent	126
34.	iBMPSGChassisEvent	127
35.	iBMPSGFanEvent	128
36.	iBMPSGProcessorEvent	130
37.	iBMPSGStorageEvent	130
38.	iBMPSGAssetEvent	132
39.	iBMPSGSMARTEvent	132
40.	iBMPSGPOSTEvent (reserved for later use)	134
41.		
42.	iBMPSGLANLeashEvent	135
43.	iBMPSGLeashExpirationEvent	136
44.	iBMPSGWarrantyExpirationEvent	137
45.	iBMPSGRedundantNetworkAdapterEvent	138
46.	iBMPSGRedundantNetworkAdapterSwitchoverEvent	140
47.	iBMPSGRedundantNetworkAdapterSwitchbackEvent	141
48.	iBMPSGProcessorPFEvent	142
49.	iBMPSGMemoryPFEvent	143
50.	iBMPSGPFAEvent	145
51.	iBMPSGPowerSupplyEvent	146
52.	iBMPSGErrorLogEvent	147
53.	iBMPSGRemoteLoginEvent	148
54.	iBMPSGNetworkAdapterFailedEvent	149
55.	iBMPSGNetworkAdapterOfflineEvent	150
56.	·	
57.	iBMPSGSPPowerSupplyEvent	153
58.	iBMDASDBackplaneEvent	154
	·	155

60.	iBMGenericVoltageEvent	156
61.	iBMPSGServeRAIDNoControllers	157
62.	iBMServeRAIDControllerFail	158
63.	iBMServeRAIDDeadBattery	158
64.	iBMPSGServeRAIDDeadBatteryCache	159
65.	iBMServeRAIDPollingFail	159
66.	iBMServeRAIDConfigFail	160
67.	iBMServeRAIDControllerAdded	160
68.	iBMServeRAIDControllerReplaced	160
69.	iBMServeRAIDControllerFailover	161
70.	iBMServeRAIDVersionMismatch	
71.	iBMServeRAIDControllerBatteryOvertemp	162
72.	iBMServeRAIDControllerBadStripes	
73.	iBMServeRAIDController	163
74.	iBMServeRAIDLogicalDriveCritical	163
75.	iBMServeRAIDLogicalDriveBlocked	164
76.	iBMServeRAIDLogicalDriveOffLine	165
77.	iBMServeRAIDRebuildDetected	165
78.	iBMServeRAIDRebuildComplete	166
79.	iBMServeRAIDRebuildComplete	166
80.	iBMServeRAIDsyncDetected	167
81.	iBMServeRAIDsyncComplete	167
82.	iBMServeRAIDsyncFail	168
83.	iBMServeRAIDMigrationDetected	168
84.	iBMServeRAIDMigrationComplete	169
85.	iBMServeRAIDMigrationFail	169
86.	iBMServeRAIDCompressionDetected	170
87.	iBMServeRAIDCompressionComplete	170
88.		
89.	iBMServeRAIDCompressionDetected	171
90	iBMServeRAIDCompressionComplete	172

91.	iBMServeRAIDCompressionFail	172
92.	iBMServeRAIDFlashCopyDetected	173
93.	iBMServeRAIDFlashCopyComplete	173
94.	iBMServeRAIDFlashCopyFail	
95.	iBMServeRAIDArrayRebuildDetected	174
96.	iBMServeRAIDArrayRebuildComplete	174
97.	iBMServeRAIDArrayRebuildFail	
98.	iBMServeRAIDArraysyncDetected	175
99.	iBMServeRAIDArraysyncComplete	176
	iBMServeRAIDArraysyncFail	
101.	iBMServeRAIDArrayFlashCopyDetected	177
102.	iBMServeRAIDArrayFlashCopyComplete	177
	iBMServeRAIDArrayFlashCopyFail	
104.	iBMServeRAIDLogicalDriveUnblocked	178
	iBMServeRAIDCompactionDetected	
106.	iBMServeRAIDCompactionComplete	179
	iBMServeRAIDCompactionFail	
108.	iBMServeRAIDExpansionDetected	181
109.	iBMServeRAIDExpansionComplete	181
	iBMServeRAIDExpansionFail	
111.	iBMServeRAIDLogicalDriveCriticalPeriodic	182
112.		
113.		
	iBMServeRAIDCopyBackFail	
115.	iBMServeRAIDInitDetected	184
116.	iBMServeRAIDInitComplete	185
117.		
118.	iBMServeRAIDLogicalDriveOK	186
119.	iBMServeRAIDLogicalDriveAdded	186
120.	iBMServeRAIDLogicalDriveRemoved	187
121	iBMServeRAIDDefunctDrive	197

	iBMServeRAIDPFADrive	
	iBMServeRAIDDefunctReplaced	
124.	iBMServeRAIDDefunctDriveFRU	189
125.	iBMServeRAIDPFADriveFRU	189
126.	iBMServeRAIDUnsupportedDrive	190
127.	iBMServeRAIDDriveAdded	191
	iBMServeRAIDDriveRemoved	
129.	iBMServeRAIDDriveClearDetected	192
130.	iBMServeRAIDDriveClearComplete	193
131.	iBMServeRAIDDriveClearFail	193
132.	iBMServeRAIDDriveSyncDetected	194
	iBMServeRAIDDriveSyncComplete	
134.	iBMServeRAIDDriveSyncFail	
135.	iBMServeRAIDDriveVerifyDetected	
136.	iBMServeRAIDDriveVerifyComplete	196
	iBMServeRAIDDriveVerifyFail	
138.	iBMServeRAIDEnclosureOK	198
	iBMServeRAIDEnclosureFail	
140.	iBMServeRAIDEnclosureFanOk	
141.	iBMServeRAIDFanFail	
	iBMServeRAIDFanInstalled	
143.	iBMServeRAIDFanRemoved	200
	iBMServeRAIDTempOk	
	iBMServeRAIDTempFail	
	iBMServeRAIDPowerSupplyOk	
	iBMServeRAIDPowerSupplyFail	
148.	iBMServeRAIDPowerSupplyInstalled	203
149.	iBMServeRAIDPowerSupplyRemoved	
150.	iBMServeRAIDTestEvent	204
	CIM event log	
152.	IBM Director Agent events	209

153.	IBM Director ServeRAID events in the event log	213
154.	ServeRAID Health event type text	21
155.	Abbreviations and acronyms used in IBM Director	22

Preface

This book provides information about IBM[®] Director 4.20 events. Depending on the event, this information can include:

- Event type
- Description
- Severity
- Whether it is an alert or resolution
- Extended attributes
- Whether it is new for IBM Director 4.20

This book also provides planning and implementation information for event management.

How this book is organized

Chapter 1, "Managing and monitoring systems with event action plans," on page 18 contains an overview of events and event action plans in IBM Director. It also contains information about planning, designing, and building event action plan implementations.

Chapter 2, "Active PCI Manager events," on page 49 contains information about the Active ™ PCI Manager events.

Chapter 3, "Platform Event Trap (PET) events from Alert Standard Format (ASF) systems," on page 52 contains information about the Alert Standard Format (ASF) events.

Chapter 4, "BladeCenter Assistant events," on page 58 contains information about the BladeCenter[™] Assistant events.

Chapter 5, "Capacity Manager events," on page 60 contains information about the Capacity Manager events.

Chapter 6, "Common Information Model (CIM) events," on page 62 contains information about the Common Information Model (CIM) events.

© Copyright IBM Corp. 2004

Chapter 7, "IBM Director events," on page 70 contains information about IBM Director events.

Chapter 8, "Mass Configuration events," on page 80 contains information about Mass Configuration events.

Chapter 9, "Management Processor Assistant (MPA) events," on page 81 contains information about the Management Processor Assistant events.

Chapter 10, "SNMP events," on page 113 contains information about IBM Director-specific SNMP events.

Chapter 11, "Software Rejuvenation events," on page 115 contains information about Software Rejuvenation events.

Chapter 12, "Storage (ServeRAID) events," on page 122 contains an overview of the events that are under the Storage node in the Event Filter Builder that are sent by the IBM ServeRAID[™] Agent.

Chapter 13, "System Availability events," on page 123 contains information about the system availability events.

Appendix A, "SNMP information," on page 124 contains information that is helpful for working with SNMP devices and upward integration modules (UIMs).

Appendix B, "CIM events," on page 205 contains information for working with the CIM events.

Appendix C, "IBM Director Agent events found in the event log," on page 209 contains information about the events found in the Microsoft® Windows® event log.

Appendix D, "Terminology summary and abbreviation list," on page 219, contains a summary of IBM Director terminology and a list of abbreviations used in IBM Director publications.

Appendix E, "Getting help and technical assistance," on page 225, contains information about accessing IBM Support Web sites for help and technical assistance.

Appendix F, "Notices," on page 227, contains product notices and trademarks.

The "Glossary" on page 230 provides definitions for terms used in IBM Director publications.

Notices that are used in this book

This book contains the following notice designed to highlight key information:

- Notes: These notices provide important tips guidance or advice.
- **Important**: These notices provide information or advice that might help you avoid inconvenient or difficult situations.
- **Attention**: These notices indicate possible damage to programs, devices, or data. An attention notice is placed just before the instruction or situation in which damage could occur.

IBM Director documentation

The following documents are available in Portable Document Format (PDF) from the IBM Director 4.20 Web site at http://www.ibm.com/pc/support/site.wss/document.do?Indocid=MIGR-55606:

- IBM Director 4.20 Installation and Configuration Guide Third Edition, July 2004 (dir4.20 docs install.pdf)
- IBM Director 4.20 Systems Management Guide Third Edition, July 2004 (dir4.20 docs sysmgt.pdf)
- IBM Director 4.20 Upward Integration Modules Installation Guide Second Edition, July 2004 (dir4.20_docs_uim.pdf)

Note: Check this Web site regularly for new or updated IBM Director documentation.

For planning purposes, the following IBM @server® and xSeries® documents might be of interest:

- IBM @server BladeCenter Type 8677 Planning and Installation Guide
- Remote Supervisor Adapter, User's Guide
- Remote Supervisor Adapter, Installation Guide
- Remote Supervisor Adapter II, User's Guide
- Remote Supervisor Adapter II, Installation Guide
- IBM Management Processor Command-Line Interface Version 2.0 User's Guide

You can obtain these documents from the IBM Support Web site at http://www.ibm.com/pc/support/.

In addition, the following IBM Redbooks[™] documents might be of interest:

- Creating a Report of the Tables in the IBM Director 4.1 Database (TIPS0185)
- IBM Director Security (REDP-0417-00)
- IBM @server BladeCenter Systems Management with IBM Director V4.1 and Remote Deployment Manager *V4.1* (REDP-3776-00)
- Implementing Systems Management Solutions using IBM Director (SG24-6188)
- Integrating IBM Director with Enterprise Management Solutions (SG24-5388)
- Managing IBM TotalStorage NAS with IBM Director (SG24-6830)
- Monitoring Redundant Uninterruptible Power Supplies Using IBM Director (REDP-3827-00)

You can download these documents from the IBM Redbooks Web site at http://www.ibm.com/redbooks/. You also might want to search this Web site for documents that focus on specific IBM hardware; such documents often contain systems-management material.

Note: Be sure to note the date of publication and to determine the level of IBM Director software to which the Redbooks publication refers.

IBM Director resources on the World Wide Web

The following Web pages provide resources for understanding, using, and troubleshooting IBM Director and systems-management tools.

IBM Director 4.21

IBM Director 4.21 http://www.ibm.com/pc/support/site.wss/ document.do?Indocid=MIGR-58219

IBM Director 4.20

http://www.ibm.com/pc/support/site.wss/document.do?Indocid=MIGR-55606

You can download the following IBM Director 4.20 code and information from this Web page:

- CD image
- Documentation
- IBM LM78 and system management bus (SMBus) device drivers for Linux®
- Readme files

Check this Web page regularly for updated readme files and documentation.

IBM Director Agent page

http://www.ibm.com/servers/eserver/xseries/systems_management/sys_migration/ibmdiragent.html

You can download the IBM Director Hardware and Software Compatibility document from this Web page. This document lists supported @server and xSeries systems, as well as all supported operating systems. It is updated every 6 to 8 weeks.

IBM @server Information Center

http://www.ibm.com/servers/library/infocenter

This Web page provides information about the IBM Virtualization Engine[™] and IBM Director Multiplatform.

IBM ServerProven page

http://www.ibm.com/pc/us/compat/index.html

The ServerProven® Web page provides information about xSeries, BladeCenter, and IntelliStation® hardware compatibility with IBM Director.

IBM Support page

http://www.ibm.com/pc/support/

This is the IBM Support Web site for IBM hardware and systems-management software. For systems-management software support, click **Systems management**.

IBM Systems Management Software: Download/Electronic Support page

http://www.ibm.com/pc/us/eserver/xseries/systems_management/dwnl.html

Use this Web page to download IBM systems-management software, including IBM Director. Check this Web page regularly for new IBM Director releases and updates.

IBM xSeries Systems Management page

http://www.ibm.com/pc/ww/eserver/xseries/systems_management/index.html

This Web page presents an overview of IBM systems management and IBM Director. It also contains links to Web pages for IBM Director extensions including Remote Deployment Manager, Scalable Systems Manager, Server Plus Pack, and Software Distribution (Premium Edition).

Chapter 1. Managing and monitoring systems with event action plans

This chapter provides information about events and event action plans, how to plan, design, and build event action plan implementations, and how to work with existing event action plans.

You can use event action plans to specify actions that occur as a result of events that are generated by a managed object. (For more information about managed objects, see the *IBM Director 4.20 Systems Management Guide*) An event action plan is composed of two types of components:

- One or more event filters, which specify event types and any related parameters
- One or more event actions, which occur in response to filtered events

You can apply an event action plan to an individual managed object, several managed objects, or a group of managed objects.

By creating event action plans and applying them to specific managed objects, you can be notified by e-mail or pager, for example, when a specified threshold is reached or a specified event occurs. Or you can configure an event action plan to start a program on a managed object and change a managed-object variable when a specific event occurs. You can use process-monitor events and resource-monitor events to build an event action plan. For more information, see the *IBM Director 4.20 Systems Management Guide*.

Successful implementation of event action plans requires planning and consideration of how you will implement them. In particular, developing and following strict naming conventions is important, so that you can easily identify what a specific plan does. For more tips for creating event action plans, see "Planning and designing event action plan implementations" on page 21.

Note: When you first start IBM Director, the Event Action Plan wizard starts. You can use this wizard to create an event action plan also. See the *IBM Director 4.20 Installation and Configuration Guide* for more information.

© Copyright IBM Corp. 2004

How events work in the IBM Director environment

An event is an occurrence of a predefined condition relating to a specific managed object. There are two types of events: alert and resolution. An *alert* is the occurrence of a problem relating to a managed object. A *resolution* is the occurrence of a correction or solution to a problem.

Note: In the IBM Director product, there are tasks and features that use the word *alert* in place of the word *event*. Also, some tasks use the word *notification* instead of event.

Sources that can generate events include, but are not limited to, the following programs and protocols:

- **IBM Director Agent**
- Microsoft Windows event log
- Windows Management Instrumentation (WMI)
- SNMP through out-of-band communication
- Alert standard format (ASF) Platform Event Traps (PET) through out-of-band communication
- Intelligent Platform Management Interface (IPMI) Platform Event Traps (PET) through out-of-band communication
- IBM service processors through out-of-band communication

You can use these events when working with managed objects. To monitor one or more events, you must create an event filter that contains an event type from one of these sources, use the event filter as part of an event action plan, and then apply the event action plan to a managed object. Events from the Windows event log are displayed in the Windows event log tree in the Event Type Filter Builder. Events from WMI are displayed in the Common Information Model (CIM) tree.

Monitoring operating-system specific events in the IBM Director environment

If you want to monitor certain Windows- or i5/OS[™]-specific events in the IBM Director environment, you must create an event action plan in order for IBM Director to process the events. Managed objects running Windows or i5/OS can generate the following events:

Windows-specific event types i5/OS-specific event types		
 Windows event log (Optional) A subset of the following CIM events: Windows event log Windows services Windows registry (Optional) DMI 	Msgq	

Even though these events are generated by their respective operating systems (or an optional layer that is installed on the operating system), IBM Director does not process these events unless you create an event action plan to do so. When you install IBM Director, it has one predefined active event action plan: Log All Events. However, this event action plan does *not* log these Windows- or i5/OS-specific events. You must create an event action plan with a simple event filter that contains the event types for one or more of these events. Then, you must apply this event action plan to the managed object running Windows or i5/OS.

When IBM Director Agent starts on a managed object running Windows, the twgescli.exe program starts, too. This program listens for IBM Director Server to send a message to IBM Director Agent that an event action plan has been applied to that managed object. If the event action plan includes a simple event filter that contains the event types for any of the Windows-specific events, IBM Director appropriates these events for its own use. This is called event subscription. The twgescli.exe program subscribes to the event types that are specified in the event action plan and translates the Windows-specific events into an IBM Director event type. Then, the program forwards the events to the management server from which the event action plan was applied.

When IBM Director Agent starts on a managed object running i5/OS, the process is the same with comparable code to twgescli.exe that is included in the IBM Director Agent for i5/OS.

Processing an event in the IBM Director environment

It is useful to understand how IBM Director processes a typical event. A basic understanding of this procedure will help you build and troubleshoot event action plans more efficiently.

IBM Director completes the following steps to determine which event actions to execute:

- 1. The managed object generates an event and forwards the event to all the management servers that have discovered the managed object (except for some events, such as those that are generated through meeting or exceeding a resource-monitor threshold, which are sent only to the management server where the thresholds are configured and applied).
- 2. IBM Director Server processes the event and determines which managed object generated the event and which group or groups the managed object belongs to.
- 3. IBM Director Server determines whether any event action plans are applied to the managed object or to any of the groups of which the managed object is a member.
- 4. If an event action plan has been applied, IBM Director Server determines whether any event filters match the event that was generated.
- 5. The management server performs any event actions for each matching event filter.

Planning and designing event action plan implementations

To plan and design an event action plan, you must determine what the goal of the event action plan is. Consider which managed objects you intend to target with the event action plan. You can target all managed objects, a subgroup of managed objects, or a specific managed object.

You can structure event filters and event actions in different ways. This section presents some of the possible structures that you can use. Remember that many event action plans might include each of the elements of each of the structures that are presented.

When designing your event action plan structure, consider all the managed objects in groups. Start by designing an event action plan that contains events that apply to the largest number of objects. Then, create event action plans that cover the next largest group of managed objects, and continue to group them until you reach the individual managed-object level. When doing this, remember that each managed object can be a member of multiple groups.

When planning an event action plan structure, consider the following issues:

• What do you want to monitor on most or all of the managed objects of the same type as a whole? This answer determines the grouping and event filters for your event action plans.

- How will you group your managed objects as smaller groups, according to the additional events you want to monitor? The smaller groups are usually based on the following criteria:
 - Managed-object manufacturer, for vendor-specific events
 - Function of the managed object, for services and resources specific to that function
- What type of managed objects are you monitoring?
- What is the function of the managed object?
- What are the key monitors for the managed object?
- Are there other managed objects for which you want to use the same monitors?

Grouping managed objects

Event action plans are best implemented by grouping all of your managed objects into both larger and smaller groups. The following criteria for these groupings are examples:

Type of managed object (servers, desktop computers, workstations, mobile computers, and network equipment)

Each type of managed object has its own event action plans.

By manufacturer

Each managed-object manufacturer has its own event action plans. Many organizations have managed objects from multiple manufacturers. In this case, if manufacturer-specific event monitors are required, you might want to have manufacturer-specific event action plans for each type of managed object.

By function

Each function of the managed object has its own event action plans. Each group of managed objects performing specific roles has different events for which to monitor. For example, on all of your print servers, you might want to monitor the print spoolers and printers.

By resources

Event action plans are based on specific resources. Typically, these event action plans monitor a specific resource outside of those in the managed object type event action plan. These resource event action plans might apply to managed objects with more than one system function but not to all managed objects of the same type.

By management technology

If you have many devices that send SNMP traps, you can design event action plans to act on those events.

Structuring event action plans

Determine the overall structure of your event action plans before you create them. A little planning in advance can prevent wasted time and duplication of effort. Consider the following examples of event action plan structures:

A structure based on the areas of responsibility of each administrator

Servers are maintained and managed by one group of personnel, and desktop computers and mobile computers are maintained by another group of personnel.

A structure based on administrator expertise

Some organizations have personnel that are specialized in the types of technology with which they work. These individuals might be responsible for complete managed objects or only certain software running on these managed objects.

A structure based on managed-object function

Servers performing different functions must be managed differently.

A structure based on the type of event

Some structures based on the type of event are monitoring a specific process, monitoring for hardware events, and monitoring nearly anything else.

A structure based on work-day shifts

Because you can set up the event filters to be active only during certain parts of certain days, you can structure your event action plans and event filters according to the shift that will be affected by the events that are occurring.

Structuring event filters

You can use an event filter to capture a single event or multiple events. The following list includes some of the criteria that you can use to determine whether to include an event with other events:

 All managed objects that are targeted for the filter are able to generate all events that are included in the filter. If the managed object does not generate the event for which the filter is defined, the filter will not be effective on that managed object.

- The event actions that will be used to respond to the event are the same for all targeted objects.
- The other event filter options besides the event type are common for all targeted objects. These settings include the times the event filter is active, the severity of the event, and other attributes.

Event action plans can include event filters with event types that are not generated by all managed objects. In such instances, you can apply the event action plan to those managed objects, but it will have no effect. For example, if an event filter is based on a ServeRAID event and that event action plan is applied to managed objects that do not have a ServeRAID adapter installed, the event filter has no events to filter, and therefore, no actions are performed. If you understand this concept, you can create more complex event action plans, and you can reduce the number of event action plans you have to build and maintain.

All currently available event types are displayed in the tree on the Event Type page in the "Event Filter Builder" window. The currently installed tasks and extensions publish their events in the Event Type tree when IBM Director Server or IBM Director Agent starts.

Note: Whether the events are published when IBM Director Server or IBM Director Agent starts depends on the tasks or extensions and how they are implemented.

If you add an extension to your IBM Director installation, the extension might publish its events either when it is added to the installation or when the extension sends its first event. If the extension publishes when it sends its first event, only that event is published.

Building an event action plan

Building an event action plan consists of the following steps:

- 1. Using the Event Action Plan Builder, create a new event action plan.
- 2. Using the Event Action Plan Builder, create event filters, and then drag the filters onto the event action plan.
- 3. Using the Event Action Plan Builder, customize event actions, and then drag the actions onto the applicable event filter.
- 4. Activate the event action plan by applying it to a single managed object, more than one managed object, or a group.

When you install IBM Director, a single event action plan is already defined, in addition to any that you created using the Event Action Plan wizard. The Log All Events event action plan has the following characteristics:

- It uses the event filter named All Events, a simple event filter that processes all events from all managed objects.
- It performs the action Add to the Event Log, a standard event action that adds an entry to the IBM Director Server event log.

Successful implementation of event action plans requires planning and consideration of how they will be used. Developing and following strict naming standards is very important. For more information, see "Planning and designing event action plan implementations" on page 21.

Creating a new event action plan

Complete the following steps to create a new event action plan:

1. In IBM Director Console, click Tasks > Event Action Plan Builder. The "Event Action Plan Builder" window opens.

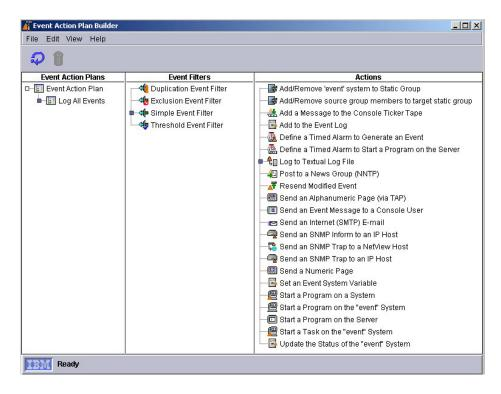


Figure 1. "Event Action Plan Builder" window

The "Event Action Plan Builder" window contains three panes:

Event Action Plans pane

Lists event action plans. One default event action plan, Log All Events, is included with IBM Director. For more information about Log All Events, see "Monitoring operating-system specific events in the IBM Director environment" on page 19. Also, if you used the Event Action Plan wizard to create an event action plan, that plan is listed.

Event Filters pane

Lists event filter types, with customized filters that are displayed under the applicable filter types.

Expanding the **Simple Event Filter** tree displays, in addition to any customized simple event filters that were created, the preconfigured event type filters. For more information, see "Creating event filters."

Actions pane

Lists event action types, with customized actions that are displayed under the event action types. For more information, see "Customizing event actions" on page 34.

- 2. In the Event Action Plans pane, right-click **Event Action Plan**; then, click **New**. The "Create Event Action Plan" window opens.
- 3. Type a name for the plan and click **OK** to save it. The event action plan is displayed in the Event Action Plans pane. Continue to "Creating event filters."

Creating event filters

An event filter processes only the events that are specified by the filter and ignores all other events. For information about structuring event filters, see "Structuring event filters" on page 23. In the "Event Action Plan Builder" window, the Event Filters pane displays the event filters that are listed in Table 1 on page 28.

Table 1. Event filters

Event filter	Description
Simple Event	Simple event filters are general-purpose filters; most event filters are this type. When you expand this tree, any customized simple event filters that you have created are displayed. Also, the following predefined, read-only event filters are displayed: • All Events • Critical Events • Environmental Sensor Events • Fatal Events • Hardware Predictive Failure Events • Harmless Events • Minor Events • Security Events • Storage Events • Unknown Events • Warning Events
	Some of these predefined filters use the severity of events to determine which events they will allow to pass through; other filters target a specific type of event. For example, the Critical Events filter processes only those events that have a Critical severity. The All Events filter processes any events that occur on any managed object, except for Windows-specific and i5/OS-specific events. For more information about these events, see "Monitoring operating-system specific events in the IBM Director environment" on page 19. Using one of these preconfigured event filters ensures that the correct event type or event severity is preselected.
	If you want to see what events are included in a predefined event filter, double-click that predefined event filter in the Event Filters pane. The "Simple Event Filter Builder" window opens, and the Event Filter Builder notebook is displayed. Select the applicable notebook page to view the selected event filters. For example, click the Severity tab to view the selections for the Critical Event filter. You cannot change predefined event filters; they are read-only. However, you can make changes and click File Save As to save the modified event filter with another name.

Table 1. Event filters (continued)

Event filter	Description	
Duplication Event	Duplication event filters ignore duplicate events, in addition to the options that are available in the simple event filters.	
	To use this filter, you must specify the number of times (Count) that the same event is ignored during a specified time range (Interval). Then, this filter processes the first event that meets the criteria that are defined for this filter. Only the first event triggers the event actions that are associated with this event filter. For the associated event actions to be triggered again, one of the following conditions must be met:	
	The value that is specified in the Count field must be exceeded. The value that is specified in the Count field must be exceeded.	
	The time range that is specified in the Interval field must elapse.	
	 The value that is specified in the Count field must be exceeded by 1 (Count+1) within the time range that is specified in the Interval field. 	
	For example, you can define a duplication event filter to filter on the occurrence of an offline event and define a corresponding event action to forward the event to IBM Director Server. Depending on the criteria that you define, only the first event announcing that the system is offline is processed, and all other instances in which an event meets the filtering criteria are discarded until the Count value is exceeded during the specified interval.	
Exclusion Event	Exclusion event filters exclude certain event types, in addition to the simple event filter options. Using this filter, you define the criteria of the events to exclude.	
Threshold Event	A threshold event filter processes an event after it occurs a specified number of times within a specified interval, in addition to the simple event filter options.	
	An event that meets the criteria that are defined in this filter triggers associated actions only after an event meets the criteria for the number of times that are specified in the Count field or only after the number of times specified in the Count field within the time range specified in the Interval field.	
	For example, you can define a threshold event filter to monitor frequently occurring heartbeat events and forward the event to IBM Director Server only when the heartbeat event is received for the 100th time during a specified amount of time.	

Complete the following steps to create the event filters:

1. In the Event Filters pane, double-click an event filter type. The applicable "Event Filter Builder" window opens and the Event Filter Builder notebook is displayed.

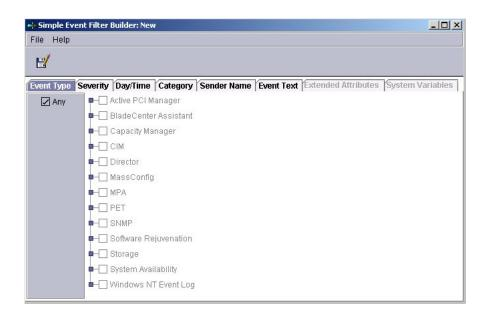


Figure 2. "Simple Event Filter Builder" window: Event Type page

Note: Alternatively, you can create an event filter for an event that has already occurred. In the IBM Director Tasks pane, double-click the **Event Log** task. In the Events pane, right-click an event; then, click **Create** and select one of the four event filter types.

Complete the applicable fields for the event filter that you want to create.

Note: By default, the **Any** check box is selected for all filtering categories, indicating that no filtering criteria apply. For more information about the Any check box, see Table 2 on page 31.

Depending on the event filter type that you selected, the "Event Filter Builder" window contains some or all of the pages that are listed in Table 2 on page 31.

Table 2. Event Filter Builder notebook pages

Page	Description
Event Type	Use the Event Type page to specify the source or sources of the events that are to be processed. This tree is created dynamically; entries are added by tasks and as new alerts are received. Entries in the tree can be expanded to display suboption events.
	Most event filters are created using only this page. It specifies the source or sources of the events that are to be processed by this filter.
	By default, the Any check box is selected, meaning that none of the events that are listed are filtered, except for Windows-specific and i5/OS-specific events. For more information about these events, see "Monitoring operating-system specific events in the IBM Director environment" on page 19. If you want to specify certain events on which to filter, clear the Any check box. You can highlight more than one event by pressing the Ctrl or Shift key.
	Notes:
	1. When you select a root option in the Event Type tree, all suboption events are selected as well. For example, when you select MPA in the "Simple Event Filter Builder" window, all Component, Deployment, Environmental, and Platform suboption events are selected also.
	If additional event types are published after you create the event filter, the newly available event types are included in your event filter only if the new event types are sub-option events of an event type that you selected. However, if you want to include a newly published event type that is not a sub-option event, you must update the event filter by selecting the new event type. For more information about event publishing, see "Structuring event filters" on page 23.
	2. The event types for BladeCenter events are displayed under MPA , except for BladeCenter Deployment wizard-specific events, which are displayed under BladeCenter Assistant .

Table 2. Event Filter Builder notebook pages (continued)

Page	Description
Severity	Use the Severity page to indicate the urgency of the events that are filtered. If an event is received whose severity level is not included in the event filter, the filter will not process that event. By default, the Any check box is selected, indicating that all event severities are processed by the filter.
	When you select more than one severity, they are joined together using logical OR. The source of the event determines what severity the event is. Generally, the severity levels have the following meanings:
	Fatal The event caused a failure and must be resolved before the program or component is restarted.
	Critical The event might cause a failure and must be resolved immediately.
	Minor The event is not likely to cause immediate program failure but should be resolved.
	Warning The event is not necessarily problematic but might warrant investigation.
	Harmless The event is for information only. Most events of this severity do not indicate potential problems. However, offline events are categorized as harmless, and these events <i>can</i> indicate potential problems.
	Unknown The application that generated the event did not assign a severity level.

Table 2. Event Filter Builder notebook pages (continued)

Page	Description
Day/Time	Use the Day/Time page to set the filter to accept and ignore events on certain days and at certain times of the day. By default, the Any check box is selected, indicating that events that occur at any time are processed by the event filter.
	The time zone that applies to the specified time is the time zone in which the management server is located. If your management console is not in the same time zone as the management server, the difference in time zones is displayed above the Selections pane as an aid to determining the correct time.
	By default, all events are passed through all filters. This includes events that were queued by IBM Director Agent because the link between the managed object and the management server was unavailable. However, you can prevent these queued events from being processed by a filter by selecting the Block queued events check box. This option can be useful if the timing of the event is important or if you want to avoid filtering on multiple queued events that are sent all at once when IBM Director Server becomes accessible. However, you can block queued events only if you filter events at a specified time. To block queued events, you must clear the Any check box.
Category	Use the Category page to specify an event filter according to the status of an event (alert or resolution of a problem). However, not all events have resolutions.
Sender Name	Use the Sender Name page to specify the managed object to which the event filter will apply. Events that are generated by all other managed objects will be ignored. By default, the Any check box is selected, indicating that events from all managed objects (including IBM Director Server) are processed by the event filter.
	Initially, only IBM Director Server is shown in the list. As other managed objects generate events, such as when a threshold is exceeded, this list is added to dynamically. If you anticipate that other managed objects will generate events, you also can type managed-object names into the field and click Add to add them.
Extended Attributes	Use the Extended Attributes page to specify additional event-filter criteria using additional keywords and keyword values that you can associate with some categories of events, such as SNMP. This page is available only when you clear the Any check box on the Event Type page and select certain entries from that page.
	If the Extended Attributes page is available for a specific event type but no keywords are listed, IBM Director Server is not aware of any keywords that can be used for filtering.
	To view the extended attributes of specific event types, expand the Event Log task in the IBM Director Console Tasks pane and select an event of that type from the list. The extended attributes of the event, if any, are displayed at the bottom of the Event Details pane, below the Sender Name category.

Table 2. Event Filter Builder notebook pages (continued)

Page	Description	
System Variables	Use the System Variables page to further qualify the filtering criteria by specifying a system variable. This page is available only if there are one or more system variables. A system variable consists of a user-defined pairing of a keyword and value that are known only to the local management server. See "Viewing and changing system variables" on page 45 for more information. Note: These user-defined system variables are not associated with the system variables of the Windows operating system.	
Event Text	Use the Event Text page to specify event message text to associate with the event.	

- 3. Click File → Save As. The "Save Event Filter" window opens.
- 4. Type a name for the filter. When you are naming an event filter, the name should indicate the type of events for which the filter is targeted and any special options that you have configured for the filter, including the time the filter is active and event severity. For example, an event filter for unrecoverable storage events that occur on a weekend should be named to reflect that.
- 5. Click **OK** to save the filter. The new filter is displayed in the Event Filters pane under the applicable filter type.
- 6. (Optional) Create additional event filters for use in a single event action plan. Repeat step 1 on page 30 through step 5.
- 7. In the Event Filters pane, drag the event filter onto the event action plan (in the Event Action Plans pane) that you created in "Creating a new event action plan" on page 25. The event filter is displayed under the event action plan.
- 8. If you have created additional event filters that you want to use in this event action plan, repeat step 7.
- 9. When the event filter is completed, go to "Customizing event actions."

Customizing event actions

You must customize an event action to specify which action or actions that you want IBM Director to take as a result of the occurrence of an event. The Actions pane displays the predefined event action types that are listed in Table 3 on page 35. With the exception of **Add to Event Log**, each event action type must be customized.

Table 3. Event action types

Event action type	Description
Add/Remove "event" system to Static Group	Adds a managed object to or removes a managed object from a specified static group when the managed object logs a specific event.
Add/Remove source group members to target static group	Adds all specified managed objects in a source group to a target group or removes all specified managed objects from the target group.
Add a Message to the Console Ticker Tape	Displays a message in red type that scrolls from right to left at the bottom of IBM Director Console.
Add to the Event Log	Adds a description of the event to the IBM Director event log.
Define a Timed Alarm to Generate an Event	Generates an event only if IBM Director does not receive an associated event within the specified interval.
Define a Timed Alarm to Start a Program on the Server	Starts a program on the management server if IBM Director does not receive an associated event within the specified interval.
Log to Textual Log File	Generates a text log file for the event that triggers this action.
Post a News Group (NNTP)	Sends a message to a newsgroup using the Network News Transfer Protocol (NNTP).
Resend Modified Event	Creates or changes an event action that modifies and resends an original event.
Send an Alphanumeric Page (via TAP)	(Windows only) Sends a message to a pager using the Telocator Alphanumeric Protocol (TAP).
Send an Event Message to a Console User	Displays a pop-up message on the management console of one or more specified users.
Send an Internet (SMTP) E-mail	Sends a Simple Mail Transfer Protocol (SMTP) e-mail message.
Send an SNMP Inform to an IP host	Sends an SNMP inform request to a specified IP host.
Send an SNMP Trap to a NetView Host	Generates an SNMP trap and sends it to a specified NetView [®] host using a TCP/IP connection to the host. If delivery of the SNMP trap fails, a message is posted in the history log of the managed object.
Send an SNMP Trap to an IP Host	Generates an SNMPv1 or SNMPv2c trap and sends it to a specified IP address or host name.

Table 3. Event action types (continued)

Event action type	Description	
Send a Numeric Page	(Windows only) Sends a numeric-only message to the specified pager.	
Set an Event System Variable	Sets the managed system variable to a new value or resets the value of an existing system variable.	
Start a Program on a System	Starts a program on any managed objects on which IBM Director Agent is installed.	
Start a Program on the "event" System	Starts a program on the managed object that generated the event.	
Start a Program on the Server	In response to an event, starts a program on the management server that received the event.	
Start a Task on the "event" System	In response to an event, starts a noninteractive task on the managed object that generated the event.	
Update the Status of the "event" System	When the selected resource status generates an event, causes a status indicator beside the icon of the managed object that is associated with the resource to be set or cleared according to your specification.	

Complete the following steps to customize an event action:

1. In the Actions pane, double-click an event action type. The "Customize Action" window opens. The example that is shown in Figure 3 on page 37 uses the Add a Message to the Console Ticker Tape event action type.

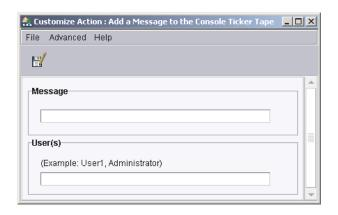


Figure 3. "Customize Action" window: Customizing an action for a ticker-tape alert

2. Complete the fields for the action type. For some event action types, you can include event-specific information as part of the text message. Including event information is referred to as event data substitution. You can use event data substitution variables to customize event actions. Table 4 describes the available event data substitution variables.

Table 4. Event data substitution variables

Variable	Description			
&date	Provides the date the event occurred.			
&time	Provides the time the event occurred.			
&text	Provides the event details, if they are supplied by the event.			
&type	Provides the event-type criteria that are used to trigger the event. For example, the event that is generated when a managed object goes offline is of type Director. Topology. Offline. This corresponds to the entry on the Event Type page.			
&severity	Provides the severity level of the event.			
&system	Provides the name of the managed object for which the event was generated. The system name is either the name of IBM Director Agent or, in the case of an SNMP device, the TCP/IP address.			

Table 4. Event data substitution variables (continued)

Variable	Description
&sender	Provides the name of the managed object from which the event was sent. This variable returns null if the name is unavailable.
&group	Provides the group to which the target object belongs and is being monitored. This variable returns null if the group is unavailable.
&category	Provides the category of the event, either Alert or Resolution. For example, if the managed object goes offline, the category is Alert. If the managed object goes online, the category is Resolution.
&pgmtype	Provides a dotted representation of the event type using internal type strings.
×tamp	Provides the coordinated time of the event.
&rawsev	Provides the nonlocalized string of event severity (Fatal, Critical, Minor, Warning, Harmless, Unknown).
&rawcat	Provides the nonlocalized string of event category (Alert, Resolution).
&corr	Provides the correlator string of the event. Related events, such as those from the same monitor-threshold activation, will match this.
&snduid	Provides the unique ID of the event sender.
&sysuid	Provides the unique ID of the managed object that is associated with the event.
∝:filename#propname	Provides the value of the property string <i>propname</i> from property file <i>filename</i> (relative to IBM\Director\classes).
&sysvar:varname	Provides the event system variable <i>varname</i> . This variable returns null if a value is unavailable.
&slotid:slot-id	Provides the value of the event detail slot with the nonlocalized ID slot-id.
&md5hash	Provides the MD5 (message digest 5) hash code, or cyclic redundancy check (CRC), of the event data (good event-specific unique ID).
&hashtxt	Provides a full replacement for the field with an MD5 hash code (32-character hex code) of the event text.

Table 4. Event data substitution variables (continued)

Variable	Description
&hashtxt16	Provides a full replacement for the field with a short MD5 hash code (16-character hex code) of the event text.
&otherstring	Provides the value of the detail slot that has a localized label that matches otherstring. A detail slot is a record in an event detail. For example, an event has one event detail that has an ID of key1 and a value of value1. You can use the substitution variable &slotid:key1 to obtain the value value1. You also can use &key1 to obtain the value value1. In the description above, otherstring is a placeholder for the user-defined event detail ID. However, if the passed ID is not found, "Not applicable" is returned.

- 3. Click File > Save As. The "Save Event Action" window opens.
- 4. Type a name for the event action. An event action name should be as descriptive as possible to reflect the action that will take place. The Event Action Plan Builder sorts all event actions alphabetically. For example, if the event action involves sending a message to a pager, begin the event action name with Pager; if the event action involves sending a message to a phone, begin the event action name with Phone. Using such a naming convention ensures that entries are grouped conveniently in the "Event Action Plan Builder" window.
- 5. Click **OK** to save the event action. The new action is displayed in the Actions pane under the applicable action type.
- 6. (Optional) Test the event action to verify that it works as you intended. For example, you can create a message using the Add a Message to the Console Ticker Tape action type and specify * in the User field to indicate all users. When you test this event action, the ticker tape displays the message in IBM Director Console.

Complete the following steps to test an event action:

- a. Locate the event action under the corresponding event action type in the Actions pane of the "Event Action Plan Builder" window.
- b. Right-click the event action, and then click **Test**. The event action occurs.

Note: You can verify the test result by following the steps described in "Enabling and viewing an event action history" on page 46.

- 7. (Optional) Customize additional event actions for use in a single event action plan. Repeat step 1 on page 36 through step 6 on page 39.
- 8. From the Actions pane, drag the event action onto the applicable event filter in the Event Action Plans pane. The event action is displayed under the event filter. See the Event Action Plan pane in Figure 4 for an example of an event action plan with an event filter and event action assigned to it.

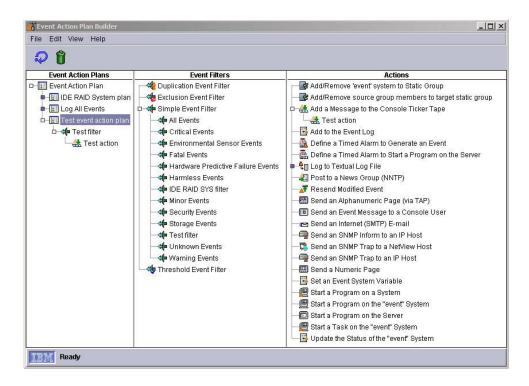


Figure 4. "Event Action Plan Builder" window: Event action plan with an event filter and event action assigned to it

- 9. If you have created additional event actions that you want to use in this event action plan, repeat step 8.
- 10. Click **File → Close** to close the Event Action Plan Builder.
- 11. To activate the event action plan, go to "Activating the event action plan" on page 44.

For examples of customizing event action types to create event actions, see the following sections:

- Creating an e-mail notification event action (see page 41)
- Creating a pop-up message notification event action (see page 42)

Example: Creating an e-mail notification event action

In this example, an event action is customized to send an e-mail notification. Typically, this is the first type of event action that IBM Director administrators set up. This event action is flexible; you can use it to generate standard e-mail messages and to send messages to most pagers and mobile phones.

Complete the following steps to create an event action for e-mail notification:

- 1. In the Actions pane, right-click **Send an Internet (SMTP) E-mail** and click **Customize**.
- 2. Complete the fields. See Figure 5 on page 42 for example values.

Note: When the Body text is generated by the event action, the Body text contains not only the text that you specify, but all the event-generated text. Many pager and phone services that support Simple Mail Transfer Protocol (SMTP) messages limit the number of characters that can be sent in a message. The resulting message might be split into multiple messages or truncated. For this reason, keep the text of the message brief.

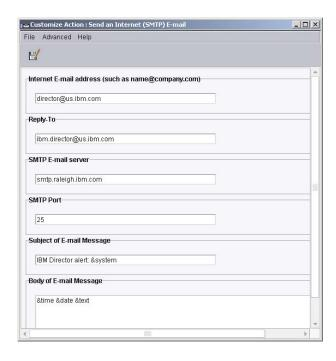


Figure 5. "Customize Action" window displaying example values

- Click **File Save As** to save the event action. The "Save Event Action" window opens.
- 4. Type a name for the event action. In this example, the name E-mail: director@us.ibm.com generic is used. If you are sending the message to a pager, start the event action name with Pager; if you are sending the message to a phone, start the event action name with Phone. Using such a naming convention ensures that entries are grouped conveniently in the "Event Action Plan Builder" window.
- 5. Click **OK**. The new event action is displayed in the Actions pane as a subentry under the **Send an Internet** (SMTP) E-mail event action type.

Example: Creating a pop-up message notification event action

In this example, an event action type is customized to use the NET SEND command to display a pop-up message to a specific system on the network.

IBM Director has a standard event action that displays a message on the screen of any managed object currently running the management console. However, because you cannot always be sure that the person who needs to receive the message will be using a managed object running IBM Director Console, you can use the NET SEND command to send a pop-up message.

Complete the following steps to configure a NET SEND command to send a pop-up message to a managed object named C3PO.

Note: This procedure requires that the Microsoft Windows Messenger service be running.

- 1. Determine the IP address or host name of the Windows system on which you want the pop-up message to be displayed. In this case, the host name is C3PO.
- 2. In the "Event Action Plan Builder" window, right-click Start a Program on the Server in the Actions pane and click **Customize**. The "Customize Action" window opens.
- 3. Type the following command in the **Program Specification** field: cmd /c net send C3PO "IBM Director: &system generated a &severity &category" where
 - cmd /c indicates to the Windows operating system on the management server to close the window automatically when the command is completed.
 - C3P0 is the Windows system on which you want the message to be displayed.
 - &system is an event data substitution variable that in the message is substituted with the name of the managed object that generated the event. See Table 4 on page 37 for more information.
 - &severity is an event data substitution variable that in the message is substituted with the event severity.
 - &category is an event data substitution variable that in the message is substituted with the event category (either Alert or Resolution).

Leave the working directory blank, because cmd.exe is in the Windows path.

- 4. Click File > Save As to save the action. The "Save Event Action" window opens.
- 5. Type the name of the action. In this example, the name Net send popup to C3PO is used. The new event action is displayed in the Actions pane as a subentry under the Start a Program on the Server event action type.

Activating the event action plan

Complete the following steps to associate the event filter and event actions to the event action plan and then activate it:

- 1. In the IBM Director Console Tasks pane, expand the **Event Action Plan** task. The event action plan that you created is displayed in the Event Action Plan tree.
- 2. Drag the event action plan from the Tasks pane onto the applicable managed object or objects or managed group. A confirmation message is displayed indicating that you have successfully applied the event action plan to the target object or group.

Working with existing event action plans

This section provides the following information about how to work with existing event action plans:

- Modifying an event action plan
- Viewing and changing system variables
- Enabling and viewing an event action history
- Viewing associations
- Restricting an event action plan
- Exporting and importing event action plans

Modifying an event action plan

You can modify an existing event action plan, even one that is already applied to managed objects or groups, using the Event Action Plan Builder.

If you modify an event filter or an event action that is used in an existing event action plan, the changes are applied automatically to any event action plans that use those filters or actions. If you add or delete a filter or an action that is used in an existing event action plan, the following warning is displayed.



Figure 6. Prompt when modifying an existing event action plan

If you click **Yes**, the addition or deletion will affect all managed objects and groups that use that event action plan.

Viewing and changing system variables

You can use system variables in an event action plan to help you test and track the status of network resources. For example, you can create an event action plan that has:

- An event filter for an SNMP event that indicates network congestion
- An event action of Set Event System Variable, where you have specified:
 - NetStatus in the Variable Name field
 - Congested in the New Value field
 - Normal in the Value to Reset to if Server is Restarted field
 - 10 in the Time until Automatic Value Reset field

Then, if 10 seconds elapses before IBM Director Server receives the event that triggers this event action or before the management server stops and restarts, the NetStatus system variable is reset to Normal. You can refer to system-variable names and values wherever event data substitution is allowed. See "System Variables" in Table 2 on page 31 for more information about system variables and how they can be used in event action plans.

To set a system variable, you must use the Set Event System Variable event action. However, in the Event Action Plan Builder, you can view existing system variables and their values by clicking View > System Variables. The "View System Variables" window opens. To change the value of an existing system variable, click the system variable. In the Value field, type the new value and click Update.

Enabling and viewing an event action history

By default, the event action history is disabled. To enable the event action history, in the Event Action Plan Builder Actions pane, right-click the customized event action and click **Enable**. Then, to view the event action history, right-click the event action again and click **Show**.

Viewing event action plan associations

You can view which event action plans are applied to which managed objects and groups. In IBM Director Console, click **Associations > Event Action Plans**. If a managed object or group has an event action plan assigned to it, you can expand the managed object or group and expand the Event Action Plan folder to view the specific event action plans that are applied to the managed object or group.

To view which managed objects have event action plans applied to them, click **All Systems and Devices** in the Groups pane. If a managed object has an event action plan applied to it, you can expand the managed object in the Group Contents pane and expand the **Event Action Plan** folder to view the plans that are applied to the managed object.

To view which groups have event action plans applied to them, click **All Groups** in the Groups pane. If a group has an event action plan applied to it, you can expand the group in the Group Category Contents pane and expand the **Event Action Plan** folder to view the plans that are applied to the group.

Restricting event action plans

You can restrict whether an event action plan applies both to events that are received by all managed objects in a group and to events that are received by one or more managed objects in the group, or just to the events that are received by all managed objects in the group. If an event action plan is restricted, all managed objects in a group to which the plan is applied must receive the event for the event action to occur. The default setting is Unrestricted.

Complete the following steps to restrict an event action plan:

1. In IBM Director Console, click Associations - Event Action Plans.

- 2. Expand the tree for the managed object or group that has the event action plan that you want to restrict applied to it.
- 3. Right-click the event action plan and click **Restricted**.

Exporting event action plans

With the Event Action Plan Builder, you can export and import event action plans to files. You can export event action plans from IBM Director Server to three types of files:

Archive

Copies the selected event action plan to a file that you can import to any management server.

Import and export event action plans in archive format for two reasons:

- To move event action plans from one management server to another
- To back up event action plans on a management server

HTML

Creates a detailed listing of the selected event action plans, including their filters and actions, in an HyperText Markup Language (HTML) format.

XML

Creates a detailed listing of the selected event action plans, including their filters and actions, in an XML format.

Complete the following steps to export an event action plan:

- 1. In IBM Director Console, click Tasks > Event Action Plan Builder. The "Event Action Plan Builder" window opens.
- 2. In the Event Action Plan pane, click the event action plan that you want to export.
- 3. Click File > Export, and select the type of file to which you want to export. Depending on which type of file you select, the applicable window opens (for example, if you select Archive, the "Select Archive File for Export" window opens).
- 4. Type a file name and, if necessary, change the location where you want to save the file. Click **OK** to export.

Importing event action plans

You can import event action plans from an archive export of an event action plan from another management server.

Complete the following steps to import an event action plan:

- 1. Transfer the archive file that you want to import to a drive on the management server.
- 2. In IBM Director Console, click Tasks > Event Action Plan Builder. The "Event Action Plan Builder" window opens.
- 3. Click File → Import → Archive. The "Select File for Import" window opens.
- 4. Select the archive file that you transferred in step 1.
- 5. Click **OK** to begin the import process. The "Import Action Plan" window opens, displaying the event action plan that is to be imported.
- 6. Click **Import** to complete the import process. If the event action plan was previously assigned to managed objects or groups, you can preserve those assignments during the import process.

Chapter 2. Active PCI Manager events

Active PCI Manager event types are displayed in the Event Filter Builder window if you have installed the IBM Director Server Plus Pack and have selected to install Active PCI Manager. Active PCI Manager events notify you of changes to PCI or PCI-X adapters. You can use Active PCI Manager events to monitor changes to these types of devices on supported systems. Examples of when these events can occur are:

- When the adapter-retention latch is raised or lowered (such as in the case of hot-plug add or eject operations or the surprise removal of an adapter)
- When the operating system requests an eject operation

For more information about which xSeries servers are supported with Active PCI Manager, see http://www.ibm.com/pc/us/compat/.

Note: When using these tables, consider the following information:

- The "Tree node" column identifies the tree node in which the event is displayed.
- The "Event type" column identifies the name of the event.
- The "Description" column provides a description of the event type.
- The "Severity" column identifies the severity of the event.
- The "Resolution or alert" column identifies whether the event is an alert or resolution.
- The "Generated by OS or by IBM Director" column identifies if the event is generated by IBM Director or by the
 operating system of the system being monitored.

© Copyright IBM Corp. 2004

Table 5. Active PCI Manager events

Tree node	Event type	Description	Severity	Resolution or alert	Generated by OS or by IBM Director
1	Slot events				
2	Adapter add complete	The operating system detects that a previously empty slot has a powered on adapter; occurs after a successful hot-add operation.	Harmless	Alert	os
2	Adapter ejected complete	User requests that the operating system eject an adapter, which causes the eject operation to unload the device driver from the adapter and powers off its slot in preparation for removing the adapter while the system is powered on.	Harmless	Alert	OS
2	Power fault	An adapter has a power fault.	Harmless	Alert	os
2	Surprise removal of an adapter	The adapter-retention latch on a slot was lifted manually without first ejecting the adapter in that slot through the operating system. This action is never recommended.	Harmless	Alert	os

Table 6. Events that are published only if they occur

Event type	Description	Severity	Resolution or alert	Generated by OS or by IBM Director
Locator Stop	The locator LED on the slot has been turned on or off by Slot Manager.	Harmless	Alert	IBM Director (Slot Manager subtask)
BusDataChanged	Slot Manager needs to update its data.	Harmless	Alert	IBM Director (Slot Manager subtask)

Table 6. Events that are published only if they occur (continued)

Event type	Description	Severity	Resolution or alert	Generated by OS or by IBM Director
BusSpeedMismatch	Hot add blocked; adding an adapter might cause a bus speed mismatch. The adapter is not capable of running at the current bus speed.	Harmless	Alert	IBM Director (Slot Manager subtask)
Too many adapters	Hot add blocked; adding an adapter limit has been reached for current bus speed.	Harmless	Alert	IBM Director (Slot Manager subtask)
Slot Unavailable	Hot add blocked; slot is not operational at current bus speed.	Harmless	Alert	IBM Director (Slot Manager subtask)

Chapter 3. Platform Event Trap (PET) events from Alert Standard Format (ASF) systems

Alert Standard Format (ASF) defines remote control and alerting interfaces in an environment without an operating system, on servers with ASF-capable network interface cards (NICs) such as the xSeries 206, xSeries 226, xSeries 235, xSeries 255, xSeries 306, xSeries 335, xSeries 345, Intellistation A10, and IntelliStation M20. Alert Standard Format events provide advanced warning of a possible system failure. System failure notifications are generated from the management server.

Not all ASF systems generate all ASF events shown in this chapter.

Note: When using these tables, consider the following information:

- The "Tree node" column provides the level of the event type in the event hierarchy.
- The "Event type" column identifies the name of the event qualifier that corresponds to the level in the Tree node column. The full name of an event is prepended with PET. and concatenated with the applicable event types.
 For example, the full name of the Sensor event type is referenced by PET.Environmental.Sensor.
- The "Description" column provides a description of the event type.
- The "Severity" column identifies the severity of the event.
- The "Resolution or alert" column identifies whether the event is an alert or a resolution.
- The "Generated by OS or by IBM Director" column identifies if the event is generated by IBM Director or by the operating system of the system being monitored.

Table 7. ASF events

Tree node	Event type	Description	Severity	Resolution or alert	Generated by OS or by IBM Director
1	Environmental				
2	Sensor				
3	Case Intrusion	Case intrusion event.	Critical	Alert	IBM Director

Table 7. ASF events (continued)

Tree node	Event type	Description	Severity	Resolution or alert	Generated by OS or by IBM Director
3	Fan	Fan event [Device X (ENTITYINSTANCE)]	Critical	Alert	IBM Director
	Fan	Device X (ENTITYINSTANCE) inserted.	Harmless	Resolution	IBM Director
3	Fan	Device X (ENTITYINSTANCE) removed.	Warning	Alert	IBM Director
3	Power Supply	Redundancy has been lost or redundancy has been degraded.	Critical	Alert	IBM Director
	Power Supply	Power supply has failed.	Critical	Alert	IBM Director
	Power Supply	Redundancy has been regained.	Harmless	Resolution	IBM Director
3	Temperature	Temperature event.	Critical	Alert	IBM Director
3	Voltage	Voltage event Device X (ENTITY INSTANCE)	Critical	Alert	IBM Director
2	Firmware				
3	BIOS				
4	Progress	System firmware progress	Harmless	Resolution	IBM Director
	Progress	System firmware error	Critical	Alert	IBM Director
	Progress	System boot initiated	Harmless	Resolution	IBM Director
	Progress	System firmware hang	Critical	Alert	IBM Director
2	Hardware				
3	Cable/Interconnect	Device is absent.	Warning	Alert	IBM Director
	Cable/Interconnect	Device is present.	Harmless	Resolution	IBM Director
3	Drivebay	Device X (ENTITY INSTANCE) removed.	Warning	Alert	IBM Director
	Drivebay	Transition to critical.	Warning	Alert	IBM Director
2	Drivebay	Device X (ENTITY INSTANCE) inserted.	Harmless	Resolution	IBM Director

Table 7. ASF events (continued)

Tree node	Event type	Description	Severity	Resolution or alert	Generated by OS or by IBM Director
2	Drivebay	Transition to OK.	Harmless	Resolution	IBM Director
3	Module/Board	Device is absent.	Warning	Alert	IBM Director
	Module/Board	Device is present.	Harmless	Resolution	IBM Director
3	Monitor ASIC/ IC	System management module is too critical.	Critical	Alert	IBM Director
3	Network	Network connection is offline.	Harmless	Resolution	IBM Director
4	Network	Network connection is degraded.	Harmless	Resolution	IBM Director
5	Network	Network connection is online.	Harmless	Resolution	IBM Director
3	Watchdog 1	Watchdog has expired.	Critical	Alert	IBM Director
3	Watchdog 2	Timer has expired.	Critical	Alert	IBM Director
2	System				
3	OS				
4	Boot	No bootable media or device.	Critical	Alert	IBM Director
4	Operation		1		
	Heartbeat	Heartbeat	Harmless	Resolution	IBM Director

The event qualifier information in the following table can be helpful when working with managed systems with ASF-capable NICs. These NICs send certain events, and enables you to monitor environmental sensors without having a Remote Supervisor Adapter or other event generating hardware. After you enable the configuration in the management console, use IBM Director Server to monitor these events.

Table 8. ASF events technical information

Tree node	Event type	Event qualifier	Extended attributes
1	Environmental		See the list of internal string information
2	Sensor		following this table.
3	Case Intrusion	ASF.Environmental.Sensor.Case Intrusion	
3	Fan	ASF.Environmental.Sensor.Fan	
3	Power Supply	ASF.Environmental.Sensor.Power Supply	
3	Temperature	ASF.Environmental.Sensor.Temperature	
3	Voltage	ASF.Environmental.Sensor.Voltage	
2	Firmware		
3	BIOS		
4	Progress	ASF.Firmware.BIOS.Progress	
2	Hardware		
3	Cable/ Interconnect	ASF.Hardware.Cable/Interconnect	
3	Drivebay	ASF.Hardware.Drivebay	

Table 8. ASF events technical information (continued)

Tree node	Event type	Event qualifier	Exter
3	Module/Board	ASF.Hardware.Module/Board	
3	Monitor ASIC/ IC	ASF.Hardware.Monitor ASIC/IC	
3	Network	ASF.Hardware.Network	
3	Watchdog 1	ASF.Hardware.Watchdog1	
3	Watchdog 2	ASF.Hardware.Watchdog2	
2	System		
3	os		
4	Boot		
4	Operation		
5	Heartbeat	ASF.System.OS.Operation.Heartbeat	

Note: All ASF PETs use the same extended attributes. These attributes are per the Intel IPMI Platform Event Trap specification Version 1.0, dated Dec 7, 1998. Event Type: Size = Integer: Bits 18 through 8 have a code indicating what type of transition or state triggered a trap. For example:

The following list provides the internal string names of the extended attributes for the event types.

- ALLVARBIND
- **EVENTTYPE**
- OFFSET
- GUID
- **SEQUENCEID**
- LOCALTIMESTAMP
- UTCOFFSET
- TRAPSOURCETYPE

- EVENTSOURCETYPE
- EVENTSEVERITY
- SENSORDEVICE
- SENSORNUMBER
- ENTITY
- ENTITYINSTANCE
- EVENTDATA
- LANGUAGECODE
- MANUFACTURERID
- SYSTEMID
- OEMCUSTOMFIELD

Chapter 4. BladeCenter Assistant events

You can use these events for the BladeCenter Assistant task.

Note: These are not the hardware-related events that are sent from the management module; those events are found in the MPA section of the Event Filter Builder. See Chapter 9, "Management Processor Assistant (MPA) events," on page 81.

Only one IBM Director Server can be used to manage a BladeCenter chassis. An event might occur if more than one IBM Director Server is attempting to manage the chassis. Also, a failure might occur when IBM Director cannot identify the correct login for the management module.

Note: When using these tables, consider the following information:

- The "Event type" column identifies the name of the event.
- The "Description" column provides a description of the event type.
- The "Severity" column identifies the severity of the event.
- The "Resolution or alert" column identifies whether the event is an alert or a resolution.
- The "Extended attribute" column provides the extended attributes that can be used for this event filter.
- The "Generated by OS or by IBM Director" column identifies if the event is generated by IBM Director or by the
 operating system of the system being monitored.

© Copyright IBM Corp. 2004 58

Table 9. BladeCenter Assistant events

Event type	Description	Severity	Resolution or alert	Extended attributes	Generated by OS or by IBM Director
BladeCenter Assistant.Component.Deployment Wizard	Deployment wizard failed to connect or log in: possible invalid username or password.	Critical	Alert	String - Profile Name	IBM Director
	Connection lost to chassis during deployment.	Critical	Alert	String - Profile Name	IBM Director
	Deployment wizard ran out of IP addresses.	Critical	Alert	String - Profile Name	IBM Director
	Deployment wizard general failure. See the TWGRas.log file.	Critical	Alert	String - Profile Name	IBM Director
	Deployment wizard could not find the specified profile file.	Critical	Alert	String - Profile Name	IBM Director
	Deployment wizard failed because the chassis is currently locked by another process.	Critical	Alert	String - Profile Name	IBM Director
	Deployment wizard detected unknown hardware type.	Critical	Alert	String - Profile Name	IBM Director
	The I/O module detect-and-deploy completed successfully.	Harmless	Alert	String - Profile Name	IBM Director
	The chassis deployment completed successfully.	Harmless	Alert	String - Profile Name	IBM Director

Chapter 5. Capacity Manager events

You can use Capacity Manager events to receive events for system capacity. To receive Capacity Manager events, you must select the **Generate Bottleneck Events** check box in the Capacity Manager report definition. For more information, see "Capacity Manager" in the *IBM Director 4.20 Systems Management Guide*.

Note: When using these tables, consider the following information:

- The "Tree node" column identifies the tree node in which the event is displayed.
- The "Event type" column identifies the name of the event.
- The "Description" column provides a description of the event type.
- The "Severity" column identifies the severity of the event.
- The "Resolution or alert" column identifies whether the event is an alert or a resolution.
- The "Extended attributes" column provides the extended attributes that you can use for filtering with this event.
- The "Generated by OS or by IBM Director" column identifies if the event is generated by IBM Director or by the operating system of the system being monitored.

© Copyright IBM Corp. 2004 60

Table 10. Capacity Manager events

Tree node	Event type	Description	Severity	Resolution or alert	Extended attributes	Generated by OS or by IBM Director
1	Bottleneck	A system bottleneck has been detected.	Critical	Alert	String-cmrFile, String-txtfile, String-htmlFile, Boolean-Involves memory, Boolean-Involves disk, Boolean-Involves LAN, Boolean- ClusterNode	IBM Director
2	Recommendation	An event-enabled Capacity Manager report has been run and a system bottleneck was detected during performance analysis.	Critical	Alert	startTime, stopTime, minutesSinceStart, MinutesSinceStop, hoursSinceStart, hoursSinceStop, daysSinceStart, daysSinceStop, hoursThis	IBM Director
1	No Response		Minor	Alert	None	IBM Director
2	No Monitors	No systems responded with monitor data when an event-enabled report was run.	Minor	Alert	None	IBM Director

Chapter 6. Common Information Model (CIM) events

You can use CIM events when working with hardware related events.

Note: When using these tables, consider the following information:

- The "Tree node" column identifies the tree node in which the event is displayed.
- The "Event type" column identifies the name of the event.
- The "Description" column provides a description of the event type.
- The "Severity" column identifies the severity of the event.
- The "Resolution or alert" column identifies whether the event is an alert or a resolution.
- The "Extended attributes" column provides information about the extended attributes for the CIM events.
- The "Generated by OS or by IBM Director" column identifies if the event is generated by IBM Director or by the operating system of the system being monitored.

Table 11. IBM Director Agent events

Tree node	Event type	Description	Severity	Resolution or Alert	Extended attributes
	Common Information Model (CIM)	Organizes data and all hardware alerts			
1	DASD Backplane	Sent through the subsystem on a managed system from the Remote Supervisor Adapter when an error condition is detected in the drive backplane of servers with a Remote Supervisor Adapter installed. The event description specifies the SCSI ID or drive number of the problematic hard disk drive.	Critical	Alert	See Table 12 on page 66 for more information.

© Copyright IBM Corp. 2004 62

Table 11. IBM Director Agent events (continued)

Tree node	Event type	Description	Severity	Resolution or Alert	Extended attributes
1	Disk Space Low	A warning event is sent when the total used space on a volume exceeds 95%. A critical event is sent when the total used space on a volume exceeds 98%.	Normal, Warning, Critical	Alert and Resolution	See Table 12 on page 66 for more information.
1	Error Log	Sent from systems with the Remote Supervisor Adapter installed only to indicate when the log for the adapter is 75% or 100% full.	Warning	Alert	See Table 12 on page 66 for more information.
1	Fan	If a Remote Supervisor Adapter is installed on a system, this event is sent when a fan stops, is removed, or is not performing optimally. If a Remote Supervisor Adapter is not installed, an event is sent when the fan stops or is removed.	Warning, Critical, Normal	Alert, Resolution	See Table 12 on page 66 for more information.
1	LAN Leash	Systems with Alert on LAN [™] hardware. The system has been removed from the network.	Critical	Alert	See Table 12 on page 66 for more information.
1	Lease Expiration	Monitors the IBMPSG_Lease.EndDate CIM property. If the date is less than the current date, a warning event is sent.	Warning	Alert	Asset ID [™] task
		If the date is in the future or null (not set), a normal event is sent. Indications are only sent when the system CIM Object Manager (CIMOM) starts and when a state change is detected (relative to a internal poll interval).	Normal	Resolution	
1	Memory PFA	A memory error has been detected.	Critical, Normal	Alert, Resolution	See Table 12 on page 66 for more information.

Table 11. IBM Director Agent events (continued)

Tree node	Event type	Description	Severity	Resolution or Alert	Extended attributes
1	Network Adapter				See Table 12 on
2	Failed	The network adapter failed.	Critical	Alert	page 66 and Table 13 on page
2	Offline	The network adapter is offline.	Warning	Alert	66 for more
2	Online	The network adapter is online.	Normal	Resolution	information.
1	PFA	This event is sent on behalf of the Remote Supervisor Adapter when a monitored subsystem is experiencing an imminent failure.	Critical	Alert	See Table 12 on page 66 for more information.
1	Processor PFA	The processor is experiencing an imminent failure.	Critical, Normal	Alert, Resolution	See Table 12 on page 66 for more information.
1	Redundant Network Adapter Failover	A network interface card (NIC) failover has occurred. This requires a teamed configuration.	Warning	Alert	See Table 12 on page 66 for more information.
1	Redundant Network Adapter Switchback	A NIC switchback has occurred. This requires a teamed configuration.	Warning	Alert	See Table 12 on page 66 for more information.
1	Redundant Network Adapter Switchover	A NIC switch over has occurred. This requires a teamed configuration.	Normal	Alert	See Table 12 on page 66 for more information.
1	Remote Login	Sent for the Remote Supervisor Adapter. This indicates that a user has logged in to the Web interface of the Remote Supervisor Adapter.	Warning	Alert	See Table 12 on page 66 for more information.

Table 11. IBM Director Agent events (continued)

Tree node	Event type	Description	Severity	Resolution or Alert	Extended attributes
1	ServeRAID Health	Sent by the ServeRAID Agent for IBM Director; a change in status in the ServeRAID subsystem has occurred. The Event Text field of this event, documented in Table 14 on page 66, specifies the cause of the status change.	Warning, Normal	Alert, Resolution	See Table 12 on page 66 for more information.
1	Server Power Supply	A power supply failure or loss in redundancy has occurred.	Critical, Normal	Alert, Resolution	See Table 12 on page 66 for more information.
1	SMART Drive	Sends an event when a SMART capable drive determines that an imminent failure is predicted.	Critical, Normal	Alert, Resolution	See Table 12 on page 66 for more information.
1	System Enclosure	The cover has been removed from a system with a chassis intrusion sensor or from a desktop model.	Critical, Normal	Alert, Resolution	See Table 12 on page 66 for more information.
1	Temperature	The warning or critical temperature threshold being measured by a temperature sensor has been exceeded.	Warning, Critical, Normal	Alert, Resolution	See Table 12 on page 66 for more information.
1	Voltage	A system is over or under current.	Critical, Normal	Alert, Resolution	See Table 12 on page 66 for more information.
1	Warranty Expiration	Monitors the IBMPSG_Warranty.EndDate CIM property. If the date is earlier than the current date, a warning event is sent. If the date is in the future or not set, an event is sent. Events are sent only when the managed system (CIMOM) starts and when a state change is detected (relative to a internal poll interval).	Warning	Alert, Resolution	Asset ID task

The CIM.Director Agent events have the following extended attributes:

Table 12. CIM.Director Agent event extended attributes

Values	Extended attributes	Description
Environmental, Network, Storage, Security, and others.	String CATEGORY//	This is the hardware event category as defined by the Hardware Status task.
	String CLASSNAME //	This is the CIM class name for this event.
	String TARGET //	This is the standard CIM ObjectPath of the target for this event type.

The Network Adapter. Failed, Network Adapter. Offline, and Network Adapter. Online events have the following additional extended attributes:

Table 13. Network events

Extended attributes	Description
String RESOLUTION//	This can help to resolve a hardware problem in the server.
String DEVICEID //	This is the ID for the component if there are more than one of the same component and you are trying to fix a particular instance.

Table 14. ServeRAID Health event type text

Event text	Severity	Category
Defunct drive (FRU Part # + [number] + on controller "+ [number] +, channel "+ [number] +", SCSI ID "+[number] +"."	Warning	Alert
Commands not responding on Controller + [number] +"."	Critical	Alert
The battery-backup cache device on Controller + [number]+" needs a new battery.	Critical	Alert
The battery-backup cache device on Controller +[number] +" is defective "+[number]+" "	Critical	Alert

Table 14. ServeRAID Health event type text (continued)

Event text	Severity	Category
Background polling commands not responding on Controller + [number] +" "+ [number] +" "	Critical	Alert
Cannot read controller configuration.	Critical	Alert
Controller + [number] +" failover detected. Passive controller is now active."	Warning	Alert
Logical Drive + [number] +" is Critical on Controller "+ [number] +"."	Critical	Alert
Logical Drive + [number] +" is Offline on Controller "+ [number] +"."	Critical	Alert
Rebuild failed on Logical Drive + [number] +" of Controller "+ [number] +" "+ [number] +"."	Critical	Alert
Synchronization failed on Logical Drive + [number] +" of Controller "+ [number] +" "+ [number] +"."	Critical	Alert
Migration failed on Logical Drive + [number] +" of Controller "+ [number] +" "+ [number] +"."	Critical	Alert
Compression failed on Logical Drive + [number] +" of Controller "+ [number] +" "+ [number] +"."	Critical	Alert
Decompression failed on Logical Drive + [number] +" of Controller "+ [number] +" "+ [number] +"."	Critical	Alert
FlashCopy® failed on Logical Drive + [number] +" of Controller "+ [number] +" "+ [number] +"."	Critical	Alert
Rebuild failed on Array + [number] +" of Controller "+ [number] +" "+ [number] +"."	Critical	Alert
Synchronization failed on Array + [number] +" of	Critical	Alert

FTMI events

Using FTMI events you can receive alerts if Active PCI Manager is installed.

Tree node	Event type	Description	Severity	Generated by OS or IBM Director
1	FTMI data has been modified	FTMI needs a data update.	Harmless	IBM Director (FTMI subtask)
1	FTMI refresh	The adapter software needs an FTMI data update.	Harmless	OS (adapter software)

FTMI queries

This FTMI event information is available when Active PCI Manager is installed.

Tree node	Event type	Description	Severity	Resolution or alert	Generated by OS or IBM Director
1	Network Adapter Failed	Adapter software determined the adapter failed or lost connection to the network. Error Text: Network Adapter has Failed, for <i><name></name></i> , <i><deviceid></deviceid></i> .	Critical	Check the FTMI log, the OS, or the event log for any messages.	IBM Director
1	Network Adapter Offline	The adapter was placed in an offline state by the user or by the adapter software. Error Text: Network Adapter has gone Offline, for < <i>Name</i> >, < <i>DeviceID</i> >.	Warning	Check the FTMI log, the OS, or the event log for any messages.	IBM Director
1	Network Adapter Online	The adapter was placed in an online state by the user or by the adapter software. Error Text: Network Adapter has gone Online, for <name>, <deviceid>.</deviceid></name>	Warning	Check the FTMI log, the OS, or the event log for any messages.	IBM Director
1	Redundancy Group Change	The adapter software has determined the data in the redundancy group has changed. Error Text: Redundancy Group property has changed for <name>.</name>	Warning	Check the FTMI log, the OS, or the event log for any messages.	IBM Director

Chapter 7. IBM Director events

The IBM Director event types that are in the "Event Filter Builder" window are displayed under the Director node and under the CIM. Director Agent Events node. When any of these event types are issued by a managed system, they are automatically sent to all of the management servers that have discovered that system. These events are processed by the Log All Events event action plan. The Log All Events event action plan adds the event to the IBM Director event log, and can be modified to include additional event actions for these event types. In contrast, other event types on which you want to filter on must be added to an event action plan manually.

The event types displayed in the Director Agent Events tree under the CIM root node are generated when a status change occurs for a hardware component in a managed system. The CIM events for the hardware component status changes applies only for systems running Windows.

The event types displayed in the Director tree include a set of events for notifying the user of IBM Director Console logins, a set of test events for testing event flow, events that notify you when a managed system is offline, and the placeholder node named mib which is used as the root node for event types that are displayed as the result of the configuration of a Resource Monitor threshold against an SNMP device.

Resource Monitor, Process Monitor, and Scheduler event types are published, and then displayed dynamically in the "Event Filter Builder" window when you configure a process or resource monitor or schedule a job and specify alert generation. If you configure a resource monitor for an SNMP device, an event type is created using the path to the variable in its Management Information Base (MIB) file, and this type is displayed in place of the node named mib. The format of the event type displayed in the tree uses a different template depending on whether the variable is a string or numeric value.

If a Resource monitor is configured against the ipForwarding string variable that is defined in the SMI version 2 MIB file, the following is displayed under the IBM Director node:

© Copyright IBM Corp. 2004

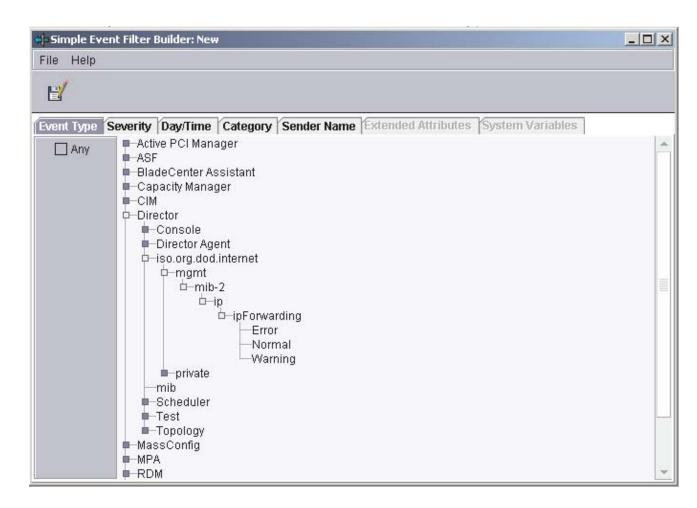


Figure 7. Resource monitor example for string variables

The string variables, Error, Normal, and Warning are displayed under the monitored variable.

The following example contains a resource monitor configured against the private Microsoft MIB. This MIB variable is an integer, not a string. The template for non-string variables (when configuring a resource monitor) is to put the

threshold levels that were defined in the monitor underneath the variable along with the state. This example is configured for a high-error and high-warning threshold.

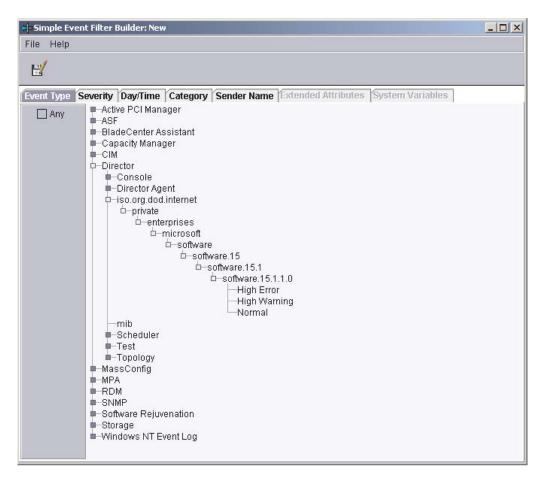


Figure 8. Resource monitor example of an integer variable

Resource monitor event types

Events sent by resource monitors that you configure in IBM Director are displayed in the Event Filter Builder. You can use the information in the following table when working with the resource monitor event details.

Table 15. IBM Director resource monitor event details

Event details		
Threshold name	String	The name you assigned the threshold.
Monitor resource	String	The type of monitor configured with a threshold.
Threshold value	Double	The configured value you assigned in the Above or Equal or Below or Equal field of the "Threshold Configuration" window.
Duration	Long	The configured value you assigned in the Minimum Duration field of the "Threshold Configuration" window.
Actual value	Double	Current reading of the monitored resource at the time the event is sent.

Process monitor event types

Events sent by process monitors that you configure in IBM Director are displayed in the "Event Filter Builder" window. You can use the information in the following table when working with the process monitor event details.

Table 16. Process monitor event details

Event details				
Threshold name	String			
Monitor resource	String			
Threshold value	Double			
Duration	Long			
Actual value	Double			

Scheduler event types

The Scheduler events are displayed in the IBM Director tree in the "Event Filter Builder" window. These events contain a job ID that is created when you create a new job.

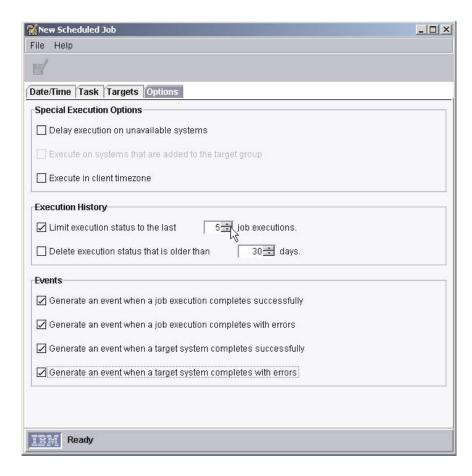


Figure 9. "New Scheduled Job" window

Table 17. New scheduled job event details

Event details				
Job ID	String			
Job Activation Time	String			
Client Status	String			
Job Current Task ID	String			
Job Current Subtask ID	String			
Job Current Task Name	String			

Note: When using these tables, consider the following information:

- The "Tree node" column identifies the tree node in which the event is displayed.
- The "Event type" column identifies the name of the event.
- The "Description" column provides a description of the event type.
- The "Severity" column identifies the severity of the event.
- The "Resolution or alert" column identifies whether the event is an alert or a resolution.
- The "Generated by OS or by IBM Director" column identifies if the event is generated by IBM Director or by the operating system of the system being monitored.

Table 18. IBM Director events

Tree node	Event type	Description	Severity	Resolution or alert	Extended attributes	Generated by OS or by IBM Director
1	Console					
2	Logon Failure					
3	Bad Password					
3	Bad User ID	Incorrect user id entered.	Warning	Alert	Userid and address	IBM Director

Table 18. IBM Director events (continued)

Tree node	Event type	Description	Severity	Resolution or alert	Extended attributes	Generated by OS or by IBM Director
3	Disabled User ID	Entered user id is disabled.	Warning	Alert	Userid and address	IBM Director
3	Downlevel Console	User tried log on using a lower-level IBM Director Console.	Warning	Alert	Userid and address	IBM Director
3	Expired Password	Entered password expired.	Warning	Alert	Userid and address	IBM Director
3	Too many active IDS	Too many active user ids on IBM Director Server.	Warning	Alert	Userid and address	IBM Director
3	Too many active Logons	Too many active logons on IBM Director Server.	Warning	Alert	Userid and address	IBM Director
3	Uplevel Console	User tried to log in using an IBM Director Console version level that is too high.	Warning	Alert	Userid and address	IBM Director
2	User Logoff	User logged off.	Harmless	Alert	Address, description, locale, userid, username generated	IBM Director
2	User Logon	User logged on.	Harmless	Alert	Address, description, locale, userid, username generated	IBM Director
1	Director Agent					

Table 18. IBM Director events (continued)

Tree node	Event type	Description	Severity	Resolution or alert	Extended attributes	Generated by OS or by IBM Director
2	Resource Monitors	This is dynamic and dependent on the monitor you create.	This is configured with the threshold for the monitor.	Alert	See Table 15 on page 73.	
2	MPA	This event is sent if the MPA Agent fails to load because it cannot communicate with a service processor on the system.		Alert		
2	Process Monitors	This is dynamic and dependent on the process monitor that you create.	This is dependent on the severity of the process event.	Alert		
3	Process Alert	This is dynamic and dependent on the process monitor that you create.	This is dependent on the severity of the process event.	Alert		
4	Process Failed to Start	The monitored process did not start.	Warning	Alert	See Table 16 on page 73.	
4	Process Started	The monitored process started.	Harmless	Alert	See Table 16 on page 73.	
4	Process Terminated	The monitored process terminated.	Critical	Alert	See Table 16 on page 73.	

Table 18. IBM Director events (continued)

Tree node	Event type	Description	Severity	Resolution or alert	Extended attributes	Generated by OS or by IBM Director
2	mib	This event is dynamic. For more information see Figure 7 on page 71.				
1	Scheduler	This event is dynamic. See "Scheduler event types" on page 74.				
2	Job	This event is sent when a scheduled job is successful or if it fails.				
3	Success		Harmless			
4	Name of scheduled job	Name of scheduled job.			See Table 17 on page 75.	
3	Error		Warning			
4	Name of scheduled job.	Name of scheduled job.			See Table 17 on page 75.	
2	System	This event is sent when a scheduled job completes or fails on a target system.				
3	Success		Harmless			
4	Name of scheduled job.	Name of scheduled job.			See Table 17 on page 75.	
3	Error		Warning			

Table 18. IBM Director events (continued)

Tree node	Event type	Description	Severity	Resolution or alert	Extended attributes	Generated by OS or by IBM Director
4	Name of scheduled job.	Name of scheduled job.			See Table 17 on page 75.	
1	Test					
2	Action	Used to generate test event action handlers. Right-click, and click test menu.	Harmless	Alert	None	IBM Director
1	Topology					
2	Offline	IBM Director Agent is offline.	Harmless	Alert	None	IBM Director
2	Online	IBM Director Agent is online.	Harmless	Resolution	None	IBM Director

Chapter 8. Mass Configuration events

These events are sent by the Mass Configuration tool associated with the Asset ID, Configure Alert Standard Format, Configure SNMP Agent, and Network Configuration tasks. When configuring the Mass Configuration profiles for these tasks, an **Enable Changes** check box is provided. You must select this check box to enable access for other administrators to change the configured values. If the check box is selected and an administrator without access attempts to change a value, the Overwritten event is sent.

Note: When using these tables, consider the following information:

- The "Tree node" column identifies the tree node in which the event is displayed.
- The "Event type" column identifies the name of the event.
- The "Description" column provides a description of the event type.
- The "Severity" column identifies the severity of the event.
- The "Resolution or alert" column identifies whether the event is an alert or a resolution.
- The "Generated by OS or by IBM Director" column identifies if the event is generated by IBM Director or by the operating system of the system being monitored.

Table 19. Mass Configuration events

Tree node	Event type	Description	Severity	Resolution or alert	Generated by OS or by IBM Director
2	Conflict	More than one profile that has a value for the same field has been applied to a system.	Warning	Alert	IBM Director
2	Overwritten	More than one server has sent mass configuration profiles to a system.	Warning	Alert	IBM Director

© Copyright IBM Corp. 2004

Chapter 9. Management Processor Assistant (MPA) events

Events are generated by the MPA Agent locally in response to indications sent from an in-band service processor. Service processors that have been properly configured will forward events over the LAN (out-of-band) to IBM Director Server. IBM Director Server maps these events to one of the events that is displayed in the MPA tree. Any xSeries server and BladeCenter unit that has a supported service processor can forward events to IBM Director Server. For more information, see the *IBM Director 4.20 Systems Management Guide*. When events are generated by IBM Director Server in response to an event received from a service processor over a LAN, the target managed object of the specific event might vary.

The availability of certain extended attributes will vary depending on the system from which an event is generated.

System type	Target system
RXE-100 Remote Expansion Enclosure	RIOEnclosure
ISMP, Remote Supervisor Adapter, Remote Supervisor Adapter II system	Physical Platform and associated IBM Director Server
Advanced System Management processor (ASM processor) or Advanced System Management PCI adapter (ASM PCI adapter) system running the MPA Agent.	Physical Platform and associated IBM Director Server
ASM processor or ASM PCI adapter system not running the MPA Agent.	None; the source will be identified as the IP address of the service processor that sent the indication to the management server.

Note: When using these tables, consider the following information:

- The "Tree node" column identifies the tree node in which the event is displayed.
- The "Event type" column identifies the name of the event.
- The "Description" column provides a description of the event type.
- The "Severity" column identifies the severity of the event.
- The "Resolution or alert" column identifies whether the event is an alert or a resolution.

© Copyright IBM Corp. 2004

The "Generated by OS or by IBM Director" column identifies if the event is generated by IBM Director or by the operating system of the system being monitored.

Component events

The component events provide information about specific components located on your systems.

Table 20. MPA component events

Tree node	Event type	Description	Severity	Resolution or alert	Extended attributes
1	Component				Source UUID and Sender UUID, provide the universally unique identifier of the source and sender physical systems.
2	Bus				
3	Communication	A failure occurred while attempting to communicate with the device.	Critical	Alert	Bus is an integer value that indicates the number of the bus.
		Communication issue has been resolved.	Harmless	Resolution	
2	CPU			-	
3	Failed	A CPU failed.	Critical	Alert	There is an additional attribute of unit available for this event. It is an integer
			Harmless	Resolution	value that indicates the number of the CPU.
2	Chassis			-	

Table 20. MPA component events (continued)

Tree node	Event type	Description	Severity	Resolution or alert	Extended attributes
3	Configuration A problem with the configuration of the system was detected. A problem with the displayed a problem with the configuration of the system was detected.		Alert	There is an additional attribute of issue available for this event. It can have one of the following values: • blade_power Blade server inserted in a slot with no power. • processor blade The Blade server is	
		Configuration issue has been resolved.	Harmless	Resolution	incompatible with the I/O module configuration.
	• • • • • • • • • • • • • • • • • • •		 switch_module The I/O module is incompatible with the BladeCenter configuration. 		
2	DASD				There are two additional attributes available: <i>unit</i> which indicates the target drive by physical location or <i>SCSI Id</i> which indicates the target drive by SCSI ID.
3	Failed	Hard disk drive has failed. (In-band)	Critical	Alert	
		Hard disk drive has failed. (Out-of-band)	Minor	Alert	
		Hard disk drive has recovered.	Harmless	Resolution	
3	Inserted	Hard disk drive has been inserted.	Harmless	Alert	
3	Removed	Hard disk drive has been removed.	Warning	Alert	
2	SMP Expansion Module				

Table 20. MPA component events (continued)

Tree node	Event type	Description	Severity	Resolution or alert	Extended attributes	
3	Disabled	An SMP expansion module was disabled,	Critical	Alert	Unit identifies the component.	
		or was recovered after being disabled.	Harmless	Resolution		
2	Fan				Unit identifies the component.	
3	Failed	Fan has failed.	Critical	Alert		
			Harmless	Resolution		
3	Inserted	Fan has been inserted.	Harmless	Alert		
3	Removed	Fan has been removed.	Warning	Alert		
3	PFA	A Predictive Failure Analysis® (PFA) has been detected for a fan.	Warning	Alert		
		The fan is no longer in a state of PFA.	Harmless	Resolution		
2	KVM (keyboard, video, mouse)					
3	Owner	Failed to switch KVM owner.	Minor	Alert		
2	Management Processor					

Table 20. MPA component events (continued)

Tree node	Event type	Description	Severity	Resolution or alert	Extended attributes
3	Configuration	IBM Director Server failed to assign a default alert configuration to the service processor.			
3	Log	Log is full.	Minor	Alert	
		Log is 75% full.	Warning	Alert	
		Log has been cleared.	Harmless	Resolution	
3	Inserted	A management module was inserted into the chassis.	Harmless	Alert	Unit identifies the component.
3	Removed	A management module was removed from the chassis.	Warning	Alert	Unit identifies the component.
3	Active	A management module assumed control of the chassis.	Warning	Alert	Unit identifies the component.
3	Redundancy	Loss of redundancy	Minor	Alert	
		has occurred.	Harmless	Resolution	
3	Test	The service processor sent a test message.	Harmless	Alert	

Table 20. MPA component events (continued)

Tree node	Event type	Description	Severity	Resolution or alert	Extended attributes
3	Network Stack	Verifies that the service processor network stack has restarted. This event notifies IBM Director if the IP address used by a service processor has changed.	Harmless	Alert	 There are two attributes: IP Address 1 which is the IP address used by network interface 1 (external interface on the BladeCenter management module). IP Address 2 which is the IP address used by network interface 2 (internal interface on the BladeCenter management module). The data for each attribute is a hexadecimal string representing the four bytes of an IP address.
3	Restart	The service processor restarted.	Harmless	Alert	
2	Hardware Information				'
3	Crash Dump				
4	Initiated	Hardware information related to a crash dump is available.	Critical	Alert	
4	Aborted	An attempt to collect information after an OS crash failed.	Fatal	Alert	
4	Completed	An attempt to collect information after an OS crash succeeded.	Harmless	Alert	
2	OS Image		1		

Table 20. MPA component events (continued)

Tree node	Event type	Description	Severity	Resolution or alert	Extended attributes
3	Crash Dump				
4	Initiated	An OS crash image is available.	Critical	Alert	
4	Aborted	An attempt to collect an OS crash image failed.	Fatal	Alert	
4	Completed	An attempt to collect an OS crash image succeeded.	Harmless	Alert	
2	DIMM				
3	Failed	Memory dual inline memory module (DIMM) has failed.	Minor	Alert	
2	PFA	A PFA has been detected for a component.	Warning	Alert	
2	Power Subsystem				
3	Low Fuel	The power subsystem is in a low-fuel state.	Minor	Alert	
		The power subsystem is no longer in a low-fuel state.	Harmless	Resolution	

Table 20. MPA component events (continued)

Tree node	Event type	Description	Severity	Resolution or alert	Extended attributes
3	Over Current	Current draw exceeds maximum rating.	Minor	Alert	
		Current draw no longer exceeds maximum rating.	Harmless	Resolution	
3	Over Power	Power draw on a bus exceeds maximum.	Critical	Alert	When generated for an RXE-100 Remote Expansion Enclosure, an attribute by the name of bus is present. This attribute identifies the main power bus where the failure occurred. It is identified by the letter A, B, C, or D.
		Power draw on a bus no longer exceeds maximum.	Harmless	Resolution	
3	Redundancy	Loss of redundancy has occurred.	Minor	Alert	
		Loss of redundancy has recovered.	Harmless	Resolution	
2	Power Supply				Unit identifies the power supply number.

Table 20. MPA component events (continued)

Tree node	Event type	Description	Severity	Resolution or alert	Extended attributes
3	Failed	Power supply has failed.	Critical	Alert	There is an attribute of <i>Reason</i> identifying the reason the power supply failed. This attribute has one of the following values: • <i>epow</i> - early off power warning • <i>dc</i> - DC good is no longer detected • <i>current</i> - the power supply is over current • <i>power_good</i> - the power supply is no longer supporting good power • <i>voltage_over</i> - the power supply is supporting a voltage above its range • <i>voltage_under</i> - the power supply is supporting a voltage that is under its range
		Power supply has recovered.	Harmless	Resolution	
3	Inserted	Power supply has been inserted.	Harmless	Alert	
3	Removed	Power supply has been removed.	Warning	Alert	
2	Blade server		1	1	Unit identifies the blade server number.
3	Inserted	Processor blade has been inserted.	Harmless	Alert	
3	Removed	Processor blade has been removed.	Warning	Alert	

Table 20. MPA component events (continued)

Tree node	Event type	Description	Severity	Resolution or alert	Extended attributes
3	Communication	The management module failed to communicate with the BladeCenter unit.	Critical	Alert	
		Communication issue has been resolved.	Harmless	Resolution	
3	Capacity on Demand				
4	Enabled	A BladeCenter unit with the Capacity on Demand feature has been enabled.	Harmless	Alert	
2	Server				
3	Configuration	A problem with the configuration of the system was detected.	Minor	Alert	There is an additional attribute of issue available for this event. It can have one of the following values: • rs485 Indicates that the RXE-100 Remote Expansion Enclosure local RS485 is improperly cabled. • pci/rs485 Indicates that the RXE-100 Remote Expansion Enclosure has a PCI or RS485 configuration error.
		Configuration issue has been resolved.	Harmless	Resolution	

Table 20. MPA component events (continued)

Tree node	Event type	Description	Severity	Resolution or alert	Extended attributes
3	State	Server changed state.	Harmless	Alert	There is an additional attribute of NewState available for this event. It can have one of the following values: • off • in_post • post_error • flash • booting_os • in_os • reset • on
3	Power				
4	Off	Server has been powered off.	Warning	Alert	
4	On	Server has been powered on.	Harmless	Resolution	
2	I/O Module				Unit identifies the I/O module number.
3	Configuration	Switch configuration has changed.	Harmless	Alert	The IP Address 1 attribute identifies the IP address being used by the BladeCenter switch module.
3	POST	POST timed out.	Critical	Alert	
			Harmless	Resolution	
		POST completed with	Warning	Alert	
		errors.	Harmless	Resolution	

Table 20. MPA component events (continued)

Tree node	Event type	Description	Severity	Resolution or alert	Extended attributes
3	Failed	Switch module has failed.	Critical	Alert	
		Switch module has recovered.	Harmless	Resolution	
3	Inserted	Switch module has been inserted.	Harmless	Alert	
3	Power				
4	Off	Switch module is powered off.	Warning	Alert	
4	On	Switch module is powered on.	Harmless	Alert	
3	Redundancy	Redundancy has been lost.	Minor	Alert	
		A recovery has occurred.	Harmless	Resolution	
3	Removed	Switch module has been removed.	Warning	Alert	
2	USB				
3	Inserted	Universal Serial Bus (USB) has been inserted.	Harmless	Alert	
3	Owner	Indicates that an error occurred trying to reassign shared USB media to a new owner.	Minor	Alert	

Table 20. MPA component events (continued)

Tree node	Event type	Description	Severity	Resolution or alert	Extended attributes
3	Removed	USB has been removed.	Warning	Alert	
2	VRM				Unit is the number of the Voltage Regulator Module. Threshold is the high or low direction.
3	Failed	Voltage Regulator Module (VRM) has failed.	Critical	Alert	
		A PFA has been detected for a VRM.	Minor	Alert	
		A recovery has occurred.	Harmless	Resolution	

Deployment events

Deployment events have four types of deployment: Boot (restart) deployment, operating-system deployment, operating-system loader, and Power On Self Test (POST) deployment. For servers with service-processor firmware, a recovery event exists for each of these event types.

Table 21. Deployment events

Tree node	Event types	Description	Severity	Resolution or alert	Extended attributes
1	Deployment				Sender UUID and Source UUID

Table 21. Deployment events (continued)

Tree node	Event types	Description	Severity	Resolution or alert	Extended attributes
2	ВООТ	The operating system has failed to start.	Critical	Alert	
		The operating system started after a previous failure.	Harmless	Resolution	
2	os	Operating system stopped.	Critical	Alert	
2	Loader	The OS loader failed to assume control over the system.	Critical	Alert	
2	POST	The system failed to execute POST.	Critical	Alert	

Environmental events

The environmental event reports the system temperature and voltage. If the firmware supports recoveries, there are recovery events for both of these environmental event types when the value returns to the warning reset threshold.

Table 22. Environmental events

Tree node	Event types	Description	Severity	Resolution or alert	Extended attributes
1	Environment				Sender UUID, Source UUID, Side. If the fault originated in an RXE-100 Remote Expansion Enclosure where side A or B is where the fault is located.
2	Temperature	Temperature has exceeded the shutdown threshold.	Critical	Alert	Temperature Sensor having one of the following problems: • Ambient • Blade Expansion Module • Management processor
		Temperature has exceeded the warning threshold.	Minor	Alert	CPUDASDPower supplyI/O module
		Temperature has fallen below the warning reset threshold.	Harmless	Resolution	The <i>Unit</i> attribute is applicable if the sensor is associated with a component for which there are multiple units.

Table 22. Environmental events (continued)

Tree node	Event types	Description	Severity	Resolution or alert	Extended attributes
2	Voltage	The value of this voltage is outside of the shutdown threshold.	-	Alert	The Voltage Sensor attribute identifies the voltage sensor where the fault occurred. • 5V Standby • 3.3V Standby • 5V PCI • 3.3V PCI • 18V • 12V • 5V • 3.3V • 2.5V • 1.5V • 1.25V • 1.25V • 1.25V • 1.25V
					• -12V

Table 22. Environmental events (continued)

Tree node	Event types	Description	Severity	Resolution or alert	Extended attributes
		The value of this voltage is outside of the shutdown threshold (continued).	Critical	Alert	 Threshold identifies where the voltage exceeded a high threshold or fell below a low threshold. Component indicates the I/O card, the Blade Expansion Module, the system, or the voltage regulator module.
		The value of this voltage is outside the warning threshold.	Minor	Alert	
		The value of this voltage is now within the warning reset threshold.	Harmless	Resolution	

Platform events

You can use these platform events to monitor the state of the nodes that are part of a scalable partition.

Table 23. Platform events

Tree node	Event type	Description	Severity	Resolution or alert	Extended attributes	
1	Platform					
2	Scalable partition		Warning	Alert	Sender UUID, Source UUID	

Table 23. Platform events (continued)

3	Alert	An alert has occurred on a scalable partition.	Warning	Alert	Sender UUID, Source UUID
3	State				
4	Null or unknown	State of the server is null.	Harmless	Alert	
4	Powered Off	State of the server is powered off.	Harmless	Alert	
4	Powering On	State of the server is powering on.	Harmless	Alert	
4	Powered On	State of the server is powered on.	Harmless	Alert	
4	Resetting	State of the server is resetting.	Harmless	Alert	
4	Shutting Down	State of the server is shutting down.	Harmless	Alert	
2	Scalable Node				
3	Mode				
4	Null or unknown	State of the scalable node is null.	Harmless	Alert	
4	Primary	The mode of the scalable node is primary. (This is the primary node in a multinode system.)	Harmless	Alert	

Table 23. Platform events (continued)

4	Secondary	The mode of the scalable node is secondary. (This node is not the primary node in a multinode system.)	Harmless	Alert	Sender UUID, Source UUID
4	Standalone	The mode of the scalable node is standalone. (This mode is set for a single node system.)	Harmless	Alert	
3	Standalone				
4	Mode				
5	Test				
6	Primary	The scalable node (which is a primary node in a multinode system) has entered persistent standalone mode.	Harmless	Alert	
6	Secondary	The scalable node (which is a secondary node in a multinode system) has entered persistent standalone mode.	Harmless	Alert	
5	Reset				

Table 23. Platform events (continued)

6	Primary	The scalable node (which is a primary node in a multinode system) has entered standalone reset mode.	Harmless	Alert	
6	Secondary	The scalable node (which is a secondary node in a multinode system) has entered standalone reset mode.	Harmless	Alert	

Component events technical information

This component events information is helpful when working with upward integration modules (UIMs).

Table 24. MPA events component technical information

Tree node	Event type	Event qualifier	Extended attributes
1	Component	component	The attributes:
			event.asm.uuid.source
			event.asm.uuid.sender
			provide the UUID of the source and sender physical systems respectively.
2	Bus	component.bus	
3	Communication	component.bus.communication	event.asm.bus
2	SMP Expansion Module	component.cec	
3	Disabled	component.cec.disabled	The <i>event.asm.unit</i> attribute identifies the component.
2	Chassis	component.chassis	

Table 24. MPA events component technical information (continued)

Tree node	Event type	Event qualifier	Extended attributes
3	Configuration	component.chassis.configuration	The attribute <i>event.asm.issue</i> can have the following values:
			 blade_power Blade server inserted in a slot with no power.
			 rs485 RXE-100 Remote Expansion Enclosure local RS485 is improperly cabled.
			 pci/rs485 indicates that the RXE-100 Remote Expansion Enclosure has a PCI or RS485 configuration error.
			The <i>event.asm.power_domain</i> attribute identifies the BladeCenter power domain where the problem occurred.
			The <i>event.asm.unit</i> attribute identifies the component.
3	Failed	component.chassis.failed	The attribute event.asm.issue can have the following values:
			 no-fans The BladeCenter unit does not have any operational fans.
			 all_ps_over_temp All BladeCenter power supplies are over temperature.
2	DASD	component.dasd	There are two attributes;
			 event.asm.unit which identifies the target drive by physical location
			 event.asm.scsi_id, which identifies the target drive by SCSI ID.

Table 24. MPA events component technical information (continued)

Tree node	Event type	Event qualifier	Extended attributes
3	Failed	component.dasd.failed	
3	Inserted	component.dasd.inserted	
3	Removed	component.dasd.removed	
2	Fan	component.fan	The event.asm.unit attribute identifies
3	Failed	component.fan.failed	the component.
3	Inserted	component.fan.inserted	
3	Removed	component.fan.removed	
3	PFA	component.fan.pfa	
2	Hardware dump	component.hardware_dump	
3	Crash dump	component.hardware_dump.crashdump	
4	Initiated	component.hardware_dump.crashdump.initiated	
4	Aborted	component.hardware_dump.crashdump.aborted	
4	Completed	component.hardware_dump.crashdump.completed	
2	KVM (keyboard, video, mouse)	component.kvm	
3	Owner	component.kvm.owner	
2	Management Processor	component.management_processor	
3	Active	component.management_processor.active	The <i>event.asm.unit</i> attribute identifies the component.
3	Configuration	component.management_processor.configuration	
3	Inserted	component.management_processor.inserted	The <i>event.asm.unit</i> attribute identifies the component.
3	Log	component.management_processor.log	

Table 24. MPA events component technical information (continued)

Tree node	Event type	Event qualifier	Extended attributes
3	Network Stack	component.management_processor.network.stack	There are two attributes:
			 event.asm.ip1 is the IP address used by network interface 1 (external interface on the BladeCenter management module).
			 event.asm.ip2 is the IP address used by network interface 2 (internal interface on the BladeCenter management module).
			The data for each attribute is a hexadecimal string representing the four bytes of an IP address.
3	Redundancy	component.management_processor.redundancy	
3	Removed	component.management_processor.removed	The <i>event.asm.unit</i> attribute identifies the component.
3	Test	component.management_processor.test	
2	Operating system image	component.os_image	
3	Crash dump	component.os_image.crashdump	
4	Initiated	component.os_image.crashdump.initiated	
4	Aborted	component.os_image.crashdump.aborted	
4	Completed	component.os_image.crashdump.completed	

Table 24. MPA events component technical information (continued)

Tree node	Event type	Event qualifier	Extended attributes
2	DIMM	component.memory	
3	Failed	component.memory.failed	
2	PFA	component.pfa	
2	Power Subsystem	component.power_subsystem	
3	Low Fuel	component.power_subsystem.low_fuel	
3	Over Current	component.power_subsystem.over_current	
3	Over Power	component.power_subsystem.over_power	If the event is generated for an RXE-100 Remote Expansion Enclosure, the attribute <i>event.asm.bus</i> is available. It identifies the power bus where the fault occurred, and has a value of A,B,C, or D.
3	Redundancy	component.power_subsystem.redundancy	
2	Power Supply	component.power_supply	The <i>event.asm.unit</i> attribute identifies the component.
3	Failed	component.power_supply.failed	
3	Inserted	component.power_supply.inserted	
3	Removed	component.power_supply.removed	
2	Blade Server	component.processor_blade	event.asm.unit identifies the component.
3	Capacity on Demand	component.processor_blade.CoD	
4	Enabled	component.processor_blade.CoD.enabled	
3	Communication	component.processor_blade.communication	
3	Inserted	component.processor_blade.inserted	
3	Removed	component.processor_blade.removed	

Table 24. MPA events component technical information (continued)

Tree node	Event type	Event qualifier	Extended attributes	
2	Server	component.server		
3	Configuration	component.server.configuration	extended attribute event.asm.issue	
3	State	component.server.state	extended attribute event.asm.state_new	
3	Power	component.power		
4	Off	component.server.power.off		
4	On	component.server.power.on		
2	I/O module	component.switch_module	The <i>event.asm.unit</i> attribute identifies the component.	
3	Configuration	component.switch_module.configuration		
3	Failed	component.switch_module.failed		
3	Inserted	component.switch_module.inserted		
3	Power	component.switch_module.power		
3	Post	component.switch_module.post		
4	Off	component.switch_module.power.off		
4	On	component.switch_module.power.on		
3	Redundancy	component.switch_module.redundancy		
3	Removed	component.switch_module.removed		
2	USB	component.usb		
3	Inserted	component.usb.inserted		
3	Owner	component.usb.owner		
3	Removed	component.usb.removed		
2	VRM	component.vrm		

Table 24. MPA events component technical information (continued)

Tree node	Event type	Event qualifier	Extended attributes
3	Failed	component.vrm.failed	

Deployment events technical information

Deployment events have four types of deployment: Boot (restart) deployment, operating-system deployment, operating-system loader, and POST deployment. For servers with service-processor firmware, a recovery event exists for each of these event types.

Table 25. Deployment events

Tree node	Event types	Event qualifier	Extended attributes	
1	Deployment	deployment	event.asm.uuid.source event.asm.uuid.sender	
2	Boot	deployment.boot		
2	OS	deployment.os		
2	OS Loader	deployment.loader		
2	POST	deploymnet.post		

Environmental events technical information

The environmental event provides the system temperature. If the firmware supports recoveries, there are recovery events for both of these environmental event types when the value returns to the warning reset threshold.

Table 26. Environmental events

Tree node	Event types	Event qualifier	Extended attributes	
1	Environment		event.asm.uuid.sourceevent.asm.uuid.senderevent.asm.side	
			If the fault originated in an RXE-100 Remote Expansion Enclosure on which side A or B is where the fault is located.	
2	Temperature	environmental.temperature	 event.asm.temperature Temperature sensor is having one of the following problems: ambient, management processor, CPU, DASD, power supply, I/O module, Blade Expansion Module. 	
			event.asm.unit If the sensor is associated with a component of which there are more than one, this attribute identifies the component.	

Table 26. Environmental events (continued)

Tree node	Event types	Event qualifier	Extended attributes
2	Voltage	environmental.voltage	The Voltage Sensor attribute identifies the voltage sensor where the fault occurred. 5 V Standby 3.3 V Standby 5 V PCI 18V 12V 5V 2.5 V 2.5 V Standby 1.8 V 1.5 V 1.25 V 1

Platform events technical information

You can use platform events to monitor the state of the nodes that are part of a scalable partition.

Table 27. Platform events

Tree node	Event type	Event qualifier	Severity	Extended attributes
1	Platform			
2	Scalable partition			event.asm.uuid.source event.asm.uuid.sender
3	Alert	platform.logical_platform.alert	Warning	
3	State			·
4	Null or unknown	platform.logical_platform.state.null	Harmless	
4	Powered Off	platform.logical_platform.state.powered_off	Harmless	
4	Powered On	platform.logical_platform.state.powered_on	Harmless	
4	Powering On	platform.logical_platform.state.powering_on	Harmless	
4	Resetting	platform.logical_platform.state.resetting	Harmless	
4	Shutting Down	platform.logical_platform.state.shutting_down	Harmless	
2	Scalable Node			
3	Mode			
4	Null or unknown	platform.physical_node.mode.null	Harmless	
4	Primary	platform.physical_node.mode.primary	Harmless	
4	Secondary	platform.physical_node.mode.secondary	Harmless	
4	Standalone	platform.physical_node.mode.standalone	Harmless	
3	Standalone			,
4	Mode			

Table 27. Platform events (continued)

5	Test		
6	Primary	platform.physical_node.standalone.mode.test.primary	Harmless
6	Secondary	platform.physical_node.standalone.mode.test.secondary	Harmless
5	Reset		
6	Primary	platform.physical_node.standalone.mode.reset.primary	Harmless
6	Secondary	platform.physical_node.standalone.mode.reset.secondary	Harmless

Chapter 10. SNMP events

When you compile MIB files they contain the trap definition of the traps that are displayed under the SNMP tree node in the Event Filter Builder. SNMP traps are generated by the SNMP agents that are installed on the SNMP devices being managed by IBM Director Server.

The trap definitions can conform to either SNMP v1 or SNMP v2. The root node for the traps in the Event Filter Builder is SNMP.iso.org.internet. The exact subnode under which the traps are displayed depends on which branch of the standard MIB the traps' MIB is under: experimental, mgmt, private, or snmpV2. Trap definitions from most MIBs, are displayed under the private subnode SNMP.iso.org.internet.private. Traps defined in the standard MIBs, such as MIB II, are displayed under the mgmt subnode SNMP.iso.org.internet.mgmt. There are two additional trees displayed under the SNMP node:

- Hardware The event types displayed under the Hardware node are for IBM hardware known to send SNMP traps such as Alert on LAN NICs, the BladeCenter FibreChannel switch, ServeRAID adapters, tape drives, and UPS devices.
- **Software** The event types displayed under the Software node correspond to software packages known to send SNMP traps such as BrightStor Arcserve, Veritas Backup Exec, and IBM Director.

Note: When using these tables, consider the following information:

- The "Event type" column identifies the name of the event.
- The "Description" column provides a description of the event type.
- The "Severity" column identifies the severity of the event.
- The "Extended attributes" column for these traps are the community names and the variable bindings.
- The events in the following table are displayed under SNMP.iso.org.dod.internet.snmpV2.snmpModules.snmpMIB.snmpMIBObjects.snmpTraps

Table 28. SNMP events

Event type	Description	Severity	Extended attributes
Authentication failure	The SNMP entity has received a protocol message that is not properly authenticated. Typically, SNMP entities might be capable of generating this trap; the snmpEnableAuthenTraps object indicates whether this trap is generated.	Unknown	The community name and any of the variable bindings that come with the trap.
ColdStart	The SNMP entity supporting a notification originator application, is reinitializing itself and the configuration might have been altered.	Unknown	The community name and any of the variable bindings that come with the trap.
LinkDown	The SNMP entity, acting in an agent role, has detected that the ifOperStatus object for one of its communication links is about to enter the down state from another state (but not from the notPresent state). This other state is indicated by the included value of ifOperStatus.	Unknown	The community name and any of the variable bindings that come with the trap.
LinkUp	The SNMP entity, acting in an agent role, has detected that the ifOperStatus object for one of its communication links is about to enter the down state from another state (but not into the notPresent state). This other state is indicated by the included value of ifOperStatus.	Unknown	The community name and any of the variable bindings that come with the trap.
WarmStart	The SNMP entity, supporting a notification originator application, is reinitializing itself such that its configuration is unaltered.	Unknown	The community name and any of the variable bindings that come with the trap.

Chapter 11. Software Rejuvenation events

Software Rejuvenation events are displayed in the event log for a specific managed system. You can use an event action plan for software rejuvenation events by specifying the events in the Event Action Plan Builder when creating event filters. For more information on Software Rejuvenation, see the *IBM Director 4.20 Systems Management Guide*.

Note: When using these tables, consider the following information:

- The "Tree node" column identifies the tree node in which the event is displayed.
- The "Event type" column identifies the name of the event.
- The "Description" column provides a description of the event type.
- The "Severity" column identifies the severity of the event.
- The "Resolution or alert" column identifies whether the event is an alert or a resolution.
- The "Generated by OS or by IBM Director" column identifies if the event is generated by IBM Director or by the operating system of the system being monitored.

Prediction

The Software Rejuvenation events are for creating prediction events.

Table 29. Software Rejuvenation prediction

Tree node	Event type	Description	Severity	Generated by OS or IBM Director
1	Linux Resource			
2	Breach Limit	100% of the available resource have been used.	Critical	IBM Director

Table 29. Software Rejuvenation prediction (continued)

Tree node	Event type	Description	Severity	Generated by OS or IBM Director
2	Exhaustion	The percentage of resources used has exceeded the automatically determined notify level as displayed in the Software Rejuvenation Trend Viewer.	Critical	IBM Director
1	Reconfigured	Prediction was reconfigured from a management server.	Harmless	IBM Director
1	Windows Resource	·		
2	Breach Limit	100% of the available resources have been used.	Critical	IBM Director
2	Exhaustion	The percentage of resources used has exceeded the automatically determined Notify Level as displayed in the Software Rejuvenation Trend Viewer.	Harmless	IBM Director

Schedule events

When the Scheduler is used to schedule software rejuvenation events or when prediction automatically schedules a rejuvenation, the following events might occur on managed systems that are running a Linux operating system.

Table 30. Software Rejuvenation - schedule events

Tree node	Event type	Description	Severity	Generated by OS or by IBM Director
1	Linux Daemon			
2	Cancelled			
3	Disabled	Rejuvenation Logic was not enabled in Rejuvenation Options.	Harmless	IBM Director
3	Minimum Rejuvenation Interval	Number of minimum rejuvenation interval days has not elapsed since the last rejuvenation.	Harmless	IBM Director
3	Node State Invalid	IBM Director Agent was inactive.	Harmless	IBM Director
3	Restricted	The day was restricted in the schedule filter but not ignored in the Prediction Configuration wizard.	Harmless	IBM Director
2	Deleted	Schedule was deleted on the Software Rejuvenation calendar.	Harmless	IBM Director
2	Failed	Scheduled software rejuvenation has failed.	Harmless	IBM Director
2	Scheduled	Software rejuvenation has been successfully scheduled.	Harmless	IBM Director
2	Succeeded	Scheduled rejuvenation was successful.	Harmless	IBM Director
1	Linux Server	,		
2	Cancelled	Rejuvenation was cancelled.	Harmless	IBM Director

Table 30. Software Rejuvenation - schedule events (continued)

Tree node	Event type	Description	Severity	Generated by OS or by IBM Director
3	Missed	Scheduled rejuvenation time was earlier than the current time.	Harmless	IBM Director
3	Minimum Rejuvenation Interval	The minimum number of rejuvenation days has not elapsed since the last rejuvenation.	Harmless	IBM Director
3	Missed	IBM Director Agent was inactive.	Harmless	IBM Director
3	Node State Invalid			
3	Restricted	The day was restricted in the schedule filter but not ignored in the Prediction Configuration wizard.	Harmless	IBM Director
2	Deleted	Schedule was deleted on the Software Rejuvenation calendar.	Harmless	IBM Director
2	Failed	Scheduled rejuvenation has failed.	Harmless	IBM Director
2	Scheduled	Rejuvenation has been successfully scheduled.	Harmless	IBM Director
2	Succeeded	Scheduled rejuvenation was successful.	Harmless	IBM Director
1	Windows Cluster Server			
2	Cancelled			
3	Minimum Rejuvenation Interval	The number of Minimum Rejuvenation Options has not elapsed since the last rejuvenation.	Harmless	IBM Director
3	Missed	Scheduled rejuvenation time was earlier than the current time.	Harmless	IBM Director
3	No Available Peers	No other cluster members were available.	Harmless	IBM Director

Table 30. Software Rejuvenation - schedule events (continued)

Tree node	Event type	Description	Severity	Generated by OS or by IBM Director
3	Node State Invalid	The IBM Director Agent was inactive.	Harmless	IBM Director
3	Peer State Invalid	Another cluster member was available, but IBM Director Agent was inactive.	Harmless	IBM Director
2	Deleted		Harmless	IBM Director
2	Failed		Harmless	IBM Director
2	Scheduled		Harmless	IBM Director
2	Succeeded		Harmless	IBM Director
1	Windows Service		Harmless	IBM Director
2	Cancelled		Harmless	IBM Director
3	Minimum Rejuvenation Interval	The minimum number of rejuvenation interval days has not elapsed since the last rejuvenation.	Harmless	IBM Director
3	Missed	Scheduled rejuvenation time was earlier than the current time.	Harmless	IBM Director
3	No Available Peers	No other cluster members were available.	Harmless	IBM Director
3	Node State Invalid	IBM Director Agent was inactive.	Harmless	IBM Director
3	Peer State Invalid	Another cluster member was available but IBM Director Agent was inactive.	Harmless	IBM Director
2	Deleted		Harmless	IBM Director
2	Failed		Harmless	IBM Director
2	Scheduled		Harmless	IBM Director
2	Succeeded		Harmless	IBM Director
1	Windows Server		Harmless	IBM Director

Table 30. Software Rejuvenation - schedule events (continued)

Tree node	Event type	Description	Severity	Generated by OS or by IBM Director
2	Cancelled	The schedule was cancelled.	Harmless	IBM Director
3	Disabled	The rejuvenation logic was not enabled in rejuvenation options.	Harmless	IBM Director
3	Minimum Rejuvenation Interval	The number of minimum rejuvenation interval days specified in Rejuvenation Options has not elapsed since the last rejuvenation.	Harmless	IBM Director
3	Missed	Scheduled rejuvenation time was earlier than the current time.	Harmless	IBM Director
3	No Available Peers	No other cluster members were available.	Harmless	IBM Director
3	Node State Invalid	IBM Director Agent was inactive.	Harmless	IBM Director
3	Peer State Invalid	Another cluster member was available but IBM Director Agent was inactive.	Harmless	IBM Director
3	Restricted	Day was restricted in the Schedule Filter and the schedule, due to a predicted exhaustion, was not selected to be ignored in the options for automatic scheduling in the Prediction Configuration wizard.	Harmless	IBM Director
2	Deleted			
2	Failed			
2	Scheduled			
2	Succeeded			
1	Windows Service			
2	Cancelled	Schedule was cancelled.	Harmless	IBM Director

Table 30. Software Rejuvenation - schedule events (continued)

Tree node	Event type	Description	Severity	Generated by OS or by IBM Director
3	Disabled	Number of minimum rejuvenation options has not elapsed since the last rejuvenation.	Harmless	IBM Director
3	Minimum Rejuvenation Interval	Scheduled rejuvenation time was earlier than the current time.	Harmless	IBM Director
3	Missed	No other cluster members were available.	Harmless	IBM Director
3	Node State Invalid	IBM Director Agent was inactive.	Harmless	IBM Director
3	Restricted	Another cluster member was available but IBM Director Agent was inactive.	Harmless	IBM Director
2	Deleted	Number of minimum rejuvenation options had not elapsed since the last rejuvenation.	Harmless	IBM Director

Chapter 12. Storage (ServeRAID) events

The events under the Storage node in the Event Filter Builder are sent by the IBM ServeRAID Agent on all operating systems supported by IBM Director. The events are sent to notify IBM Director Server of state changes in the ServeRAID subsystem that are being reported by a supported ServeRAID adapter or an integrated SCSI controller with RAID capabilities. There is no relationship between the RAID events and the Hardware Status and System Health features of IBM Director.

Those features use the information provided by the CIM.Director Agent Events.ServeRAID Health events documented in Table 14 on page 66. On managed systems running the Windows operating system, both types of events are issued. Specifically, there is an event type Storage.* that reports the details of the state change. There will be a CIM.Director Agent Events.ServeRAID Overall Health event sent that reports the status of the overall RAID subsystem in light of the state change. Also, there will be a granular event type CIM.Director Agent Events.ServeRAID Health. The severity of the CIM.Director Agent Events.ServeRAID Overall Health event determines the severity level of the system in Hardware Status. The CIM.Director Agent Events.ServeRAID Health events provide a history of the RAID subsystem in the Hardware Status task when you select the ServeRAID node in this task.

There is additional information about the events and the ServeRAID adapter in the following sections:

- Appendix A, "SNMP information," on page 124.
- Appendix C, "IBM Director Agent events found in the event log," on page 209.
- Table 14 on page 66.

Chapter 13. System Availability events

You can use an event action plan for system availability events by specifying the events in the Event Action Plan Builder when creating event filters. For more information on System Availability, see the *IBM Director 4.20* Systems Management Guide.

Note: When using these tables, consider the following information:

- The "Tree node" column identifies the tree node in which the event is displayed.
- The "Event type" column identifies the name of the event.
- The "Description" column provides a description of the event type.
- The "Severity" column identifies the severity of the event.
- The "Resolution or alert" column identifies whether the event is an alert or a resolution.
- The "Generated by OS or by IBM Director" column identifies if the event is generated by IBM Director or by the operating system of the system being monitored.

Table 31. System availability events

Tree node	Event type	Description	Severity	Generated by OS or IBM Director
1	Problematic System	A problematic system has been detected.	Critical	IBM Director

Appendix A. SNMP information

IBM Director Agent gathers system information and reads it in an SNMP format. The following information provides the events that IBM Director Agent sends, a short description of the event, and the variable binding details.

Note: When using these tables, consider the following information:

- The "Event attribute" column contains the object identifier (OID) of the trap, followed by the variable bindings of the trap.
- The "Value" column lists the OIDs of the variable bindings.
- The "Syntax" column identifies the data type of the variable bindings.
- The "Description" column provides the descriptions of the variable bindings. In the case of the description variable binding, the value of the description is provided in quotation marks.

iBMPSGTemperatureEvent

This event occurs when the state of a system temperature sensor changes with respect to a manufacturer-defined or user-defined threshold. The MIB file for this event is umsevent.MIB. The access is read-write and the status is mandatory. The TRAP-TYPE = 2, the enterprise is director, the enterprise OID=1.3.6.1.4.1.2.6.159.

Table 32. iBMPSGTemperatureEvent

Event attribute	Value	Syntax	Description
iBMPSGTemperatureEvent OID	1.3.6.1.4.1.2.6.159.1.1.0.2		SNMP v1 standard OID defined in enterprise 'director'
iBMPSGTemperatureEventIdentifier	1.3.6.1.4.1.2.6.159.1.1.0.2.1	String	Internal ID for this event type
iBMPSGTemperatureEventSourceObjectPath	1.3.6.1.4.1.2.6.159.1.1.0.2.2	String	CIM device ID value for the monitored temperature sensor instance

Table 32. iBMPSGTemperatureEvent (continued)

Event attribute	Value	Syntax	Description
iBMPSGTemperatureEventTargetObjectPath	1.3.6.1.4.1.2.6.159.1.1.0.2.3	String	CIM device ID value for the monitored temperature sensor instance
iBMPSGTemperatureEventSeverity	1.3.6.1.4.1.2.6.159.1.1.0.2.4	Uint16	2 = Critical: The temperature has exceeded a user-defined or manufacturer-defined critical level threshold. 1 = Warning: The temperature has exceeded a user-defined or manufacturer-defined warning-level threshold. 0 = Normal: The temperature has returned to its normal value.
iBMPSGTemperatureEventDescription	1.3.6.1.4.1.2.6.159.1.1.0.2.5	String	Critical = "Temperature Sensor %d exceeded the manufacturer/user defined threshold of %d Celsius/Fahrenheit. The current value is %d Celsius/Fahrenheit." Warning = "Temperature Sensor %d exceeded the manufacturer/user defined threshold of %d Celsius/Fahrenheit. The current value is %d Celsius/Fahrenheit." Normal = "Temperature Sensor %d reports normal."

Table 32. iBMPSGTemperatureEvent (continued)

Event attribute	Value	Syntax	Description
iBMPSGTemperatureEventTimeStamp	1.3.6.1.4.1.2.6.159.1.1.0.2.6	DateTime	The date and time when the state change occurred for the component. The Greenwich Mean Time (GMT) standard timestamp is used. For example: 20030416155614.000000-240.

iBMVoltageEvent

This event occurs when the state of a system voltage sensor changes with respect to a manufacturer-defined threshold. The MIB file for this event is umsevent.mib. The access is read-write and the status is mandatory. The TRAP-TYPE = 3, the enterprise is director, the enterprise OID=1.3.6.1.4.1.2.6.159.

Table 33. iBMPSGVoltageEvent

Event attribute	Value	Syntax	Description
iBMPSGVoltageEvent OID	1.3.6.1.4.1.2.6.159.1.1.0.3		SNMP v1 standard OID defined in enterprise 'director'
iBMPSGVoltageEventIdentifier	1.3.6.1.4.1.2.6.159.1.1.0.3.1	String	Internal ID for this event type
iBMPSGVoltageEventSourceObjectPath	1.3.6.1.4.1.2.6.159.1.1.0.3.2	String	CIM device ID value for the monitored voltage sensor instance
iBMPSGVoltageEventTargetObjectPath	1.3.6.1.4.1.2.6.159.1.1.0.3.3	String	CIM device ID value for the monitored voltage sensor instance
iBMPSGVoltageEventSeverity	1.3.6.1.4.1.2.6.159.1.1.0.3.4	Uint16	2 = Critical: The voltage has exceeded a manufacturer-defined critical threshold. 0 = Normal: The voltage has returned to its normal value.

Table 33. iBMPSGVoltageEvent (continued)

Event attribute	Value	Syntax	Description
iBMPSGVoltageEventDescription	1.3.6.1.4.1.2.6.159.1.1.0.3.5	String	Critical = "Voltage Sensor %d exceeded/fell below threshold of %.2f Volts. The current value is %.2f Volts." Normal = "Voltage Sensor %d reports normal."
iBMPSGVoltageEventTimeStamp	1.3.6.1.4.1.2.6.159.1.1.0.3.6	Datetime	The date and time when the state change occurred for the component. The GMT-standard timestamp is used. For example: 20030416155614.000000-240.

iBMPSGChassisEvent

This event occurs when the state of a system chassis changes. The MIB file for this event is umsevent.mib. The access is read-write and the status is mandatory. The TRAP-TYPE = 4, the enterprise is director, the enterprise OID=1.3.6.1.4.1.2.6.159.

Table 34. iBMPSGChassisEvent

Event attribute	Value	Syntax	Description
iBMPSGChassisEvent OID	1.3.6.1.4.1.2.6.159.1.1.0.4		SNMP v1 standard OID defined in enterprise 'director'
iBMPSGChassisEventIdentifier	1.3.6.1.4.1.2.6.159.1.1.0.4.1	String	Internal ID for this event type
iBMPSGChassisEventSourceObjectPath	1.3.6.1.4.1.2.6.159.1.1.0.4.2	String	CIM device ID value for the system whose intrusion state is being monitored.
iBMPSGChassisEventTargetObjectPath	1.3.6.1.4.1.2.6.159.1.1.0.4.3	String	CIM device ID value for the system whose intrusion state is being monitored.

Table 34. iBMPSGChassisEvent (continued)

Event attribute	Value	Syntax	Description
iBMPSGChassisEventSeverity	1.3.6.1.4.1.2.6.159.1.1.0.4.4	Uint 16	2 = Critical: The system cover has been removed. 0 = Normal: The system cover has been replaced.
iBMPSGChassisEventDescription	1.3.6.1.4.1.2.6.159.1.1.0.4.5	String	Critical = "System Enclosure Sensor reported intrusion detection." Normal = "System Enclosure Sensor reports normal."
iBMPSGChassisEventTimeStamp	1.3.6.1.4.1.2.6.159.1.1.0.4.6	Datetime	The date and time when the state change occurred for the component. The GMT-standard timestamp is used. For example: 20030416155614.000000-240.

iBMPSGFanEvent

This event occurs when the state of a system fan has changed with respect to manufacturer-defined Rotation per minute (RPM) values. The MIB file for this event is umsevent.mib. The access is read-write and the status is mandatory. The TRAP-TYPE = 5, the enterprise is director, the enterprise OID=1.3.6.1.4.1.2.6.159.

Table 35. iBMPSGFanEvent

Event attribute	Value	Syntax	Description
iBMPSGFanEvent OID	1.3.6.1.4.1.2.6.159.1.1.0.5		SNMP v1 standard OID defined in enterprise 'director'
iBMPSGFanEventIdentifier	1.3.6.1.4.1.2.6.159.1.1.0.5.1	String	Internal ID for this event type

Table 35. iBMPSGFanEvent (continued)

Event attribute	Value	Syntax	Description
iBMPSGFanEventSourceObjectPath	1.3.6.1.4.1.2.6.159.1.1.0.5.2	String	CIM device ID value for the monitored fan sensor instance
iBMPSGFanEventTargetObjectPath	1.3.6.1.4.1.2.6.159.1.1.0.5.3	String	CIM device ID value for the monitored fan sensor instance
iBMPSGFanEventSeverity	1.3.6.1.4.1.2.6.159.1.1.0.5.4	Uint16	2 = Critical: The fan fell below a critical threshold. 1 = Warning: The fan fell below a warning level threshold. 0 = Normal: The fan RPMs returned to normal levels.
iBMPSGFanEventDescription	1.3.6.1.4.1.2.6.159.1.1.0.5.5	String	Critical = "Fan Sensor %d fell below threshold of %d RPM. The current value is %d RPM." Warning = "Fan Sensor %d fell below threshold of %d. The current value is %d RPM." Normal = "Fan Sensor reports normal."
iBMPSGFanEventTimeStamp	1.3.6.1.4.1.2.6.159.1.1.0.5.6	Datetime	The date and time when the state change occurred for the component. The GMT-standard timestamp is used. For example: 20030416155614.000000-240.

iBMPSGProcessorEvent (reserved for later use)

This event is a reserved trap type. The MIB file for this event is umsevent.mib. The access is read-write and the status is mandatory. The TRAP-TYPE = 6, the enterprise is director, the enterprise OID=1.3.6.1.4.1.2.6.159.

Table 36. iBMPSGProcessorEvent

Event attribute	Value	Syntax	Description
iBMPSGProcessorEvent OID	1.3.6.1.4.1.2.6.159.1.1.0.6		
iBMPSGProcessorEventIdentifier	1.3.6.1.4.1.2.6.159.1.1.0.6.1	String	
iBMPSGProcessorEventSourceObjectPath	1.3.6.1.4.1.2.6.159.1.1.0.6.2	String	
iBMPSGProcessorEventTargetObjectPath	1.3.6.1.4.1.2.6.159.1.1.0.6.3	String	
iBMPSGProcessorEventSeverity	1.3.6.1.4.1.2.6.159.1.1.0.6.4	Uint16	
iBMPSGProcessorEventDescription	1.3.6.1.4.1.2.6.159.1.1.0.6.5	String	
iBMPSGProcessorEventTimeStamp	1.3.6.1.4.1.2.6.159.1.1.0.6.6	Datetime	

iBMPSGStorageEvent

This event occurs when the state of system hard disk drive space changes with respect to user-defined levels of hard disk drive space remaining. By default, the warning level is 5% remaining and critical level is 3% remaining. The MIB file for this event is umsevent.mib. The access is read-write and the status is mandatory. The TRAP-TYPE = 7, the enterprise is director, the enterprise OID=1.3.6.1.4.1.2.6.159.

Table 37. iBMPSGStorageEvent

Event attribute	Value	Syntax	Description
iBMPSGStorageEvent OID	1.3.6.1.4.1.2.6.159.1.1.0.7		SNMP v1 standard OID defined in enterprise 'director'
iBMPSGStorageEventIdentifier	1.3.6.1.4.1.2.6.159.1.1.0.7.1	String	Internal ID for this event type
iBMPSGStorageEventSourceObject Path	1.3.6.1.4.1.2.6.159.1.1.0.7.2	String	CIM device ID value for the monitored logical disk drive instance

Table 37. iBMPSGStorageEvent (continued)

Event attribute	Value	Syntax	Description
iBMPSGStorageEventTargetObject Path	1.3.6.1.4.1.2.6.159.1.1.0.7.3	String	CIM device ID value for the monitored logical disk drive instance
iBMPSGStorageEventSeverity	1.3.6.1.4.1.2.6.159.1.1.0.7.4	Uint16	2 = Critical: The remaining disk space fell below a critical threshold. 1= Warning: The remaining disk space fell below a warning level threshold. 0 = Normal: The remaining disk space returned to normal levels.
iBMPSGStorageEventDescription	1.3.6.1.4.1.2.6.159.1.1.0.7.5	String	Critical = "Logical drive %s fell below threshold of %0.2f MB. The current value is %0.2f MB." Warning = "Logical drive %s fell below threshold of %0.2f MB. The current value is %0.2f MB." Normal= "Logical drive %s free space is normal. The current value is %0.2f MB."
iBMPSGStorageEventTimeStamp	1.3.6.1.4.1.2.6.159.1.1.0.7.6	Datetime	The date and time when the state change occurred for the component. The GMT-standard timestamp is used. For example: 20030416155614.000000-240.

iBMPSGAssetEvent (reserved for later use)

This event is a reserved trap type. The MIB file for this event is umsevent.mib. The access is read-write and the status is mandatory. The TRAP-TYPE = 8, the enterprise is director, the enterprise OID=1.3.6.1.4.1.2.6.159.

Table 38. iBMPSGAssetEvent

Event attribute	Value	Syntax	Description
iBMPSGAssetEvent OID	1.3.6.1.4.1.2.6.159.1.1.0.8.1		
iBMPSGAssetEvent.SourceObjectPath	1.3.6.1.4.1.2.6.159.1.1.0.8.2	String	
iBMPSGAssetEventTargetObjectPath	1.3.6.1.4.1.2.6.159.1.1.0.8.3	String	
iBMPSGAssetEventSeverity	1.3.6.1.4.1.2.6.159.1.1.0.8.4	Uint16	
iBMPSGAssetEventDescription	1.3.6.1.4.1.2.6.159.1.1.0.8.5	String	
iBMPSGAssetEventTimeStamp	1.3.6.1.4.1.2.6.159.1.1.0.8.6	Datetime	

iBMSMARTEvent

This event occurs when the state of an IDE or SCSI hard disk drive that complies with the self-monitoring, analysis, and reporting technology (SMART) changes with respect to its availability. The MIB file for this event is umsevent.mib. The access is read-write and the status is mandatory. The TRAP-TYPE = 9, the enterprise is director, the enterprise OID=1.3.6.1.4.1.2.6.159.

Table 39. iBMPSGSMARTEvent

Event attribute	Value	Syntax	Description
iBMPSGSMARTEvent OID	1.3.6.1.4.1.2.6.159.1.1.0.9		SNMP v1 standard OID defined in enterprise 'director'
iBMPSGSMARTEventIdentifier	1.3.6.1.4.1.2.6.159.1.1.0.9.1	String	Internal ID for this event type
iBMPSGSMARTEventSourceObjectPath	1.3.6.1.4.1.2.6.159.1.1.0.9.2	String	CIM device ID value for the monitored physical hard disk drive instance
iBMPSGSMARTEventTargetObjectPath	1.3.6.1.4.1.2.6.159.1.1.0.9.3	String	CIM device ID value for the monitored physical hard disk drive instance

Table 39. iBMPSGSMARTEvent (continued)

Event attribute	Value	Syntax	Description
iBMPSGSMARTEventSeverity	1.3.6.1.4.1.2.6.159.1.1.0.9.4	Uint16	2 = Critical: The hard disk drive is experiencing an imminent failure. 0 = Normal: The hard disk drive has been recovered.
iBMPSGSMARTEventDescription	1.3.6.1.4.1.2.6.159.1.1.0.9.5	String	Critical = "IDE/SCSI device identified as physical drive %i is predicting an imminent failure." Normal = "IDE/SCSI device identified as physical drive %i is not predicting a failure."
iBMPSGSMARTEventTimeStamp	1.3.6.1.4.1.2.6.159.1.1.0.9.6	Datetime	The date and time when the state change occurred for the component. The GMT-standard timestamp is used. For example: 20030416155614.000000-240.

iBMPSGPOSTEvent (reserved for later use)

This event is a reserved trap type. The MIB file for this event is umsevent.mib. The access is read-write and the status is mandatory. The TRAP-TYPE = 10, the enterprise is director, the enterprise OID=1.3.6.1.4.1.2.6.159.

Table 40. iBMPSGPOSTEvent (reserved for later use)

Event attribute	Value	Syntax	Description
iBMPOSTEventIdentifier OID	1.3.6.1.4.1.2.6.159.1.1.0.10		
iBMPSGPOSTEventIdentifier	1.3.6.1.4.1.2.6.159.1.1.0.10.1	String	
iBMPSGPOSTEventSourceObjectPath	1.3.6.1.4.1.2.6.159.1.1.0.10.2	String	
iBMPSGPOSTEventTargetObjectPath	1.3.6.1.4.1.2.6.159.1.1.0.10.3	String	
iBMPSGPOSTEventSeverity	1.3.6.1.4.1.2.6.159.1.1.0.10.4	Uint16	
iBMPSGPOSTEventDescription	1.3.6.1.4.1.2.6.159.1.1.0.10.5	String	
iBMPSGPOSTEventTimeStamp	1.3.6.1.4.1.2.6.159.1.1.0.10.6	Datetime	

iBMPSGConfigurationChangeEvent (reserved for later use)

This event is a reserved trap type. The MIB file for this event is umsevent.mib. The access is read-write and the status is mandatory. The TRAP-TYPE = 11, the enterprise is director, the enterprise OID=1.3.6.1.4.1.2.6.159.

Table 41. iBMPSGConfigurationChangeEvent (reserved for later use)

Event attribute	Value	Syntax	Description
iBMPSGConfigurationChangeEventEvent OID	1.3.6.1.4.1.2.6.159.1.1.0.11		
iBMPSGConfigurationChangeEvent Identifier	1.3.6.1.4.1.2.6.159.1.1.0.11.1	String	
iBMPSGConfigurationChangeEventSourceObjectPath	1.3.6.1.4.1.2.6.159.1.1.0.11.2	String	
iBMPSGConfigurationChangeEventTargetObjectPath	1.3.6.1.4.1.2.6.159.1.1.0.11.3	String	
iBMPSGConfigurationChangeEventEventSeverity	1.3.6.1.4.1.2.6.159.1.1.0.11.4	Uint16	
iBMPSGConfigurationChangeEventEventdescription	1.3.6.1.4.1.2.6.159.1.1.0.11.5	String	
iBMPSGConfigurationChangeEventTimeStamp	1.3.6.1.4.1.2.6.159.1.1.0.11.6	Datetime	

iBMPSGLANLeashEvent

This event occurs when the state of the system LAN connectivity changes with respect to the physical

connection between Alert on LAN-capable NICs and the LAN. The MIB file for this event is umsevent.mib. The access is read-write and the status is mandatory. The TRAP-TYPE = 12, the enterprise is director, the enterprise OID=1.3.6.1.4.1.2.6.159.

Note: This event is sent by IBM Director Agent 3.1.x and earlier versions that are installed on managed systems with Alert on LAN-capable NICs.

Table 42. iBMPSGLANLeashEvent

Event attribute	Value	Syntax	Description
iBMPSGLANLeashEvent OID	1.3.6.1.4.1.2.6.159.1.1.0.12	String	SNMP v1 standard OID defined in enterprise 'director'
iBMPSGLANLeashEventIdentifier	1.3.6.1.4.1.2.6.159.1.1.0.12.1	String	Internal ID for this event type
iBMPSGLANLeashEventSourceObjectPath	1.3.6.1.4.1.2.6.159.1.1.0.12.2	String	CIM device ID value for the monitored system
iBMPSGLANLeashEventTargetObjectPath	1.3.6.1.4.1.2.6.159.1.1.0.12.3	String	CIM device ID value for the monitored system
iBMPSGLANLeashEventSeverity	1.3.6.1.4.1.2.6.159.1.1.0.12.4	Uint16	2 = Critical: The system has been disconnected from the network. 0 = Normal: The system is connected to the network.
iBMPSGLANLeashEventDescription	1.3.6.1.4.1.2.6.159.1.1.0.12.5	String	Critical = "The computer is disconnected from the network." Normal = "The computer is connected to the network."

Table 42. iBMPSGLANLeashEvent (continued)

Event attribute	Value	Syntax	Description
iBMPSGLANLeashEventTimeStamp	1.3.6.1.4.1.2.6.159.1.1.0.12.6	Datetime	The date and time when the state change occurred for the component. The GMT-standard timestamp is used. For example: 20030416155614.000000 -240.

iBMPSGLeaseExpirationEvent

This event occurs when the system lease expiration date has been reached with respect to the value configured for the date in the Asset ID task. The MIB file for this event is umsevent.mib. The access is read-write and the status is mandatory. The TRAP-TYPE = 13, the enterprise is director, the enterprise OID=1.3.6.1.4.1.2.6.159.

Table 43. iBMPSGLeashExpirationEvent

Event attribute	Value	Syntax	Description
iBMPSGLeaseExpirationEvent OID	1.3.6.1.4.1.2.6.159.1.1.0.13		SNMP v1 standard OID defined in enterprise 'director'
iBMPSGLeaseExpirationEvent.dentifier	1.3.6.1.4.1.2.6.159.1.1.0.13.1	String	Internal ID for this event type
iBMPSGLeaseExpirationEventSourceObjectPath	1.3.6.1.4.1.2.6.159.1.1.0.13.2	String	CIM device ID value for the system whose lease has expired.
iBMPSGLeaseExpirationEventTargetObjectPath	1.3.6.1.4.1.2.6.159.1.1.0.13.3	String	CIM device ID value for the system whose lease has expired.
iBMPSGLeaseExpirationEventSeverity	1.3.6.1.4.1.2.6.159.1.1.0.13.4	Uint16	1 = Warning: The system lease has expired. 0 = Normal

Table 43. iBMPSGLeashExpirationEvent (continued)

Event attribute	Value	Syntax	Description
iBMPSGLeaseExpirationEvent.Description	1.3.6.1.4.1.2.6.159.1.1.0.13.5	String	Warning = "The lease on %s expired. It expired on %s." Normal = "The lease on %s is normal. It will expire on %s."
iBMPSGLeaseExpirationEventTimeStamp	1.3.6.1.4.1.2.6.159.1.1.0.13.6	Datetime	The date and time when the state change occurred for the component. The GMT-standard timestamp is used. For example: 20030416155614.000000-240.

iBMPSGWarrantyExpirationEvent

This event occurs when the system warranty expiration date has been reached with respect to the value configured for the date in the Asset ID task. The MIB file for this event is umsevent.mib. The access is read-write and the status is mandatory. The TRAP-TYPE = 14, the enterprise is director, the enterprise OID=1.3.6.1.4.1.2.6.159.

Table 44. iBMPSGWarrantyExpirationEvent

Event attribute	Value	Syntax	Description
iBMPSGWarrantyExpirationEvent OID	1.3.6.1.4.1.2.6.159.1.1.0.14	String	SNMP v1 standard OID defined in enterprise 'director'
iBMPSGWarrantyExpirationEventIdentifier	1.3.6.1.4.1.2.6.159.1.1.0.14.1	String	Internal ID for this event type
iBMPSGWarrantyExpirationEventSourceObject Path	1.3.6.1.4.1.2.6.159.1.1.0.14.2	String	CIM device ID value for the system whose warranty has expired.

Table 44. iBMPSGWarrantyExpirationEvent (continued)

Event attribute	Value	Syntax	Description
iBMPSGWarrantyExpirationEventTargetObject Path	1.3.6.1.4.1.2.6.159.1.1.0.14.3	String	CIM device ID value for the system whose warranty has expired.
iBMPSGWarrantyExpirationEventSeverity	1.3.6.1.4.1.2.6.159.1.1.0.14.4	Uint16	1= Warning, 0 = Normal
iBMPSGWarrantyExpirationEventDescription	1.3.6.1.4.1.2.6.159.1.1.0.14.5	String	Warning = "The warranty on %s has expired. It expired on %s." Normal = "The warranty on %s is normal. It will expire on %s."
iBMPSGWarrantyExpirationEventTimeStamp	1.3.6.1.4.1.2.6.159.1.1.0.14.6	Datetime	The date and time when the state change occurred for the component. The GMT-standard timestamp is used. For example: 20030416155614. 000000-240.

iBMPSGRedundantNetworkAdapterEvent

This event occurs when the state of a system NIC changes state with respect to redundancy. There are certain limitations of the NIC that cannot be compensated for between a switchover and a switch back. The MIB file for this event is umsevent.mib. The access is read-write and the status is mandatory. The TRAP-TYPE = 15, the enterprise is director, the enterprise OID=1.3.6.1.4.1.2.6.159.

Table 45. iBMPSGRedundantNetworkAdapterEvent

Event attribute	Value	Syntax	Description
iBMPSGRedundantNetworkAdapterEvent OID	1.3.6.1.4.1.2.6.159.1.1.0.15		SNMP v1 standard OID defined in enterprise 'director'

Table 45. iBMPSGRedundantNetworkAdapterEvent (continued)

Event attribute	Value	Syntax	Description
iBMPSGRedundantNetworkAdapterEventIdentifier	1.3.6.1.4.1.2.6.159.1.1.0.15.1	String	Internal ID for this event type
iBMPSGRedundantNetworkAdapterEventSource ObjectPath	1.3.6.1.4.1.2.6.159.1.1.0.15.2	String	CIM device ID value for the source redundant NIC instance whose status has changed.
iBMPSGRedundantNetworkAdapterEventTargetObject Path	1.3.6.1.4.1.2.6.159.1.1.0.15.3	String	CIM device ID value for the NIC instance whose status has changed.
iBMPSGRedundantNetworkAdapterEventSeverity	1.3.6.1.4.1.2.6.159.1.1.0.15.4	Uint16	1 = Warning: A redundant NIC event occurred.
iBMPSGRedundantNetworkAdapterEventDescription	1.3.6.1.4.1.2.6.159.1.1.0.15.5	String	Warning = "A redundant NIC event occurred."
iBMPSGRedundantNetworkAdapterEventTimeStamp	1.3.6.1.4.1.2.6.159.1.1.0.15.6	Datetime	The date and time when the state change occurred for the component. The GMT-standard timestamp is used. For example: 20030416155614. 000000-240.

iBMPSGRedundantNetworkAdapterSwitchoverEvent

This event occurs in a teamed NIC configuration when the active NIC in the team fails over to the standby NIC. The MIB file for this event is umsevent.mib. The access is read-write and the status is mandatory. The TRAP-TYPE = 16, the enterprise is director, the enterprise OID=1.3.6.1.4.1.2.6.159.

Table 46. iBMPSGRedundantNetworkAdapterSwitchoverEvent

Event attribute	Value	Syntax	Description
iBMPSGRedundantNetworkAdapterSwitchoverEvent OID	1.3.6.1.4.1.2.6.159.1.1.0.16	String	SNMP v1 standard OID defined in enterprise 'director'
iBMPSGRedundantNetworkAdapterSwitchoverEvent Identifier	1.3.6.1.4.1.2.6.159.1.1.0.16.1	String	Internal ID for this event type
iBMPSGRedundantNetworkAdapterSwitchoverEvent SourceObjectPath	1.3.6.1.4.1.2.6.159.1.1.0.16.2	String	CIM device ID value for the monitored NIC instance
iBMPSGRedundantNetworkAdapterSwitchoverEvent TargetObjectPath	1.3.6.1.4.1.2.6.159.1.1.0.16.3	String	CIM device ID value for the monitored network adapter instance
iBMPSGRedundantNetworkAdapterSwitchoverEvent Severity	1.3.6.1.4.1.2.6.159.1.1.0.16.4	Uint16	1 = Warning: A failing NIC failed over to a redundant NIC.
iBMPSGRedundantNetworkAdapterSwitchoverEvent Description	1.3.6.1.4.1.2.6.159.1.1.0.16.5	String	Warning = "NIC in Port/PCI Slot %d has Switched Over"
iBMPSGRedundantNetworkAdapterSwitchoverEventTime Stamp	1.3.6.1.4.1.2.6.159.1.1.0.16.6	Datetime	The date and time when the state change occurred for the component. The GMT-standard timestamp is used. For example: 2003041615561 000000-240

iBMPSGRedundantNetworkAdapterSwitchbackEvent

This event occurs in a teamed NIC configuration when the primary NIC in the team is restored. The MIB file for this event is umsevent.mib. The access is read-write and the status is mandatory. The TRAP-TYPE = 17, the enterprise is director, the enterprise OID=1.3.6.1.4.1.2.6.159.

Table 47. iBMPSGRedundantNetworkAdapterSwitchbackEvent

Event attribute	Value	Syntax	Description
iBMPSGRedundantNetworkAdapterSwitchbackEvent	1.3.6.1.4.1.2.6.159.1.1.0.17	String	SNMP v1 standard OID defined in enterprise 'director'
iBMPSGRedundantNetworkAdapterSwitchbackEvent Identifier	1.3.6.1.4.1.2.6.159.1.1.0.17.1	String	Internal ID for this event type
iBMPSGRedundantNetworkAdapterSwitchbackEvent SourceObjectPath	1.3.6.1.4.1.2.6.159.1.1.0.17.2	String	CIM device ID value for the monitored NIC instance.
iBMPSGRedundantNetworkAdapterSwitchbackEvent TargetObjectPath	1.3.6.1.4.1.2.6.159.1.1.0.17.3	String	CIM device ID value for the monitored NIC instance.
iBMPSGRedundantNetworkAdapterSwitchbackEvent Severity	1.3.6.1.4.1.2.6.159.1.1.0.17.4	Uint16	1= Warning: The system NIC has recovered and switched back, reinstating redundancy.
iBMPSGRedundantNetworkAdapterSwitchback EventDescription	1.3.6.1.4.1.2.6.159.1.1.0.17.5	String	Warning = "NIC in Port/PCI Slot %d has Switched Back"

Table 47. iBMPSGRedundantNetworkAdapterSwitchbackEvent (continued)

Event attribute	Value	Syntax	Description
iBMPSGRedundantNetworkAdapterSwitchbackEvent TimeStamp	1.3.6.1.4.1.2.6.159.1.1.0.17.6	Datetime	The date and time when the state change occurred for the component. The GMT-standard timestamp is used. For example: 20030416155614 000000-240.

iBMPSGProcessorPFEvent

This event occurs when the state of a system processor changes with respect to availability. The MIB file for this event is umsevent.mib. The access is read-write and the status is mandatory. The TRAP-TYPE =18, the enterprise is director, the enterprise OID=1.3.6.1.4.1.2.6.159.

Table 48. iBMPSGProcessorPFEvent

Event attribute	Value	Syntax	Description
iBMPSGProcessorPFEvent OID	1.3.6.1.4.1.2.6.159.1.1.0.18		SNMP v1 standard OID defined in enterprise 'director'
iBMPSGProcessorPFEventIdentifier	1.3.6.1.4.1.2.6.159.1.1.0.18.1	String	Internal ID for this event type
iBMPSGProcessorPFEventSource ObjectPath	1.3.6.1.4.1.2.6.159.1.1.0.18.2	String	CIM device ID value for the monitored processor instance
iBMPSGProcessorPFEventTarget ObjectPath	1.3.6.1.4.1.2.6.159.1.1.0.18.3	String	CIM device ID value for the monitored processor instance

Table 48. iBMPSGProcessorPFEvent (continued)

Event attribute	Value	Syntax	Description
iBMPSGProcessorPFEventSeverity	1.3.6.1.4.1.2.6.159.1.1.0.18.4	Uint16	2 = Critical: The system processor is experiencing an imminent failure. 0 = Normal: The system processor has been restored.
iBMPSGProcessorPFEventDescription	1.3.6.1.4.1.2.6.159.1.1.0.18.5	String	Critical = "Processor device identified as processor in slot %d is predicting an imminent failure." Normal = "Processor device identified as processor in slot %d is not predicting a failure."
iBMPSGProcessorPFEventTimeStamp	1.3.6.1.4.1.2.6.159.1.1.0.18.6	Datetime	The date and time when the state change occurred for the component. The GMT-standard timestamp is used. For example: 20030416155614.000000-240.

iBMPSGMemoryPFEvent

This event occurs when a memory DIMM in a system changes with respect to availability. The MIB file for this event is umsevent.mib. The access is read-write and the status is mandatory. The TRAP-TYPE = 19, the enterprise is director, the enterprise OID=1.3.6.1.4.1.2.6.159.

Table 49. iBMPSGMemoryPFEvent

Event attribute	Value	Syntax	Description
iBMPSGMemoryPFEvent OID	1.3.6.1.4.1.2.6.159.1.1.0.19		SNMP v1 standard OID defined in enterprise 'director'

Table 49. iBMPSGMemoryPFEvent (continued)

Event attribute	Value	Syntax	Description
iBMPSGMemoryPFEventIdentifier	1.3.6.1.4.1.2.6.159.1.1.0.19.1	String	Internal ID for this event type
iBMPSGMemoryPFEventSource ObjectPath	1.3.6.1.4.1.2.6.159.1.1.0.19.2	String	CIM device ID value for the monitored memory DIMM.
iBMPSGMemoryPFEventTarget ObjectPath	1.3.6.1.4.1.2.6.159.1.1.0.19.3	String	CIM device ID value for the monitored memory DIMM.
iBMPSGMemoryPFEventSeverity	1.3.6.1.4.1.2.6.159.1.1.0.19.4	Uint16	2 = Critical: The memory device is predicting an imminent failure. 0 = Normal: The memory device is not predicting an imminent failure.
iBMPSGMemoryPFEvent Description	1.3.6.1.4.1.2.6.159.1.1.0.19.5	String	Critical = "Memory device identified as memory in bank %d is predicting an imminent failure." Normal = "Memory device identified as memory in bank %d is not predicting a failure."
iBMPSGMemoryPFEventTime Stamp	1.3.6.1.4.1.2.6.159.1.1.0.19.6	Datetime	The date and time when the state change occurred for the component. The GMT-standard timestamp is used. For example: 20030416155614.000000-240.

iBMPSGPFAEvent

This event occurs when the Remote Supervisor Adapter detects that a component in a system is about to fail. The MIB file for this event is umsevent.mib. The access is read-write and the status is mandatory. The TRAP-TYPE = 22, the enterprise is director, the enterprise OID=1.3.6.1.4.1.2.6.159.

Table 50. iBMPSGPFAEvent

Event attribute	Value	Syntax	Description
iBMPSGPFAEvent OID	1.3.6.1.4.1.2.6.159.1.1.0.22		SNMP v1 standard OID defined in enterprise 'director'
iBMPSGPFAEventIdentifier	1.3.6.1.4.1.2.6.159.1.1.0.22.1	String	Internal ID for this event type
iBMPSGPFAEventSourceObject Path	1.3.6.1.4.1.2.6.159.1.1.0.22.2	String	text string: System Management Processor PFA
iBMPSGPFAEventTargetObject Path	1.3.6.1.4.1.2.6.159.1.1.0.22.3	String	text string: System Management Processor PFA
iBMPSGPFAEventSeverity	1.3.6.1.4.1.2.6.159.1.1.0.22.4	Uint16	2 = Critical: The system is experiencing an imminent failure.
iBMPSGPFAEventDescription	1.3.6.1.4.1.2.6.159.1.1.0.22.5	String	Critical = "Predictive Failure Detected. Please check the system management processor error log for more information. This event must be cleared manually."
iBMPSGPFAEventTimeStamp	1.3.6.1.4.1.2.6.159.1.1.0.22.6	Datetime	The date and time when the state change occurred for the component. The GMT-standard timestamp is used. For example: 20030416155614.000000-240.

iBMPSGPowerSupplyEvent

This event occurs when the state of a system power supply changes with respect to availability. The MIB file for this event is umsevent.mib. The access is read-write and the status is mandatory. The TRAP-TYPE = 23, the enterprise is director, the enterprise OID=1.3.6.1.4.1.2.6.159.

Table 51. iBMPSGPowerSupplyEvent

Event attribute	Value	Syntax	Description
iBMPSGPowerSupplyEvent OID	1.3.6.1.4.1.2.6.159.1.1.0.23		SNMP v1 standard OID defined in enterprise 'director'
iBMPSGPowerSupplyEvent Identifier	1.3.6.1.4.1.2.6.159.1.1.0.23.1	String	Internal ID for this event type
iBMPSGPowerSupplyEvent SourceObjectPath	1.3.6.1.4.1.2.6.159.1.1.0.23.2	String	CIM device ID value for the monitored power supply instance
iBMPSGPowerSupplyEvent TargetObjectPath	1.3.6.1.4.1.2.6.159.1.1.0.23.3	String	CIM device ID value for the monitored power supply instance
iBMPSGPowerSupplyEvent Severity	1.3.6.1.4.1.2.6.159.1.1.0.23.4	Uint16	2 = Critical: A power supply in a system has failed. 1 = Warning: A power supply is experiencing an imminent failure. 0 = Normal: The power supply has been recovered.
iBMPSGPowerSupplyEvent Description	1.3.6.1.4.1.2.6.159.1.1.0.23.5	String	Critical = "PowerSupply device identified as PowerSupply %d reports critical state with possible loss of redundancy." Warning = "Power Supply device identified as PowerSupply %d has lost AC power and loss of standby power is imminent." Normal = "PowerSupply device identified as PowerSupply %d reports normal."

Table 51. iBMPSGPowerSupplyEvent (continued)

Event attribute	Value	Syntax	Description
iBMPSGPowerSupplyEvent TimeStamp	1.3.6.1.4.1.2.6.159.1.1.0.23.6	Datetime	The date and time when the state change occurred for the component. The GMT-standard timestamp is used. For example: 20030416155614.000000-240.

iBMPSGErrorLogEvent

This event occurs when the Remote Supervisor Adapter detects that its error log is 75% or 100% of its capacity. The MIB file for this event is umsevent.mib. The access is read-write and the status is mandatory. The TRAP-TYPE = 24, the enterprise is director, the enterprise OID=1.3.6.1.4.1.2.6.159.

Table 52. iBMPSGErrorLogEvent

Event attribute	Value	Syntax	Description
iBMPSGErrorLogEvent OID	1.3.6.1.4.1.2.6.159.1.1.0.24		SNMP v1 standard OID defined in enterprise 'director'
iBMPSGErrorLogEventIdentifier	1.3.6.1.4.1.2.6.159.1.1.0.24.1	String	Internal ID for this event type
iBMPSGErrorLogEventSource ObjectPath	1.3.6.1.4.1.2.6.159.1.1.0.24.2	String	text string: System Management Processor Log
iBMPSGErrorLogEventTarget ObjectPath	1.3.6.1.4.1.2.6.159.1.1.0.24.3	String	text string: System Management Processor Log
iBMPSGErrorLogEventSeverity	1.3.6.1.4.1.2.6.159.1.1.0.24.4	Uint16	1=Warning: The Remote Supervisor Adapter error log is 75% full. 2=Critical: The Remote Supervisor Adapter error log is 100% full.

Table 52. iBMPSGErrorLogEvent (continued)

Event attribute	Value	Syntax	Description
iBMPSGErrorLogEvent Description	1.3.6.1.4.1.2.6.159.1.1.0.24.5	String	Critical = "The system management processor error log is full. This event must be cleared manually." Warning = "The system management processor error log is 75% full. This event must be cleared manually."
iBMPSGErrorLogEventTime Stamp	1.3.6.1.4.1.2.6.159.1.1.0.24.6	Datetime	The date and time when the state change occurred for the component. The GMT-standard timestamp is used. For example: 20030416155614.000000-240.

iBMPSGRemoteLoginEvent

This event occurs when an end-user or application has logged into the Remote Supervisor Adapter. The MIB file for this event is umsevent.mib. The access is read-write and the status is mandatory. The TRAP-TYPE = 25, the enterprise is director, the enterprise OID=1.3.6.1.4.1.2.6.159.

Table 53. iBMPSGRemoteLoginEvent

Event attribute	Value	Severity	Description
iBMPSGRemoteLoginEvent OID	1.3.6.1.4.1.2.6.159.1.1.0.25		SNMP v1 standard OID defined in enterprise 'director'
iBMPSGRemoteLoginEventIdentifier	1.3.6.1.4.1.2.6.159.1.1.0.25.1	String	Internal ID for this event type
iBMPSGRemoteLoginEventSource ObjectPath	1.3.6.1.4.1.2.6.159.1.1.0.25.2	String	text string: System Management Processor Remote Login
iBMPSGRemoteLoginEventTarget ObjectPath	1.3.6.1.4.1.2.6.159.1.1.0.25.3	String	text string: System Management Processor Remote Login

Table 53. iBMPSGRemoteLoginEvent (continued)

Event attribute	Value	Severity	Description
iBMPSGRemoteLoginEventSeverity	1.3.6.1.4.1.2.6.159.1.1.0.25.4	Uint16	1 = Warning: A user or application has logged in remotely to the Remote Supervisor Adapter
iBMPSGRemoteLoginEvent Description	1.3.6.1.4.1.2.6.159.1.1.0.25.5	String	Warning = "The system management processor has been accessed via a remote login. This event must be cleared manually."
iBMPSGRemoteLoginEventTimeStamp	1.3.6.1.4.1.2.6.159.1.1.0.25.6	Datetime	The date and time when the state change occurred for the component. The GMT-standard timestamp is used. For example: 20030416155614.000000-240.

iBMPSGNetworkAdapterFailedEvent

This event occurs when a NIC in a system fails. The MIB file for this event is umsevent.mib. The access is read-write and the status is mandatory. The TRAP-TYPE = 27, the enterprise is director, the enterprise OID=1.3.6.1.4.1.2.6.159.

Table 54. iBMPSGNetworkAdapterFailedEvent

Event attribute	Value	Syntax	Description
iBMPSGNetworkAdapterFailedEvent OID	1.3.6.1.4.1.2.6.159.1.1.0.26		SNMP v1 standard OID defined in enterprise 'director'
iBMPSGNetworkAdapterFailedEventIdentifier	1.3.6.1.4.1.2.6.159.1.1.0.26.1	String	Internal ID for this event type
iBMPSGNetworkAdapterFailedEventSource ObjectPath	1.3.6.1.4.1.2.6.159.1.1.0.26.2	String	Standard CIM ObjectPath value for the monitored NIC instance

Table 54. iBMPSGNetworkAdapterFailedEvent (continued)

Event attribute	Value	Syntax	Description
iBMPSGNetworkAdapterFailedEventTarget ObjectPath	1.3.6.1.4.1.2.6.159.1.1.0.26.3	String	Standard CIM ObjectPath value for the monitored NIC instance
iBMPSGNetworkAdapterFailedEvent Severity	1.3.6.1.4.1.2.6.159.1.1.0.26.4	Uint16	2=Critical: The NIC referenced in the target object path has failed
iBMPSGNetworkAdapterFailedEvent Description	1.3.6.1.4.1.2.6.159.1.1.0.26.5	String	Critical= "The NIC in Port/PCI Slot %d has Failed"
iBMPSGNetworkAdapterFailedEvent TimeStamp	1.3.6.1.4.1.2.6.159.1.1.0.26.6	Datetime	The date and time when the state change occurred for the component. The GMT-standard timestamp is used. For example: 20030416155614.000000-240.
iBMPSGNetworkAdapterFailedEvent ComponentID	1.3.6.1.4.1.2.6.159.1.1.0.26.7	Uint16	The physical PCI slot number or the onboard port number of the NIC.

iBMPSGNetworkAdapterOfflineEvent

This event occurs when a NIC in a system goes offline. The MIB file for this event is umsevent.mib. The access is read-write and the status is mandatory. The TRAP-TYPE = 27, the enterprise is director, the enterprise OID=1.3.6.1.4.1.2.6.159.

Table 55. iBMPSGNetworkAdapterOfflineEvent

Event attribute	Value	Syntax	Description
iBMPSGNetworkAdapterOfflineEvent OID	1.3.6.1.4.1.2.6.159.1.1.0.27		SNMP v1 standard OID defined in enterprise 'director'

Table 55. iBMPSGNetworkAdapterOfflineEvent (continued)

Event attribute	Value	Syntax	Description
iBMPSGNetworkAdapterOfflineEvent Identifier	1.3.6.1.4.1.2.6.159.1.1.0.27.1	String	Internal ID for this event type
iBMPSGNetworkAdapterOfflineEvent SourceObjectPath	1.3.6.1.4.1.2.6.159.1.1.0.27.2	String	Standard CIM ObjectPath value for the monitored network adapter instance.
iBMPSGNetworkAdapterOfflineEvent TargetObjectPath	1.3.6.1.4.1.2.6.159.1.1.0.27.3	String	Standard CIM ObjectPath value for the monitored network adapter instance.
iBMPSGNetworkAdapterOfflineEvent Severity	1.3.6.1.4.1.2.6.159.1.1.0.27.4	Uint16	1 = Warning: The network adapter referenced in the target object path has gone offline.
iBMPSGNetworkAdapterOfflineEvent Description	1.3.6.1.4.1.2.6.159.1.1.0.27.5	String	Warning = "NIC in Port/PCI Slot %d is Offline"
iBMPSGNetworkAdapterOfflineEvent TimeStamp	1.3.6.1.4.1.2.6.159.1.1.0.27.6	Datetime	The date and time when the state change occurred for the component. The GMT-standard timestamp is used. For example: 20030416155614.000000-240.
iBMPSGNetworkAdapterOfflineEvent ComponentID	1.3.6.1.4.1.2.6.159.1.1.0.27.7	Uint16	The physical PCI slot number or the onboard port number of the NIC.

iBMPSGNetworkAdapterOnlineEvent

This event occurs when the state of a system NIC is online. The MIB file for this event is umsevent.mib. The access is read-write and the status is mandatory. The TRAP-TYPE = 28, the enterprise is director, the enterprise OID=1.3.6.1.4.1.2.6.159.

Table 56. iBMPSGNetworkAdapterOnlineEvent

Event attribute	Value	Syntax	Description
iBMPSGNetworkAdapterOnlineEvent OID	1.3.6.1.4.1.2.6.159.1.1.0.28		SNMP v1 standard OID defined in enterprise 'director'
iBMPSGNetworkAdapterOnlineEventIdentifier	1.3.6.1.4.1.2.6.159.1.1.0.28.1	String	Internal ID for this event type
iBMPSGNetworkAdapterOnlineEventSource ObjectPath	1.3.6.1.4.1.2.6.159.1.1.0.28.2	String	Standard CIM ObjectPath value for the monitored NIC instance
iBMPSGNetworkAdapterOnlineEventTarget ObjectPath	1.3.6.1.4.1.2.6.159.1.1.0.28.3	String	Standard CIM ObjectPath value for the monitored NIC instance
iBMPSGNetworkAdapterOnlineEventSeverity	1.3.6.1.4.1.2.6.159.1.1.0.28.4	Uint16	0 = Normal: The NIC referenced in the target object path is online.
iBMPSGNetworkAdapterOnlineEvent Description	1.3.6.1.4.1.2.6.159.1.1.0.28.5	String	Normal = "NIC in Port/PCI Slot %d is Online"
iBMPSGNetworkAdapterOnlineEventTime Stamp	1.3.6.1.4.1.2.6.159.1.1.0.28.6	Datetime	The date and time when the state change occurred for the component. The GMT-standard timestamp is used. For example: 20030416155614.000000 -240.

Table 56. iBMPSGNetworkAdapterOnlineEvent (continued)

Event attribute	Value	Syntax	Description
iBMPSGNetworkAdapterOnlineEvent ComponentID	1.3.6.1.4.1.2.6.159.1.1.0.28.7	Uint16	The physical PCI slot number or the onboard port number of the NIC.

iBMPSGSPPowerSupplyEvent

This event occurs when the ASM processor detects that the state of the system power supply has changed with respect to availability. This event is sent from servers that do not have a power backplane and do not support a recovery severity or alert type. The MIB file for this event is umsevent.mib. The access is read-write and the status is mandatory. The TRAP-TYPE = 29, the enterprise is director, the enterprise OID=1.3.6.1.4.1.2.6.159.

Table 57. iBMPSGSPPowerSupplyEvent

Event attribute	Value	Syntax	Description
iBMPSGSPPowerSupplyEvent OID	1.3.6.1.4.1.2.6.159.1.1.0.29		SNMP v1 standard OID defined in enterprise 'director'
iBMPSGSPPowerSupplyEventIdentifier	1.3.6.1.4.1.2.6.159.1.1.0.29.1	String	Internal ID for this event type
iBMPSGSPPowerSupplyEventSource ObjectPath	1.3.6.1.4.1.2.6.159.1.1.0.29.2	String	SP_POWERSUPPLY
iBMPSGSPPowerSupplyEventTarget ObjectPath	1.3.6.1.4.1.2.6.159.1.1.0.29.3	String	SP_POWERSUPPLY
iBMPSGSPPowerSupplyEventSeverity	1.3.6.1.4.1.2.6.159.1.1.0.29.4	Uint16	2 = Critical: A power supply in a system has failed and there has been a possible loss of redundancy.

Table 57. iBMPSGSPPowerSupplyEvent (continued)

Event attribute	Value	Syntax	Description
iBMPSGSPPowerSupplyEventDescription	1.3.6.1.4.1.2.6.159.1.1.0.29.5	String	Critical = "PowerSupply device identified as PowerSupply %d has failed. This event must be cleared manually"
iBMPSGSPPowerSupplyEventTimeStamp	1.3.6.1.4.1.2.6.159.1.1.0.29.6	Datetime	The date and time when the state change occurred for the component. The GMT-standard timestamp is used. For example: 20030416155614.00000 0-240.

iBMPSGDASDBackplaneEvent

This event occurs when the Remote Supervisor Adapter detects that the state of the system hard disk drive has changed with respect to availability. The MIB file for this event is umsevent.mib. The access is read-write and the status is mandatory. The TRAP-TYPE = 30, the enterprise is director, the enterprise OID=1.3.6.1.4.1.2.6.159.

Table 58. iBMDASDBackplaneEvent

Event attribute	Value	Syntax	Description
iBMPSGDASDBackplaneEvent OID	1.3.6.1.4.1.2.6.159.1.1.0.30		SNMP v1 standard OID defined in enterprise 'director'
iBMPSGDASDBackplaneEvent Identifier	1.3.6.1.4.1.2.6.159.1.1.0.30.1	String	Internal ID for this event type
iBMPSGDASDBackplaneEvent SourceObjectPath	1.3.6.1.4.1.2.6.159.1.1.0.30.2	String	CIM device ID value for the monitored physical hard disk drive instance
iBMPSGDASDBackplaneEvent TargetObjectPath	1.3.6.1.4.1.2.6.159.1.1.0.30.3	String	CIM device ID value for the monitored physical hard disk drive instance

Table 58. iBMDASDBackplaneEvent (continued)

Event attribute	Value	Syntax	Description
iBMPSGDASDBackplaneEvent Severity	1.3.6.1.4.1.2.6.159.1.1.0.30.4	Uint16	2 = Critical: A hard drive failure has occurred.
iBMPSGDASDBackplaneEvent Description	1.3.6.1.4.1.2.6.159.1.1.0.30.5	String	Critical = "Drive %d has reported a fault. This event must be cleared manually."
iBMPSGDASDBackplaneEvent TimeStamp	1.3.6.1.4.1.2.6.159.1.1.0.30.6	Datetime	The date and time when the state change occurred for the component. The GMT-standard timestamp is used. For example: 20030416155614.000000-240.

iBMPSGGenericFanEvent

This event occurs when the Remote Supervisor Adapter or ASM processor detects that the state of a system fan has changed with respect to manufacturer-defined RPM thresholds, but the precise fan instance cannot be determined. The MIB file for this event is umsevent.mib. The access is read-write and the status is mandatory. The TRAP-TYPE = 31, the enterprise is director, the enterprise OID=1.3.6.1.4.1.2.6.159.

Table 59. iBMPSGGenericFanEvent

Event attribute	Value	Syntax	Description
iBMPSGGenericFanEvent OID	1.3.6.1.4.1.2.6.159.1.1.0.31		SNMP v1 standard OID defined in enterprise 'director'
iBMPSGGenericFanEventIdentifier	1.3.6.1.4.1.2.6.159.1.1.0.31.1	String	Internal ID for this event type
iBMPSGGenericFanEventSource ObjectPath	1.3.6.1.4.1.2.6.159.1.1.0.31.2	String	text string: Generic Fan
iBMPSGGenericFanEventTarget ObjectPath	1.3.6.1.4.1.2.6.159.1.1.0.31.3	String	text string: Generic Fan
iBMPSGGenericFanEvent Severity	1.3.6.1.4.1.2.6.159.1.1.0.31.4	Uint16	2=Critical: The fan has stopped.

Table 59. iBMPSGGenericFanEvent (continued)

Event attribute	Value	Syntax	Description
iBMPSGGenericFanEvent Description	1.3.6.1.4.1.2.6.159.1.1.0.31.5	String	Critical = "A fan has failed. This event must be cleared manually."
iBMPSGGenericFanEvent TimeStamp	1.3.6.1.4.1.2.6.159.1.1.0.31.6	Datetime	The date and time when the state change occurred for the component. The GMT-standard timestamp is used. For example: 20030416155614.000000-240.

iBMPSGGenericVoltageEvent

This event occurs when the Remote Supervisor Adapter or the ASM processor detects that the state of a system voltage sensor has changed with respect to a manufacturer-defined threshold, but the precise voltage sensor cannot be determined. The MIB file for this event is umsevent.mib. The access is read-write and the status is mandatory. The TRAP-TYPE = 32, the enterprise is director, the enterprise OID=1.3.6.1.4.1.2.6.159.

Table 60. iBMGenericVoltageEvent

Event attribute	Value	Syntax	Description
iBMPSGGenericVoltageEventOID	1.3.6.1.4.1.2.6.159.1.1.0.32		SNMP v1 standard OID defined in enterprise 'director'
iBMPSGGenericVoltageEvent Identifier	1.3.6.1.4.1.2.6.159.1.1.0.32.1	String	Internal ID for this event type
iBMPSGGenericVoltageEvent SourceObjectPath	1.3.6.1.4.1.2.6.159.1.1.0.32.2	String	text string: Generic Voltage
iBMPSGGenericVoltageEvent TargetObjectPath	1.3.6.1.4.1.2.6.159.1.1.0.32.3	String	text string: Generic Voltage

Table 60. iBMGenericVoltageEvent (continued)

Event attribute	Value	Syntax	Description
iBMPSGGenericVoltageEvent Severity	1.3.6.1.4.1.2.6.159.1.1.0.32.4	Uint16	2 = Critical: The voltage has exceeded a manufacturer-defined critical threshold.
iBMPSGGenericVoltageEvent Description	1.3.6.1.4.1.2.6.159.1.1.0.32.5	String	Critical = "System voltage is out of specification. Please check the system management processor log for more information. This event must be cleared manually."
iBMPSGGenericVoltageEventTime Stamp	1.3.6.1.4.1.2.6.159.1.1.0.32.6	Datetime	The date and time when the state change occurred for the component. The GMT-standard timestamp is used. For example: 20030416155614.000000-240.

ibmServeRAIDNoControllers

This event occurs when a ServeRAID controller is not detected. The MIB file is ibmServeRAID.mib. The TRAP-TYPE = 201, the enterprise is ibmServeRaidMIB, the enterprise OID=1.3.6.1.4.1.2.6.167.

Table 61. iBMPSGServeRAIDNoControllers

Description	Event attribute	Value
"Informational: No controllers were found in this system."		
	ibmServeRAIDNoControllers OID	1.3.6.1.4.1.2.6.167.2.201
	ibmServeRAIDNoControllersAdapterID	1.3.6.1.4.1.2.6.167.2.1.3.1

iBMServeRAIDControllerFail

This event occurs when a ServeRAID controller has failed. The MIB file is ibmServeRAID.mib. The TRAP-TYPE = 202, the enterprise is ibmServeRaidMIB, the enterprise OID=1.3.6.1.4.1.2.6.167.

Table 62, iBMServeRAIDControllerFail

Description	Event attribute	Value
"Error: Commands not responding on Controller %d"		
	ibmServeRAIDControllerFail OID	1.3.6.1.4.1.2.6.167.2.202
	iBMServeRAIDControllerFailServerName	1.3.6.1.4.1.2.6.167.2.1.3.8
	iBMServeRAIDControllerFailAdapterID	1.3.6.1.4.1.2.6.167.2.1.3.1

iBMServeRAIDDeadBattery

This event is sent when a ServeRAID battery has failed. The MIB file is ibmServeRAID.mib. The TRAP-TYPE = 203, the enterprise is ibmServeRaidMIB, the enterprise OID=1.3.6.1.4.1.2.6.167.

Table 63. iBMServeRAIDDeadBattery

Description	Event attribute	Value
"Error: The battery-backup cache device on Controller %d needs a new battery"		
	iBMServeRAIDDeadBattery OID	1.3.6.1.4.1.2.6.167.2.202
	iBMServeRAIDDeadBatteryServerName	1.3.6.1.4.1.2.6.167.2.1.3.8
	iBMServeRAIDDeadBatteryAdapterID	1.3.6.1.4.1.2.6.167.2.1.3.1

iBMPSGServeRAIDDeadBatteryCache

This event occurs when the ServeRAID battery-backup cache has failed. The MIB file is ibmServeRAID.mib. The TRAP-TYPE = 204, the enterprise is ibmServeRaidMIB, the enterprise OID=1.3.6.1.4.1.2.6.167.

Table 64. iBMPSGServeRAIDDeadBatteryCache

Description	Event attribute	Value
"Error: The battery-backup cache device on Controller %d is defective %d."		
	iBMServeRAIDDeadBatteryCache OID	1.3.6.1.4.1.2.6.167.2.204
	iBMServeRAIDDeadBatteryCacheServerName	1.3.6.1.4.1.2.6.167.2.1.3.8
	iBMServeRAIDDeadBatteryCacheAdapterID	1.3.6.1.4.1.2.6.167.2.1.3.1
	iBMServeRAIDDeadBatteryCacheErrorCode	1.3.6.1.4.1.2.6.167.2.1.3.7

iBMServeRAIDPollingFail

This event occurs when the ServeRAID polling has failed. The MIB file is ibmServeRAID.mib. The TRAP-TYPE = 205, the enterprise is ibmServeRaidMIB, the enterprise OID=1.3.6.1.4.1.2.6.167.

Table 65. iBMServeRAIDPollingFail

Description	Event attribute	Value
"Error: Background polling commands not responding on Controller %d %d."		
	iBMServeRAIDPollingFail OID	1.3.6.1.4.1.2.6.167.2.205
	iBMServeRAIDPollingFailServerName	1.3.6.1.4.1.2.6.167.2.1.3.8
	iBMServeRAIDPollingFailAdapterID	1.3.6.1.4.1.2.6.167.2.1.3.1
	iBMServeRAIDPollingFailErrorCode	1.3.6.1.4.1.2.6.167.2.1.3.7

iBMServeRAIDConfigFail

This event occurs when a ServeRAID configuration has failed. The MIB file is ibmServeRAID.mib. The TRAP-TYPE = 206, the enterprise is ibmServeRaidMIB, the enterprise OID=1.3.6.1.4.1.2.6.167.

Table 66. iBMServeRAIDConfigFail

Description	Event attribute	Value
"Error: Cannot read controller configuration."		
	iBMServeRAIDConfigFail OID	1.3.6.1.4.1.2.6.167.2.201
	iBMServeRAIDConfigFailServerName	1.3.6.1.4.1.2.6.167.2.1.3.8

iBMServeRAIDControllerAdded

This event occurs when a ServeRAID controller is added. The MIB file is ibmServeRAID.mib. The TRAP-TYPE = 207, the enterprise is ibmServeRaidMIB, the enterprise OID=1.3.6.1.4.1.2.6.167.

Table 67. iBMServeRAIDControllerAdded

Description	Event attribute	Value
"Informational: Controller %d has been added to the system."		
	iBMServeRAIDControllerAdded OID	1.3.6.1.4.1.2.6.167.2.207
	iBMServeRAIDControllerAddedServerName	1.3.6.1.4.1.2.6.167.2.1.3.8
	iBMServeRAIDControllerAddedAdapterID	1.3.6.1.4.1.2.6.167.2.1.3.1

iBMServeRAIDControllerReplaced

This event occurs when the ServeRAID controller is replaced. The MIB file is ibmServeRAID.mib. The TRAP-TYPE = 208, the enterprise is ibmServeRaidMIB, the enterprise OID=1.3.6.1.4.1.2.6.167.

Table 68. iBMServeRAIDControllerReplaced

Description	Event attribute	Value
"Informational: Controller %d has been replaced in the system."		

Table 68. iBMServeRAIDControllerReplaced (continued)

Description	Event attribute	Value
	iBMServeRAIDControllerReplaced OID	1.3.6.1.4.1.2.6.167.2.208
	iBMServeRAIDControllerReplacedServerName	1.3.6.1.4.1.2.6.167.2.1.3.8
	iBMServeRAIDControllerReplacedAdapterID	1.3.6.1.4.1.2.6.167.2.1.3.1

iBMPSGServeRAIDControllerFailover

This event occurs when a ServeRAID controller has failed over. The MIB file is ibmServeRAID.mib. The TRAP-TYPE = 209, the enterprise is ibmServeRaidMIB, the enterprise OID=1.3.6.1.4.1.2.6.167.

Table 69. iBMServeRAIDControllerFailover

Description	Event attribute	Value
"Informational: Controller %d failover detected. Passive controller is now active."		
	iBMServeRAIDControllerFailover OID	1.3.6.1.4.1.2.6.167.2.209
	iBMServeRAIDControllerFailoverServerName	1.3.6.1.4.1.2.6.167.2.1.3.8
	iBMServeRAIDControllerFailoverAdapterID	1.3.6.1.4.1.2.6.167.2.1.3.1

iBMPSGServeRAIDVersionMismatch

This event occurs when a ServeRAID controller BIOS, firmware, and driver versions do not match. The MIB file is ibmServeRAID.mib. The TRAP-TYPE = 210, the enterprise is ibmServeRaidMIB, the enterprise OID=1.3.6.1.4.1.2.6.167. This event is new in IBM Director 4.20.

Table 70. iBMServeRAIDVersionMismatch

Description	Event attribute	Value
"Warning: Controller %d version mismatch detected. The BIOS, Firmware, and Driver are not a matched set and are not compatible."		
	iBMServeRAIDControllerMismatchedVersions OID	1.3.6.1.4.1.2.6.167.2.210
	iBMServeRAIDControllerMismatchedVersionsServerName	1.3.6.1.4.1.2.6.167.2.1.3.8
	iBMServeRAIDControllerMismatchedVersionsAdapterID	1.3.6.1.4.1.2.6.167.2.1.3.1

iBMServeRAIDControllerBatteryOvertemp

This event occurs when a ServeRAID controller battery has exceeded its temperature threshold. The MIB file is ibmServeRAID.mib. The TRAP-TYPE = 211, the enterprise is ibmServeRaidMIB, the enterprise OID=1.3.6.1.4.1.2.6.167.

Table 71. iBMServeRAIDControllerBatteryOvertemp

Description	Event attribute	Value
"Warning: Controller %d battery has exceeded normal operating temperature."		
	iBMServeRAIDControllerBatteryOvertemp OID	1.3.6.1.4.1.2.6.167.2.211
	iBMServeRAIDControllerBatteryOvertempServerName	1.3.6.1.4.1.2.6.167.2.1.3.8
	iBMServeRAIDControllerBatteryOvertempAdapterID	1.3.6.1.4.1.2.6.167.2.1.3.1

iBMServeRAIDControllerBadStripes

This event occurs when a ServeRAID controller battery has a logical drive containing at least one bad stripe. The MIB file is ibmServeRAID.mib. The TRAP-TYPE = 215, the enterprise is ibmServeRaidMIB, the enterprise OID=1.3.6.1.4.1.2.6.167. This event is new in IBM Director 4.20.

Table 72. iBMServeRAIDControllerBadStripes

Description	Event attribute	Value
"Warning: One or more logical drives contain a bad stripe: Controller %d"		
	iBMServeRAIDControllerBadStripes OID	1.3.6.1.4.1.2.6.167.2.215
	iBMServeRAIDControllerBadStripesServerName	1.3.6.1.4.1.2.6.167.2.1.3.8
	iBMServeRAIDControllerBadStripesAdapterID	1.3.6.1.4.1.2.6.167.2.1.3.1

iBMServeRAIDControllerBatteryTempNormal

This event occurs when a ServeRAID controller battery temperature is normal. The MIB file is ibmServeRAID.mib. The TRAP-TYPE = 216, the enterprise is ibmServeRaidMIB, the enterprise OID=1.3.6.1.4.1.2.6.167. This event is new in IBM Director 4.20.

Table 73. iBMServeRAIDController

Description	Event attribute	Value
"Informational: Controller %d battery operating temperature is normal."		
	iBMServeRAIDControllerBatteryTempNormal OID	1.3.6.1.4.1.2.6.167.2.216
	iBMServeRAIDControllerBatteryTempNormalServerName	1.3.6.1.4.1.2.6.167.2.1.3.8
	iBMServeRAIDControllerBatteryTempNormalAdapterID	1.3.6.1.4.1.2.6.167.2.1.3.1

iBMServeRAIDLogicalDriveCritical

This event occurs when a ServeRAID logical drive is in a critical state. The MIB file is ibmServeRAID.mib. The TRAP-TYPE = 301, the enterprise is ibmServeRaidMIB, the enterprise OID=1.3.6.1.4.1.2.6.167.

Table 74. iBMServeRAIDLogicalDriveCritical

Description	Event attribute	Value
"Warning: Logical Drive %d is Critical on Controller %d."		

Table 74. iBMServeRAIDLogicalDriveCritical (continued)

Description	Event attribute	Value
	iBMServeRAIDLogicalDriveCritical OID	1.3.6.1.4.1.2.6.167.2.301
	iBMServeRAIDLogicalDriveCriticalServerName	1.3.6.1.4.1.2.6.167.2.1.3.8
	iBMServeRAIDLogicalDriveCriticalLogicalDriveID	1.3.6.1.4.1.2.6.167.2.1.3.2
	iBMServeRAIDLogicalDriveCriticalAdapterID	1.3.6.1.4.1.2.6.167.2.1.3.1

iBMServeRAIDLogicalDriveBlocked

This event occurs when the ServeRAID logical drive is in a blocked state. The MIB file is ibmServeRAID.mib. The TRAP-TYPE = 302, the enterprise is ibmServeRaidMIB, the enterprise OID=1.3.6.1.4.1.2.6.167.

Table 75. iBMServeRAIDLogicalDriveBlocked

Description	Event attribute	Value
"Error: Logical Drive %d is Blocked on Controller %d."		
	iBMServeRAIDLogicalDriveBlocked OID	1.3.6.1.4.1.2.6.167.2.302
	iBMServeRAIDLogicalDriveBlockedServerName	1.3.6.1.4.1.2.6.167.2.1.3.8
	iBMServeRAIDLogicalDriveBlockedLogicalDriveID	1.3.6.1.4.1.2.6.167.2.1.3.2
	iBMServeRAIDLogicalDriveBlockedAdapterID	1.3.6.1.4.1.2.6.167.2.1.3.1

iBMPSGServeRAIDLogicalDriveOffLine

This event occurs when a ServeRAID logical drive is in an offline state. The MIB file is ibmServeRAID.mib. The TRAP-TYPE = 303, the enterprise is ibmServeRaidMIB, the enterprise OID=1.3.6.1.4.1.2.6.167.

Table 76. iBMServeRAIDLogicalDriveOffLine

Description	Event attribute	Value
"Error: Logical Drive %d is Offline on Controller %d."		
	iBMServeRAIDLogicalDriveOffLine OID	1.3.6.1.4.1.2.6.167.2.303
	iBMServeRAIDLogicalDriveOffLineServerName	1.3.6.1.4.1.2.6.167.2.1.3.8
	iBMServeRAIDLogicalDriveOffLineLogicalDriveID	1.3.6.1.4.1.2.6.167.2.1.3.2
	iBMServeRAIDLogicalDriveOffLineAdapterID	1.3.6.1.4.1.2.6.167.2.1.3.1

iBMServeRAIDRebuildDetected

This event occurs when a ServeRAID rebuild operation is detected. The MIB file is ibmServeRAID.mib. The TRAP-TYPE = 304, the enterprise is ibmServeRaidMIB, the enterprise OID=1.3.6.1.4.1.2.6.167.

Table 77. iBMServeRAIDRebuildDetected

Description	Event attribute	Value
"Informational: Rebuilding Logical Drive %d on Controller %d."		
	iBMServeRAIDRebuildDetected OID	1.3.6.1.4.1.2.6.167.2.301
	iBMServeRAIDRebuildDetectedServerName	1.3.6.1.4.1.2.6.167.2.1.3.8
	iBMServeRAIDRebuildDetectedLogicalDriveID	1.3.6.1.4.1.2.6.167.2.1.3.2
	iBMServeRAIDRebuildDetectedAdapterID	1.3.6.1.4.1.2.6.167.2.1.3.1

iBMServeRAIDRebuildComplete

This event occurs when a ServeRAID rebuild operation is completed. The MIB file is ibmServeRAID.mib. The TRAP-TYPE = 305, the enterprise is ibmServeRaidMIB, the enterprise OID=1.3.6.1.4.1.2.6.167.

Table 78. iBMServeRAIDRebuildComplete

Description	Event attribute	Value
"Informational: Rebuild complete on Logical Drive %d of Controller %d."		
	iBMServeRAIDRebuildComplete OID	1.3.6.1.4.1.2.6.167.2.305
	iBMServeRAIDRebuildCompleteServerName	1.3.6.1.4.1.2.6.167.2.1.3.8
	iBMServeRAIDRebuildCompleteLogicalDriveID	1.3.6.1.4.1.2.6.167.2.1.3.2
	iBMServeRAIDRebuildCompleteAdapterID	1.3.6.1.4.1.2.6.167.2.1.3.1

iBMServeRAIDRebuildFail

This event occurs when a ServeRAID rebuild operation has failed. The MIB file is ibmServeRAID.mib. The TRAP-TYPE = 306, the enterprise is ibmServeRaidMIB, the enterprise OID=1.3.6.1.4.1.2.6.167.

Table 79. iBMServeRAIDRebuildComplete

Description	Event attribute	Value
"Error: Rebuild failed on Logical Drive %d of Controller %d."		
	iBMServeRAIDRebuildFail OID	1.3.6.1.4.1.2.6.167.2.306
	iBMServeRAIDRebuildFailServerName	1.3.6.1.4.1.2.6.167.2.1.3.8
	iBMServeRAIDRebuildFailLogicalDriveID	1.3.6.1.4.1.2.6.167.2.1.3.2
	iBMServeRAIDRebuildFailAdapterID	1.3.6.1.4.1.2.6.167.2.1.3.1
	iBMServeRAIDRebuildFailErrorCode	1.3.6.1.4.1.2.6.167.2.1.3.7

iBMServeRAIDsyncDetected

This event occurs when a ServeRAID synchronization is detected. The MIB file is ibmServeRAID.mib. The TRAP-TYPE = 307, the enterprise is ibmServeRaidMIB, the enterprise OID=1.3.6.1.4.1.2.6.167.

Table 80. iBMServeRAIDsyncDetected

Description	Event attribute	Value
"Informational: synchronizing Logical Drive %d on Controller %d."		
	iBMServeRAIDsyncDetected OID	1.3.6.1.4.1.2.6.167.2.307
	iBMServeRAIDsyncDetectedServerName	1.3.6.1.4.1.2.6.167.2.1.3.8
	iBMServeRAIDsyncDetectedLogicalDriveID	1.3.6.1.4.1.2.6.167.2.1.3.2
	iBMServeRAIDsyncDetectedAdapterID	1.3.6.1.4.1.2.6.167.2.1.3.1

iBMServeRAIDsyncComplete

This event occurs when a ServeRAID synchronization is completed. The MIB file is ibmServeRAID.mib. The TRAP-TYPE = 308, the enterprise is ibmServeRaidMIB, the enterprise OID=1.3.6.1.4.1.2.6.167.

Table 81. iBMServeRAIDsyncComplete

Description	Event attribute	Value
"Informational: synchronization complete on Logical Drive %d of Controller %d."		
	iBMServeRAIDsyncComplete OID	1.3.6.1.4.1.2.6.167.2.308
	iBMServeRAIDsyncCompleteServerName	1.3.6.1.4.1.2.6.167.2.1.3.8
	iBMServeRAIDsyncCompleteLogicalDriveID	1.3.6.1.4.1.2.6.167.2.1.3.2
	iBMServeRAIDsyncCompleteAdapterID	1.3.6.1.4.1.2.6.167.2.1.3.1

iBMServeRAIDsyncFail

This event occurs when a ServeRAID synchronization has failed. The MIB file is ibmServeRAID.mib. The TRAP-TYPE = 309, the enterprise is ibmServeRaidMIB, the enterprise OID=1.3.6.1.4.1.2.6.167.

Table 82. iBMServeRAIDsyncFail

Description	Event attribute	Value
"Error: synchronization failed on Logical Drive %d of Controller %d."		
	iBMServeRAIDsyncFail OID	1.3.6.1.4.1.2.6.167.2.309
	iBMServeRAIDsyncFailServerName	1.3.6.1.4.1.2.6.167.2.1.3.8
	iBMServeRAIDsyncFailLogicalDriveID	1.3.6.1.4.1.2.6.167.2.1.3.2
	iBMServeRAIDsyncFailAdapterID	1.3.6.1.4.1.2.6.167.2.1.3.1
	iBMServeRAIDsyncFailErrorCode	1.3.6.1.4.1.2.6.167.2.1.3.7

iBMServeRAIDMigrationDetected

This event occurs when a ServeRAID logical-drive migration is detected. The MIB file is ibmServeRAID.mib. The TRAP-TYPE = 310, the enterprise is ibmServeRaidMIB, the enterprise OID=1.3.6.1.4.1.2.6.167.

Table 83. iBMServeRAIDMigrationDetected

Description	Event attribute	Value
"Informational: Migrating Logical Drive %d on Controller %d."		
	iBMServeRAIDMigrationDetected OID	1.3.6.1.4.1.2.6.167.2.310
	iBMServeRAIDMigrationDetectedServerName	1.3.6.1.4.1.2.6.167.2.1.3.8
	iBMServeRAIDMigrationDetectedLogicalDriveID	1.3.6.1.4.1.2.6.167.2.1.3.2
	iBMServeRAIDMigrationDetectedAdapterID	1.3.6.1.4.1.2.6.167.2.1.3.1

iBMServeRAIDMigrationComplete

This event occurs when a ServeRAID logical-drive migration is completed. The MIB file is ibmServeRAID.mib. The TRAP-TYPE = 311, the enterprise is ibmServeRaidMIB, the enterprise OID=1.3.6.1.4.1.2.6.167.

Table 84. iBMServeRAIDMigrationComplete

Description	Event attribute	Value
"Informational: Migration complete on Logical Drive %d of Controller %d."		
	iBMServeRAIDMigrationComplete OID	1.3.6.1.4.1.2.6.167.2.311
	iBMServeRAIDMigrationCompleteServerName	1.3.6.1.4.1.2.6.167.2.1.3.8
	iBMServeRAIDMigrationCompleteLogicalDriveID	1.3.6.1.4.1.2.6.167.2.1.3.2
	iBMServeRAIDMigrationCompleteAdapterID	1.3.6.1.4.1.2.6.167.2.1.3.1

iBMServeRAIDMigrationFail

This event occurs when a ServeRAID logical-drive migration has failed. The MIB file is ibmServeRAID.mib. The TRAP-TYPE = 312, the enterprise is ibmServeRaidMIB, the enterprise OID=1.3.6.1.4.1.2.6.167.

Table 85. iBMServeRAIDMigrationFail

Description	Event attribute	Value
"Error: Migration failed on Logical Drive %d of Controller %d %d."		
	iBMServeRAIDMigrationFail OID	1.3.6.1.4.1.2.6.167.2.312
	iBMServeRAIDMigrationFailServerName	1.3.6.1.4.1.2.6.167.2.1.3.8
	iBMServeRAIDMigrationFailLogicalDriveID	1.3.6.1.4.1.2.6.167.2.1.3.2
	iBMServeRAIDMigrationFailAdapterID	1.3.6.1.4.1.2.6.167.2.1.3.1
	iBMServeRAIDMigrationFailErrorCode	1.3.6.1.4.1.2.6.167.2.1.3.7

iBMServeRAIDCompressionDetected

This event occurs when a ServeRAID logical-drive compression is detected. The MIB file is ibmServeRAID.mib. The TRAP-TYPE = 313, the enterprise is ibmServeRaidMIB, the enterprise OID=1.3.6.1.4.1.2.6.167.

Table 86. iBMServeRAIDCompressionDetected

Description	Event attribute	Value
"Informational: Compressing Logical Drive %d on Controller %d."		
	iBMServeRAIDCompressionDetected OID	1.3.6.1.4.1.2.6.167.2.313
	iBMServeRAIDCompressionDetectedServerName	1.3.6.1.4.1.2.6.167.2.1.3.8
	iBMServeRAIDCompressionDetectedLogicalDriveID	1.3.6.1.4.1.2.6.167.2.1.3.2
	iBMServeRAIDCompressionDetectedAdapterID	1.3.6.1.4.1.2.6.167.2.1.3.1

iBMServeRAIDCompressionComplete

This event occurs when a ServeRAID logical-drive compression is completed. The MIB file is ibmServeRAID.mib. The TRAP-TYPE = 314, the enterprise is ibmServeRaidMIB, the enterprise OID=1.3.6.1.4.1.2.6.167.

Table 87. iBMServeRAIDCompressionComplete

Description	Event attribute	Value
"Informational: Compressing Logical Drive %d of Controller %d."		
	iBMServeRAIDCompressionComplete OID	1.3.6.1.4.1.2.6.167.2.314
	iBMServeRAIDCompressionCompleteServerName	1.3.6.1.4.1.2.6.167.2.1.3.8
	iBMServeRAIDCompressionCompleteLogicalDriveID	1.3.6.1.4.1.2.6.167.2.1.3.2
	iBMServeRAIDCompressionCompleteAdapterID	1.3.6.1.4.1.2.6.167.2.1.3.1

iBMServeRAIDCompressionFail

This event occurs when a ServeRAID logical-drive compression has failed. The MIB file is ibmServeRAID.mib. The TRAP-TYPE = 315, the enterprise is ibmServeRaidMIB, the enterprise OID=1.3.6.1.4.1.2.6.167.

Table 88. iBMServeRAIDCompressionFail

Description	Event attribute	Value
"Error: Compression failed on Logical Drive %d of Controller %d %d."		
	iBMServeRAIDCompressionFail OID	1.3.6.1.4.1.2.6.167.2.315
	iBMServeRAIDCompressionFail.ServerName	1.3.6.1.4.1.2.6.167.2.1.3.8
	iBMServeRAIDCompressionFail.LogicalDriveID	1.3.6.1.4.1.2.6.167.2.1.3.2
	iBMServeRAIDCompressionFail.AdapterID	1.3.6.1.4.1.2.6.167.2.1.3.1
	iBMServeRAIDCompressionFail.ErrorCode	1.3.6.1.4.1.2.6.167.2.1.3.7

iBMServeRAIDDecompressionDetected

This event occurs when a ServeRAID logical drive decompression is detected. The MIB file is ibmServeRAID.mib. The TRAP-TYPE = 316, the enterprise is ibmServeRaidMIB, the enterprise OID=1.3.6.1.4.1.2.6.167.

Table 89. iBMServeRAIDCompressionDetected

Description	Event attribute	Value
"Informational: Decompressing Logical Drive %d on Controller %d."		
	iBMServeRAIDDecompressionDetected OID	1.3.6.1.4.1.2.6.167.2.316
	iBMServeRAIDDecompressionDetectedServerName	1.3.6.1.4.1.2.6.167.2.1.3.8
	iBMServeRAIDDecompressionDetectedLogicalDriveID	1.3.6.1.4.1.2.6.167.2.1.3.2
	iBMServeRAIDDecompressionDetectedAdapterID	1.3.6.1.4.1.2.6.167.2.1.3.1

iBMServeRAIDDecompressionComplete

This event occurs when a ServeRAID logical drive decompression is completed. The MIB file is ibmServeRAID.mib. The TRAP-TYPE = 317, the enterprise is ibmServeRaidMIB, the enterprise OID=1.3.6.1.4.1.2.6.167.

Table 90. iBMServeRAIDCompressionComplete

Description	Event attribute	Value
"Informational: Decompressing Logical Drive %d of Controller %d."		
	iBMServeRAIDDecompressionComplete OID	1.3.6.1.4.1.2.6.167.2.312
	iBMServeRAIDDecompressionCompleteLogicalDriveID	1.3.6.1.4.1.2.6.167.2.1.3.2
	iBMServeRAIDDecompressionCompleteAdapterID	1.3.6.1.4.1.2.6.167.2.1.3.1

iBMServeRAIDDecompressionFail

This event occurs when a ServeRAID logical drive decompression has failed. The MIB file is ibmServeRAID.mib. The TRAP-TYPE = 318, the enterprise is ibmServeRaidMIB, the enterprise OID=1.3.6.1.4.1.2.6.167.

Table 91. iBMServeRAIDCompressionFail

Description	Event attribute	Value
"Error: Decompression failed on Logical Drive %d on Controller %d."		
	iBMServeRAIDDecompressionFail OID	1.3.6.1.4.1.2.6.167.2.318
	iBMServeRAIDDecompressionFailLogicalDriveID	1.3.6.1.4.1.2.6.167.2.1.3.2
	iBMServeRAIDDecompressionFailAdapterID	1.3.6.1.4.1.2.6.167.2.1.3.1
	iBMServeRAIDDecompressionFailErrorCode	1.3.6.1.4.1.2.6.167.2.1.3.7

iBMServeRAIDFlashCopyDetected

This event occurs when a ServeRAID FlashCopy® operation is detected. The MIB file is ibmServeRAID.mib. The TRAP-TYPE = 319, the enterprise is ibmServeRaidMIB, the enterprise OID=1.3.6.1.4.1.2.6.167.

Table 92. iBMServeRAIDFlashCopyDetected

Description	Event attribute	Value
"Informational: Flashcopying Logical Drive %d on Controller %d."		
	iBMServeRAIDFlashCopyDetected OID	1.3.6.1.4.1.2.6.167.2.319
	iBMServeRAIDFlashCopyDetectedLogicalDriveID	1.3.6.1.4.1.2.6.167.2.1.3.2
	iBMServeRAIDFlashCopyDetectedAdapterID	1.3.6.1.4.1.2.6.167.2.1.3.1

iBMServeRAIDFlashCopyComplete

This event occurs when a ServeRAID FlashCopy operation is completed. The MIB file is ibmServeRAID.mib. The TRAP-TYPE = 320, the enterprise is ibmServeRaidMIB, the enterprise OID=1.3.6.1.4.1.2.6.167.

Table 93. iBMServeRAIDFlashCopyComplete

Description	Event attribute	Value
"Informational: Flashcopy complete on Logical Drive %d of Controller %d."		
	iBMServeRAIDFlashCopyComplete OID	1.3.6.1.4.1.2.6.167.2.320
	iBMServeRAIDFlashCopyCompleteLogicalDriveID	1.3.6.1.4.1.2.6.167.2.1.3.2
	iBMServeRAIDFlashCopyCompleteAdapterID	1.3.6.1.4.1.2.6.167.2.1.3.1

iBMServeRAIDFlashCopyFail

This event occurs when a ServeRAID FlashCopy operation has failed. The MIB file is ibmServeRAID.mib. The TRAP-TYPE = 321, the enterprise is ibmServeRaidMIB, the enterprise OID=1.3.6.1.4.1.2.6.167.

Table 94. iBMServeRAIDFlashCopyFail

Description	Event attribute	Value
"Error: FlashCopy failed on Logical Drive %d of Controller %d."		

Table 94. iBMServeRAIDFlashCopyFail (continued)

Description	Event attribute	Value
	iBMServeRAIDFlashCopyFail OID	1.3.6.1.4.1.2.6.167.2.321
	iBMServeRAIDFlashCopyFailLogicalDriveID	1.3.6.1.4.1.2.6.167.2.1.3.2
	iBMServeRAIDFlashCopyFailAdapterID	1.3.6.1.4.1.2.6.167.2.1.3.1
	iBMServeRAIDFlashCopyFailErrorCode	1.3.6.1.4.1.2.6.167.2.1.3.7

iBMServeRAIDArrayRebuildDetected

This event occurs when a ServeRAID array rebuild operation is detected. The MIB file is ibmServeRAID.mib. The TRAP-TYPE = 322, the enterprise is ibmServeRaidMIB, the enterprise OID=1.3.6.1.4.1.2.6.167.

Table 95. iBMServeRAIDArrayRebuildDetected

Description	Event attribute	Value
"Informational: Rebuilding Array %d on Controller %d."		
	iBMServeRAIDArrayRebuildDetected OID	1.3.6.1.4.1.2.6.167.2.322
	iBMServeRAIDArrayRebuildDetectedArrayID	1.3.6.1.4.1.2.6.167.2.1.3.9
	iBMServeRAIDArrayRebuildDetectedAdapterID	1.3.6.1.4.1.2.6.167.2.1.3.1

iBMServeRAIDArrayRebuildComplete

This event occurs when a ServeRAID array rebuild operation is completed. The MIB file is ibmServeRAID.mib. The TRAP-TYPE = 323, the enterprise is ibmServeRaidMIB, the enterprise OID=1.3.6.1.4.1.2.6.167.

Table 96. iBMServeRAIDArrayRebuildComplete

Description	Event attribute	Value
"Informational: Rebuild complete on Array of %d of Controller %d."		

Table 96. iBMServeRAIDArrayRebuildComplete (continued)

Description	Event attribute	Value
	iBMServeRAIDArrayRebuildComplete OID	1.3.6.1.4.1.2.6.167.2.323
	iBMServeRAIDArrayRebuildCompleteArrayID	1.3.6.1.4.1.2.6.167.2.1.3.9
	iBMServeRAIDArrayRebuildCompleteAdapterID	1.3.6.1.4.1.2.6.167.2.1.3.1

iBMServeRAIDArrayRebuildFail

This event occurs when a ServeRAID array rebuild operation has failed. The MIB file is ibmServeRAID.mib. The TRAP-TYPE = 324, the enterprise is ibmServeRaidMIB, the enterprise OID=1.3.6.1.4.1.2.6.167.

Table 97. iBMServeRAIDArrayRebuildFail

Description	Event attribute	Value
"Error: Rebuild failed on Array %d of Controller %d."		
	iBMServeRAIDArrayRebuildFail OID	1.3.6.1.4.1.2.6.167.2.324
	iBMServeRAIDArrayRebuildFailArrayID	1.3.6.1.4.1.2.6.167.2.1.3.9
	iBMServeRAIDArrayRebuildFailAdapterID	1.3.6.1.4.1.2.6.167.2.1.3.1
	iBMServeRAIDArrayRebuildFailErrorCode	1.3.6.1.4.1.2.6.167.2.1.3.7

iBMServeRAIDArraysyncDetected

This event occurs when a ServeRAID array synchronization is detected. The MIB file is ibmServeRAID.mib. The TRAP-TYPE = 325, the enterprise is ibmServeRaidMIB, the enterprise OID=1.3.6.1.4.1.2.6.167.

Table 98. iBMServeRAIDArraysyncDetected

Description	Event attribute	Value
"Informational: synchronizing Array %d on Controller %d."		

Table 98. iBMServeRAIDArraysyncDetected (continued)

Description	Event attribute	Value
	iBMServeRAIDArraysyncDetected OID	1.3.6.1.4.1.2.6.167.2.325
	iBMServeRAIDArraysyncDetectedArrayID	1.3.6.1.4.1.2.6.167.2.1.3.9
	iBMServeRAIDArraysyncDetectedAdapterID	1.3.6.1.4.1.2.6.167.2.1.3.1

iBMServeRAIDArraysyncComplete

This event occurs when a ServeRAID array synchronization is completed. The MIB file is ibmServeRAID.mib. The TRAP-TYPE = 326, the enterprise is ibmServeRaidMIB, the enterprise OID=1.3.6.1.4.1.2.6.167.

Table 99. iBMServeRAIDArraysyncComplete

Description	Event attribute	Value
"Informational: synchronization complete on Array %d of Controller %d."		
	iBMServeRAIDArraysyncComplete OID	1.3.6.1.4.1.2.6.167.2.326
	iBMServeRAIDArraysyncCompleteArrayID	1.3.6.1.4.1.2.6.167.2.1.3.9
	iBMServeRAIDArraysyncCompletdAdapterID	1.3.6.1.4.1.2.6.167.2.1.3.1

iBMServeRAIDArraysyncFail

This event occurs when a ServeRAID array synchronization has failed. The MIB file is ibmServeRAID.mib. The TRAP-TYPE = 327, the enterprise is ibmServeRaidMIB, the enterprise OID=1.3.6.1.4.1.2.6.167.

Table 100. iBMServeRAIDArraysyncFail

Description	Event attribute	Value
"Error: synchronization failed on Array %d of Controller %d."		

Table 100. iBMServeRAIDArraysyncFail (continued)

Description	Event attribute	Value
	iBMServeRAIDArraysyncFail OID	1.3.6.1.4.1.2.6.167.2.327
	iBMServeRAIDArraysyncFailArrayID	1.3.6.1.4.1.2.6.167.2.1.3.9
	iBMServeRAIDArraysyncFailAdapterID	1.3.6.1.4.1.2.6.167.2.1.3.1
	iBMServeRAIDArraysyncFailErrorCode	1.3.6.1.4.1.2.6.167.2.1.3.7

iBMServeRAIDArrayFlashCopyDetected

This event occurs when a ServeRAID array FlashCopy operation is detected. The MIB file is ibmServeRAID.mib. The TRAP-TYPE = 328, the enterprise is ibmServeRaidMIB, the enterprise OID=1.3.6.1.4.1.2.6.167.

Table 101. iBMServeRAIDArrayFlashCopyDetected

Description	Event attribute	Value
"Informational: Flashcopying Array %d on Controller %d."		
	iBMServeRAIDArrayFlashCopyDetected OID	1.3.6.1.4.1.2.6.167.2.328
	iBMServeRAIDArrayFlashCopyDetectedArrayID	1.3.6.1.4.1.2.6.167.2.1.3.9
	iBMServeRAIDArrayFlashCopyDetectedAdapterID	1.3.6.1.4.1.2.6.167.2.1.3.1

iBMServeRAIDArrayFlashCopyComplete

This event occurs when the ServeRAID array FlashCopy operation is completed. The MIB file is ibmServeRAID.mib. The TRAP-TYPE = 329, the enterprise is ibmServeRaidMIB, the enterprise OID=1.3.6.1.4.1.2.6.167.

Table 102. iBMServeRAIDArrayFlashCopyComplete

Description	Event attribute	Value
"Informational: FlashCopy complete on Array %d of Controller %d."		

Table 102. iBMServeRAIDArrayFlashCopyComplete (continued)

Description	Event attribute	Value
	iBMServeRAIDArrayFlashCopyComplete OID	1.3.6.1.4.1.2.6.167.2.329
	iBMServeRAIDArrayFlashCopyCompleteArrayID	1.3.6.1.4.1.2.6.167.2.1.3.9
	iBMServeRAIDArrayFlashCopyCompleteAdapterID	1.3.6.1.4.1.2.6.167.2.1.3.1

iBMServeRAIDArrayFlashCopyFail

This event occurs when a ServeRAID array FlashCopy operation has failed. The MIB file is ibmServeRAID.mib. The TRAP-TYPE = 330, the enterprise is ibmServeRaidMIB, the enterprise OID=1.3.6.1.4.1.2.6.167.

Table 103. iBMServeRAIDArrayFlashCopyFail

Description	Event attribute	Value
"Error: Flashcopy failed on Array %d of Controller %d."		
	iBMServeRAIDArrayFlashCopyFail OID	1.3.6.1.4.1.2.6.167.2.330
	iBMServeRAIDArrayFlashCopyFailArrayID	1.3.6.1.4.1.2.6.167.2.1.3.9
	iBMServeRAIDArrayFlashCopyFailAdapterID	1.3.6.1.4.1.2.6.167.2.1.3.1
	iBMServeRAIDArrayFlashCopyFailErrorCode	1.3.6.1.4.1.2.6.167.2.1.3.7

iBMServeRAIDLogicalDriveUnblocked

This event occurs when a ServeRAID logical drive is unblocked. The MIB file is ibmServeRAID.mib. The TRAP-TYPE = 331, the enterprise is ibmServeRaidMIB, the enterprise OID=1.3.6.1.4.1.2.6.167.

Table 104. iBMServeRAIDLogicalDriveUnblocked

Description	Event attribute	Value
"Informational: Logical Drive %d is unblocked on Controller %d."		
	iBMServeRAIDLogicalDriveUnblocked	1.3.6.1.4.1.2.6.167.2.331

Table 104. iBMServeRAIDLogicalDriveUnblocked (continued)

Description	Event attribute	Value
	iBMServeRAIDLogicalDriveUnblockedLogicalDriveID	1.3.6.1.4.1.2.6.167.2.1.3.2
	iBMServeRAIDLogicalDriveUnblockedAdapterID	1.3.6.1.4.1.2.6.167.2.1.3.1

iBMServeRAIDCompactionDetected

This event occurs when a ServeRAID compaction operation is detected. The MIB file is ibmServeRAID.mib. The TRAP-TYPE = 332, the enterprise is ibmServeRaidMIB, the enterprise OID=1.3.6.1.4.1.2.6.167.

Table 105. iBMServeRAIDCompactionDetected

Description	Event attribute	Value
"Informational: Compacting Logical Drive %d on Controller %d."		
	iBMServeRAIDCompactionDetected	1.3.6.1.4.1.2.6.167.2.332
	iBMServeRAIDCompactionDetectedServerName	1.3.6.1.4.1.2.6.167.2.1.3.8
	iBMServeRAIDCompactionDetectedLogicalDriveID	1.3.6.1.4.1.2.6.167.2.1.3.2
	iBMServeRAIDCompactionDetectedAdapterID	1.3.6.1.4.1.2.6.167.2.1.3.1

iBMServeRAIDCompactionComplete

This event occurs when a ServeRAID compaction operation is completed. The MIB file is ibmServeRAID.mib. The TRAP-TYPE = 333, the enterprise is ibmServeRaidMIB, the enterprise OID=1.3.6.1.4.1.2.6.167.

Table 106. iBMServeRAIDCompactionComplete

Description	Event attribute	Value
"Informational: Compaction complete		
on Logical Drive %d of Controller %d."		

Table 106. iBMServeRAIDCompactionComplete (continued)

Description	Event attribute	Value
	iBMServeRAIDCompactionComplete	1.3.6.1.4.1.2.6.167.2.333
	iBMServeRAIDCompactionCompleteServerName	1.3.6.1.4.1.2.6.167.2.1.3.8
	iBMServeRAIDCompactionCompleteLogicalDriveID 1.3.6.1.4.1.2.6.167.2.1.3.2	
	iBMServeRAIDCompactionCompleteAdapterID	1.3.6.1.4.1.2.6.167.2.1.3.1

iBMServeRAIDCompactionFail

This event occurs when a ServeRAID compaction operation has failed. The MIB file is ibmServeRAID.mib. The TRAP-TYPE = 334, the enterprise is ibmServeRaidMIB, the enterprise OID=1.3.6.1.4.1.2.6.167.

Table 107. iBMServeRAIDCompactionFail

Description	Event attribute	Value
"Error: Compaction failed on Logical Drive %d of Controller %d."		
	iBMServeRAIDCompactionFail	1.3.6.1.4.1.2.6.167.2.334
	iBMServeRAIDCompactionFailServerName	1.3.6.1.4.1.2.6.167.2.1.3.8
	iBMServeRAIDCompactionFailLogicalDriveID	1.3.6.1.4.1.2.6.167.2.1.3.2
	iBMServeRAIDCompactionFailAdapterID	1.3.6.1.4.1.2.6.167.2.1.3.1
	iBMServeRAIDCompactionFailErrorCode	1.3.6.1.4.1.2.6.167.2.1.3.7

iBMServeRAIDExpansionDetected

This event occurs when a ServeRAID expansion operation is detected. The MIB file is ibmServeRAID.mib. The TRAP-TYPE = 335, the enterprise is ibmServeRaidMIB, the enterprise OID=1.3.6.1.4.1.2.6.167.

Table 108. iBMServeRAIDExpansionDetected

Description	Event attribute	Value
"Informational: Expanding Logical Drive %d on Controller %d."		
	iBMServeRAIDExpansionDetected	1.3.6.1.4.1.2.6.167.2.335
	iBMServeRAIDExpansionDetectedServerName	1.3.6.1.4.1.2.6.167.2.1.3.8
	iBMServeRAIDExpansionDetectedLogicalDriveID	1.3.6.1.4.1.2.6.167.2.1.3.2
	iBMServeRAIDExpansionDetectedAdapterID	1.3.6.1.4.1.2.6.167.2.1.3.1

iBMServeRAIDExpansionComplete

This event occurs when a ServeRAID expansion operation is completed. The MIB file is ibmServeRAID.mib. The TRAP-TYPE = 336, the enterprise is ibmServeRaidMIB, the enterprise OID=1.3.6.1.4.1.2.6.167.

Table 109. iBMServeRAIDExpansionComplete

Description	Event attribute	Value
"Informational: Expansion complete on Logical Drive %d of Controller %d."		
	iBMServeRAIDExpansionComplete	1.3.6.1.4.1.2.6.167.2.336
	iBMServeRAIDExpansionCompleteServerName	1.3.6.1.4.1.2.6.167.2.1.3.8
	iBMServeRAIDExpansionCompleteLogicalDriveID	1.3.6.1.4.1.2.6.167.2.1.3.2
	iBMServeRAIDExpansionCompleteAdapterID	1.3.6.1.4.1.2.6.167.2.1.3.1

iBMServeRAIDExpansionFail

This event occurs when a ServeRAID expansion operation has failed. The MIB file is ibmServeRAID.mib. The TRAP-TYPE = 337, the enterprise is ibmServeRaidMIB, the enterprise OID=1.3.6.1.4.1.2.6.167.

Table 110. iBMServeRAIDExpansionFail

Description	Event attribute	Value
"Error: Expansion failed on Logical Drive %d of Controller %d."		
	iBMServeRAIDExpansionFail	1.3.6.1.4.1.2.6.167.2.337
	iBMServeRAIDExpansionFailServerName	1.3.6.1.4.1.2.6.167.2.1.3.8
	iBMServeRAIDExpansionFailLogicalDriveID	1.3.6.1.4.1.2.6.167.2.1.3.2
	iBMServeRAIDExpansionFailAdapterID	1.3.6.1.4.1.2.6.167.2.1.3.1
	iBMServeRAIDExpansionFailErrorCode	1.3.6.1.4.1.2.6.167.2.1.3.7

iBMServeRAIDLogicalDriveCriticalPeriodic

This event occurs when a ServeRAID logical drive is in a critical state. The MIB file is ibmServeRAID.mib. The TRAP-TYPE = 338, the enterprise is ibmServeRaidMIB, the enterprise OID=1.3.6.1.4.1.2.6.167.

Table 111. iBMServeRAIDLogicalDriveCriticalPeriodic

Description	Event attribute	Value
"Warning: Periodic scan found 1 or more critical logical drives on Controller %d."		
	iBMServeRAIDLogicalDriveCriticalPeriodic	1.3.6.1.4.1.2.6.167.2.338
	iBMServeRAIDLogicalDriveCriticalPeriodicServerName	1.3.6.1.4.1.2.6.167.2.1.3.8
	iBMServeRAIDLogicalDriveCriticalPeriodicAdapterID	1.3.6.1.4.1.2.6.167.2.1.3.1

iBMServeRAIDCopyBackDetected

This event occurs when a ServeRAID controller detects a copy back in progress on a logical drive. The MIB file is ibmServeRAID.mib. The TRAP-TYPE = 339, the enterprise is ibmServeRaidMIB, the enterprise OID=1.3.6.1.4.1.2.6.167. This event is new in IBM Director 4.20.

Table 112. iBMServeRAIDCopyBackDetected

Description	Event attribute	Value
"Informational: Copy back in progress on Logical Drive %d on Controller %d."		
	iBMServeRAIDCopyBackDetected	1.3.6.1.4.1.2.6.167.2.339
	iBMServeRAIDCopyBackDetectedServerName	1.3.6.1.4.1.2.6.167.2.1.3.8
	iBMServeRAIDCopyBackDetectedAdapterID	1.3.6.1.4.1.2.6.167.2.1.3.1

iBMServeRAIDCopyBackComplete

This event occurs when a ServeRAID controller detects that a copy back has completed on a logical drive. The MIB file is ibmServeRAID.mib. The TRAP-TYPE = 340, the enterprise is ibmServeRaidMIB, the enterprise OID=1.3.6.1.4.1.2.6.167. This event is new in IBM Director 4.20.

Table 113. iBMServeRAIDCopyBackComplete

Description	Event attribute	Value
"Informational: Copy back complete on Logical Drive %d of Controller %d."		
	iBMServeRAIDCopyBackComplete	1.3.6.1.4.1.2.6.167.2.340
	iBMServeRAIDCopyBackCompleteServerName	1.3.6.1.4.1.2.6.167.2.1.3.8
	iBMServeRAIDCopyBackCompleteAdapterID	1.3.6.1.4.1.2.6.167.2.1.3.1

iBMServeRAIDCopyBackFail

This event occurs when a ServeRAID controller detects that a copy back has failed on a logical drive. The MIB file is ibmServeRAID.mib. The TRAP-TYPE = 341, the enterprise is ibmServeRaidMIB, the enterprise OID=1.3.6.1.4.1.2.6.167. This event is new in IBM Director 4.20.

Table 114. iBMServeRAIDCopyBackFail

Description	Event attribute	Value
"Error: Copy back failed on Logical Drive %d of Controller %d."		
	iBMServeRAIDCopyBackFail	1.3.6.1.4.1.2.6.167.2.341
	iBMServeRAIDCopyBackFailServerName	1.3.6.1.4.1.2.6.167.2.1.3.8
	iBMServeRAIDCopyBackFailAdapterID	1.3.6.1.4.1.2.6.167.2.1.3.1
	iBMServeRAIDCopyBackFailErrorCode	1.3.6.1.4.1.2.6.167.2.1.3.7

iBMServeRAIDInitDetected

This event occurs when a ServeRAID controller detects that a logical drive is initializing. The MIB file is ibmServeRAID.mib. The TRAP-TYPE = 342, the enterprise is ibmServeRaidMIB, the enterprise OID=1.3.6.1.4.1.2.6.167. This event is new in IBM Director 4.20.

Table 115. iBMServeRAIDInitDetected

Description	Event attribute	Value
"Informational: Initialization in progress on Logical Drive %d on Controller %d."		
	iBMServeRAIDInitDetected	1.3.6.1.4.1.2.6.167.2.342
	iBMServeRAIDInitDetectedServerName	1.3.6.1.4.1.2.6.167.2.1.3.8
	iBMServeRAIDInitDetectedAdapterID	1.3.6.1.4.1.2.6.167.2.1.3.1

iBMServeRAIDInitComplete

This event occurs when a ServeRAID controller detects that a logical drive has completed initialization. The MIB file is ibmServeRAID.mib. The TRAP-TYPE = 343, the enterprise is ibmServeRaidMIB, the enterprise OID=1.3.6.1.4.1.2.6.167. This event is new in IBM Director 4.20.

Table 116. iBMServeRAIDInitComplete

Description	Event attribute	Value
"Informational: Initialization complete on Logical Drive %d of Controller %d."		
	iBMServeRAIDInitComplete	1.3.6.1.4.1.2.6.167.2.343
	iBMServeRAIDInitCompleteServerName	1.3.6.1.4.1.2.6.167.2.1.3.8
	iBMServeRAIDInitCompleteAdapterID	1.3.6.1.4.1.2.6.167.2.1.3.1

iBMServeRAIDInitFail

This event occurs when a ServeRAID controller detects that a logical drive initialization has failed. The MIB file is ibmServeRAID.mib. The TRAP-TYPE = 344, the enterprise is ibmServeRaidMIB, the enterprise OID=1.3.6.1.4.1.2.6.167. This event is new in IBM Director 4.20.

Table 117. iBMServeRAIDInitFail

Description	Event attribute	Value
"Error: Initialization failed on Logical Drive %d of Controller %d."		
	iBMServeRAIDInitFail	1.3.6.1.4.1.2.6.167.2.344
	iBMServeRAIDInitFailServerName	1.3.6.1.4.1.2.6.167.2.1.3.8
	iBMServeRAIDInitFailAdapterID	1.3.6.1.4.1.2.6.167.2.1.3.1
	iBMServeRAIDInitFailErrorCode	1.3.6.1.4.1.2.6.167.2.1.3.7

iBMServeRAIDLogicalDriveOK

This event occurs when a ServeRAID controller detects that a logical drive is normal. The MIB file is ibmServeRAID.mib. The TRAP-TYPE = 345, the enterprise is ibmServeRaidMIB, the enterprise OID=1.3.6.1.4.1.2.6.167. This event is new in IBM Director 4.20.

Table 118. iBMServeRAIDLogicalDriveOK

Description	Event attribute	Value
"Informational: Logical Drive %d of Controller %d is normal."		
	iBMServeRAIDLogicalDriveOK	1.3.6.1.4.1.2.6.167.2.345
	iBMServeRAIDLogicalDriveOKServerName	1.3.6.1.4.1.2.6.167.2.1.3.8
	iBMServeRAIDLogicalDriveOKAdapterID	1.3.6.1.4.1.2.6.167.2.1.3.1

iBMServeRAIDLogicalDriveAdded

This event occurs when a ServeRAID controller detects that a logical drive has been added. The MIB file is ibmServeRAID.mib. The TRAP-TYPE = 346, the enterprise is ibmServeRaidMIB, the enterprise OID=1.3.6.1.4.1.2.6.167. This event is new in IBM Director 4.20.

Table 119. iBMServeRAIDLogicalDriveAdded

Description	Event attribute	Value
"Informational: Added Logical Drive %d of Controller %d."		
	iBMServeRAIDLogicalDriveAdded	1.3.6.1.4.1.2.6.167.2.346
	iBMServeRAIDLogicalDriveAddedServerName	1.3.6.1.4.1.2.6.167.2.1.3.8
	iBMServeRAIDLogicalDriveAddedAdapterID	1.3.6.1.4.1.2.6.167.2.1.3.1

iBMServeRAIDLogicalDriveRemoved

This event occurs when a ServeRAID controller detects that a logical drive has been removed. The MIB file is ibmServeRAID.mib. The TRAP-TYPE = 347, the enterprise is ibmServeRaidMIB, the enterprise OID=1.3.6.1.4.1.2.6.167. This event is new in IBM Director 4.20.

Table 120. iBMServeRAIDLogicalDriveRemoved

Description	Event attribute	Value
"Informational: Removed Logical Drive %d of Controller %d."		
	iBMServeRAIDLogicalDriveRemoved	1.3.6.1.4.1.2.6.167.2.347
	iBMServeRAIDLogicalDriveRemovedServerName	1.3.6.1.4.1.2.6.167.2.1.3.8
	iBMServeRAIDLogicalDriveRemovedAdapterID	1.3.6.1.4.1.2.6.167.2.1.3.1

iBMServeRAIDDefunctDrive

This event occurs when a ServeRAID physical drive in a defunct state is detected. The MIB file is ibmServeRAID.mib. The TRAP-TYPE = 401, the enterprise is ibmServeRaidMIB, the enterprise OID=1.3.6.1.4.1.2.6.167.

Table 121. iBMServeRAIDDefunctDrive

Description	Event attribute	Value
"Error: Defunct drive on Controller %d, Channel %d, SCSI ID %d."		
	iBMServeRAIDDefunctDrive	1.3.6.1.4.1.2.6.167.2.401
	iBMServeRAIDDefunctDriveServerName	1.3.6.1.4.1.2.6.167.2.1.3.8
	iBMServeRAIDDefunctDriveAdapterID	1.3.6.1.4.1.2.6.167.2.1.3.1
	iBMServeRAIDDefunctDriveChannelID	1.3.6.1.4.1.2.6.167.2.1.3.3
	iBMServeRAIDDefunctDriveSCSIID	1.3.6.1.4.1.2.6.167.2.1.3.4

iBMServeRAIDPFADrive

This event occurs when a ServeRAID physical drive with a PFA is detected. The MIB file is ibmServeRAID.mib. The TRAP-TYPE = 402, the enterprise is ibmServeRaidMIB, the enterprise OID=1.3.6.1.4.1.2.6.167.

Table 122. iBMServeRAIDPFADrive

Description	Event attribute	Value
"Warning: PFA drive on Controller %d, Channel %d, SCSI ID %d."		
	iBMServeRAIDPFADrive	1.3.6.1.4.1.2.6.167.2.402
	iBMServeRAIDPFADriveServerName	1.3.6.1.4.1.2.6.167.2.1.3.8
	iBMServeRAIDPFADriveAdapterID	1.3.6.1.4.1.2.6.167.2.1.3.1
	iBMServeRAIDPFADriveChannelID	1.3.6.1.4.1.2.6.167.2.1.3.3
	iBMServeRAIDPFADriveSCSIID	1.3.6.1.4.1.2.6.167.2.1.3.4

iBMServeRAIDDefunctReplaced

This event occurs when a ServeRAID defunct physical drive is replaced. The MIB file is ibmServeRAID.mib. The TRAP-TYPE = 403, the enterprise is ibmServeRaidMIB, the enterprise OID=1.3.6.1.4.1.2.6.167.

Table 123. iBMServeRAIDDefunctReplaced

	Event attribute	Value
"Informational: A drive is set to Hot-Spare on Controller %d, Channel %d, SCSI ID %d."		
	iBMServeRAIDDefunctReplaced	1.3.6.1.4.1.2.6.167.2.403
	iBMServeRAIDDefunctReplacedServerName	1.3.6.1.4.1.2.6.167.2.1.3.8
	iBMServeRAIDDefunctReplacedAdapterID	1.3.6.1.4.1.2.6.167.2.1.3.1
	iBMServeRAIDDefunctReplacedChannelID	1.3.6.1.4.1.2.6.167.2.1.3.3
	iBMServeRAIDDefunctReplacedSCSIID	1.3.6.1.4.1.2.6.167.2.1.3.4

iBMServeRAIDDefunctDriveFRU

This event occurs when the field-replaceable unit (FRU) number is identified for a ServeRAID defunct

physical drive. The MIB file is ibmServeRAID.mib. The TRAP-TYPE = 404, the enterprise is ibmServeRaidMIB, the enterprise OID=1.3.6.1.4.1.2.6.167.

Table 124. iBMServeRAIDDefunctDriveFRU

Description	Event attribute	Value
"Error: Defunct drive (FRU Part # %d) on controller %d, channel %d, SCSI ID %d."		
	iBMServeRAIDDefunctDriveFRU	1.3.6.1.4.1.2.6.167.2.404
	iBMServeRAIDDefunctDriveFRUServerName	1.3.6.1.4.1.2.6.167.2.1.3.8
	iBMServeRAIDDefunctDriveFRUFRU	1.3.6.1.4.1.2.6.167.2.1.3.10
	iBMServeRAIDDefunctDriveFRUAdapterID	1.3.6.1.4.1.2.6.167.2.1.3.1
	iBMServeRAIDDefunctDriveFRUChannelID	1.3.6.1.4.1.2.6.167.2.1.3.3
	iBMServeRAIDDefunctDriveFRUSCSIID	1.3.6.1.4.1.2.6.167.2.1.3.4

iBMServeRAIDPFADriveFRU

This event occurs when the FRU number is identified for a ServeRAID physical drive on which a PFA has been detected. The MIB file is ibmServeRAID.mib. The TRAP-TYPE = 405, the enterprise is ibmServeRaidMIB, the enterprise OID=1.3.6.1.4.1.2.6.167.

Table 125. iBMServeRAIDPFADriveFRU

Descriptions	Event attribute	Value
"Warning: PFA drive (FRU Part # %d) on Controller %d, Channel %d, SCSI ID %d."		

Table 125. iBMServeRAIDPFADriveFRU (continued)

Descriptions	Event attribute	Value
	iBMServeRAIDPFADriveFRU	1.3.6.1.4.1.2.6.167.2.405
	iBMServeRAIDPFADriveFRUServerName	1.3.6.1.4.1.2.6.167.2.1.3.8
	iBMServeRAIDPFADriveFRUFRU	1.3.6.1.4.1.2.6.167.2.1.3.10
	iBMServeRAIDPFADriveFRUAdapterID	1.3.6.1.4.1.2.6.167.2.1.3.1
	iBMServeRAIDPFADriveFRUChannelID	1.3.6.1.4.1.2.6.167.2.1.3.3
	iBMServeRAIDPFADriveFRUSCSIID	1.3.6.1.4.1.2.6.167.2.1.3.4

iBMServeRAIDUnsupportedDrive

This event occurs when an unsupported physical drive is detected in a ServeRAID configuration. The MIB file is ibmServeRAID.mib. The TRAP-TYPE = 406, the enterprise is ibmServeRaidMIB, the enterprise OID=1.3.6.1.4.1.2.6.167.

Table 126. iBMServeRAIDUnsupportedDrive

Description	Event attribute	Value
"Warning: Unsupported physical drive found on Controller %d, Channel %d, SCSI ID %d."		
	iBMServeRAIDUnsupportedDrive	1.3.6.1.4.1.2.6.167.2.406
	iBMServeRAIDUnsupportedDriveServerName	1.3.6.1.4.1.2.6.167.2.1.3.8
	iBMServeRAIDUnsupportedDriveAdapterID	1.3.6.1.4.1.2.6.167.2.1.3.1
	iBMServeRAIDUnsupportedDriveChanneIID	1.3.6.1.4.1.2.6.167.2.1.3.3
	iBMServeRAIDUnsupportedDriveSCSIID	1.3.6.1.4.1.2.6.167.2.1.3.4

iBMServeRAIDDriveAdded

This event occurs when a physical drive is added to a ServeRAID configuration. The MIB file is

ibmServeRAID.mib. The TRAP-TYPE = 407, the enterprise is ibmServeRaidMIB, the enterprise OID=1.3.6.1.4.1.2.6.167. This event is new in IBM Director 4.20.

Table 127. iBMServeRAIDDriveAdded

Description	Event attribute	Value
"Informational: Drive added on Controller %d, Channel %d, Device ID %d."		
	iBMServeRAIDDriveAdded	1.3.6.1.4.1.2.6.167.2.407
	iBMServeRAIDDriveAddedServerName	1.3.6.1.4.1.2.6.167.2.1.3.8
	iBMServeRAIDDriveAddedAdapterID	1.3.6.1.4.1.2.6.167.2.1.3.1
	iBMServeRAIDDriveAddedChannelID	1.3.6.1.4.1.2.6.167.2.1.3.3
	iBMServeRAIDDriveAddedSCSIID	1.3.6.1.4.1.2.6.167.2.1.3.4

iBMServeRAIDDriveRemoved

This event occurs when a physical drive is removed from a ServeRAID configuration. The MIB file is ibmServeRAID.mib. The TRAP-TYPE = 408, the enterprise is ibmServeRaidMIB, the enterprise OID=1.3.6.1.4.1.2.6.167. This event is new in IBM Director 4.20.

Table 128. iBMServeRAIDDriveRemoved

Description	Event attribute	Value
"Informational: Drive removed on Controller %d, Channel %d, Device ID %d."		

Table 128. iBMServeRAIDDriveRemoved (continued)

Description	Event attribute	Value
	iBMServeRAIDDriveRemoved	1.3.6.1.4.1.2.6.167.2.408
	iBMServeRAIDDriveRemovedServerName	1.3.6.1.4.1.2.6.167.2.1.3.8
	iBMServeRAIDDriveRemovedAdapterID	1.3.6.1.4.1.2.6.167.2.1.3.1
	iBMServeRAIDDriveRemovedChannelID	1.3.6.1.4.1.2.6.167.2.1.3.3
	iBMServeRAIDDriveRemovedSCSIID	1.3.6.1.4.1.2.6.167.2.1.3.4

iBMServeRAIDDriveClearDetected

This event occurs when a ServeRAID clear operation is in progress. The MIB file is ibmServeRAID.mib. The TRAP-TYPE = 409, the enterprise is ibmServeRaidMIB, the enterprise OID=1.3.6.1.4.1.2.6.167. This event is new in IBM Director 4.20.

Table 129. iBMServeRAIDDriveClearDetected

Description	Event attribute	Value
"Informational: Clear in progress on Controller %d, Channel %d, Device ID %d."		
	iBMServeRAIDDriveClearDetected	1.3.6.1.4.1.2.6.167.2.409
	iBMServeRAIDDriveClearDetectedServerName	1.3.6.1.4.1.2.6.167.2.1.3.8
	iBMServeRAIDDriveClearDetectedAdapterID	1.3.6.1.4.1.2.6.167.2.1.3.1
	iBMServeRAIDDriveClearDetectedChannelID	1.3.6.1.4.1.2.6.167.2.1.3.3
	iBMServeRAIDDriveClearDetectedSCSIID	1.3.6.1.4.1.2.6.167.2.1.3.4

iBMServeRAIDDriveClearComplete

This event occurs when a ServeRAID clear operation has completed. The MIB file is ibmServeRAID.mib. The TRAP-TYPE = 410, the enterprise is ibmServeRaidMIB, the enterprise OID=1.3.6.1.4.1.2.6.167. This event is new in IBM Director 4.20.

Table 130. iBMServeRAIDDriveClearComplete

Description	Event attribute	Value
"Informational: Clear complete on Controller %d, Channel %d, Device ID %d."		
	iBMServeRAIDDriveClearComplete	1.3.6.1.4.1.2.6.167.2.410
	iBMServeRAIDDriveClearCompleteServerName	1.3.6.1.4.1.2.6.167.2.1.3.8
	iBMServeRAIDDriveClearCompleteAdapterID	1.3.6.1.4.1.2.6.167.2.1.3.1
	iBMServeRAIDDriveClearCompleteChannelID	1.3.6.1.4.1.2.6.167.2.1.3.3
	iBMServeRAIDDriveClearCompleteSCSIID	1.3.6.1.4.1.2.6.167.2.1.3.4

iBMServeRAIDDriveClearFail

This event occurs when a ServeRAID clear operation has failed. The MIB file is ibmServeRAID.mib. The TRAP-TYPE = 411, the enterprise is ibmServeRaidMIB, the enterprise OID=1.3.6.1.4.1.2.6.167. This event is new in IBM Director 4.20.

Table 131. iBMServeRAIDDriveClearFail

Description	Event attribute	Value
"Error: Clear failed on Controller %d, Channel %d, Device ID %d."		
	iBMServeRAIDDriveClearFail	1.3.6.1.4.1.2.6.167.2.411
	iBMServeRAIDDriveClearFailServerName	1.3.6.1.4.1.2.6.167.2.1.3.8
	iBMServeRAIDDriveClearFailAdapterID	1.3.6.1.4.1.2.6.167.2.1.3.1
	iBMServeRAIDDriveClearFailChannelID	1.3.6.1.4.1.2.6.167.2.1.3.3
	iBMServeRAIDDriveClearFailSCSIID	1.3.6.1.4.1.2.6.167.2.1.3.4
	iBMServeRAIDDriveClearFailErrorCode	1.3.6.1.4.1.2.6.167.2.1.3.7

iBMServeRAIDDriveSyncDetected

This event occurs when a ServeRAID drive synchronization is in progress. The MIB file is ibmServeRAID.mib. The TRAP-TYPE = 412, the enterprise is ibmServeRaidMIB, the enterprise OID=1.3.6.1.4.1.2.6.167. This event is new in IBM Director 4.20.

Table 132. iBMServeRAIDDriveSyncDetected

Description	Event attribute	Value
"Informational: Synchronization in progress on Controller %d, Channel %d, Device ID %d."		
	iBMServeRAIDDriveSyncDetected	1.3.6.1.4.1.2.6.167.2.412
	iBMServeRAIDDriveSyncDetectedServerName	1.3.6.1.4.1.2.6.167.2.1.3.8
	iBMServeRAIDDriveSyncDetectedAdapterID	1.3.6.1.4.1.2.6.167.2.1.3.1
	iBMServeRAIDDriveSyncDetectedChannelID	1.3.6.1.4.1.2.6.167.2.1.3.3
	iBMServeRAIDDriveSyncDetectedSCSIID	1.3.6.1.4.1.2.6.167.2.1.3.4

iBMServeRAIDDriveSyncComplete

This event occurs when a ServeRAID drive synchronization has completed. The MIB file is ibmServeRAID.mib. The TRAP-TYPE = 413, the enterprise is ibmServeRaidMIB, the enterprise OID=1.3.6.1.4.1.2.6.167. This event is new in IBM Director 4.20.

Table 133. iBMServeRAIDDriveSyncComplete

Description	Event attribute	Value
"Informational: Synchronization complete on Controller %d, Channel %d, Device ID %d."		

Table 133. iBMServeRAIDDriveSyncComplete (continued)

Description	Event attribute	Value
	iBMServeRAIDDriveSyncComplete	1.3.6.1.4.1.2.6.167.2.413
	iBMServeRAIDDriveSyncCompleteServerName	1.3.6.1.4.1.2.6.167.2.1.3.8
	iBMServeRAIDDriveSyncCompleteAdapterID	1.3.6.1.4.1.2.6.167.2.1.3.1
	iBMServeRAIDDriveSyncCompleteChannelID	1.3.6.1.4.1.2.6.167.2.1.3.3
	iBMServeRAIDDriveSyncCompleteSCSIID	1.3.6.1.4.1.2.6.167.2.1.3.4

iBMServeRAIDDriveSyncFail

This event occurs when a ServeRAID drive synchronization has failed. The MIB file is ibmServeRAID.mib. The TRAP-TYPE = 414, the enterprise is ibmServeRaidMIB, the enterprise OID=1.3.6.1.4.1.2.6.167. This event is new in IBM Director 4.20.

Table 134. iBMServeRAIDDriveSyncFail

Description	Event attribute	Value
"Error: Synchronization failed on Controller %d, Channel %d, Device ID %d."		
	iBMServeRAIDDriveSyncFail	1.3.6.1.4.1.2.6.167.2.414
	iBMServeRAIDDriveSyncFailServerName	1.3.6.1.4.1.2.6.167.2.1.3.8
	iBMServeRAIDDriveSyncFailAdapterID	1.3.6.1.4.1.2.6.167.2.1.3.1
	iBMServeRAIDDriveSyncFailChanneIID	1.3.6.1.4.1.2.6.167.2.1.3.3
	iBMServeRAIDDriveSyncFailSCSIID	1.3.6.1.4.1.2.6.167.2.1.3.4
	iBMServeRAIDDriveSyncFailErrorCode	1.3.6.1.4.1.2.6.167.2.1.3.7

iBMServeRAIDDriveVerifyDetected

This event occurs when a ServeRAID verify operation is detected. The MIB file is ibmServeRAID.mib. The TRAP-TYPE = 415, the enterprise is ibmServeRaidMIB, the enterprise OID=1.3.6.1.4.1.2.6.167. This event is new in IBM Director 4.20.

Table 135. iBMServeRAIDDriveVerifyDetected

Description	Event attribute	Value
"Informational: Verify in progress on Controller %d, Channel %d, Device ID %d."		
	iBMServeRAIDDriveVerifyDetected	1.3.6.1.4.1.2.6.167.2.415
	iBMServeRAIDDriveVerifyDetectedServerName	1.3.6.1.4.1.2.6.167.2.1.3.8
	iBMServeRAIDDriveVerifyDetectedAdapterID	1.3.6.1.4.1.2.6.167.2.1.3.1
	iBMServeRAIDDriveVerifyDetectedChannelID	1.3.6.1.4.1.2.6.167.2.1.3.3
	iBMServeRAIDDriveVerifyDetectedSCSIID	1.3.6.1.4.1.2.6.167.2.1.3.4

iBMServeRAIDDriveVerifyComplete

This event occurs when a ServeRAID verify operation has completed. The MIB file is ibmServeRAID.mib. The TRAP-TYPE = 416, the enterprise is ibmServeRaidMIB, the enterprise OID=1.3.6.1.4.1.2.6.167. This event is new in IBM Director 4.20.

Table 136. iBMServeRAIDDriveVerifyComplete

Description	Event attribute	Value
"Informational: Verify complete on Controller %d, Channel %d, Device ID %d."		

Table 136. iBMServeRAIDDriveVerifyComplete (continued)

Description	Event attribute	Value
	iBMServeRAIDDriveVerifyComplete	1.3.6.1.4.1.2.6.167.2.416
	iBMServeRAIDDriveVerifyCompleteServerName	1.3.6.1.4.1.2.6.167.2.1.3.8
	iBMServeRAIDDriveVerifyCompleteAdapterID	1.3.6.1.4.1.2.6.167.2.1.3.1
	iBMServeRAIDDriveVerifyCompleteChannelID	1.3.6.1.4.1.2.6.167.2.1.3.3
	iBMServeRAIDDriveVerifyCompleteSCSIID	1.3.6.1.4.1.2.6.167.2.1.3.4

iBMServeRAIDDriveVerifyFail

This event occurs when a ServeRAID verify operation has failed. The MIB file is ibmServeRAID.mib. The TRAP-TYPE = 417, the enterprise is ibmServeRaidMIB, the enterprise OID=1.3.6.1.4.1.2.6.167. This event is new in IBM Director 4.20.

Table 137. iBMServeRAIDDriveVerifyFail

Description	Event attribute	Value
"Error: Verify failed on Controller %d, Channel %d, Device ID %d."		
	iBMServeRAIDDriveVerifyFail	1.3.6.1.4.1.2.6.167.2.417
	iBMServeRAIDDriveVerifyFailServerName	1.3.6.1.4.1.2.6.167.2.1.3.8
	iBMServeRAIDDriveVerifyFailAdapterID	1.3.6.1.4.1.2.6.167.2.1.3.1
	iBMServeRAIDDriveVerifyFailChanneIID	1.3.6.1.4.1.2.6.167.2.1.3.3
	iBMServeRAIDDriveVerifyFailSCSIID	1.3.6.1.4.1.2.6.167.2.1.3.4
	iBMServeRAIDDriveVerifyFailErrorCode	1.3.6.1.4.1.2.6.167.2.1.3.7

iBMServeRAIDEnclosureOK

This event occurs when an enclosure is functioning properly in a ServeRAID configuration. The MIB file is ibmServeRAID.mib. The TRAP-TYPE = 501, the enterprise is ibmServeRaidMIB, the enterprise OID=1.3.6.1.4.1.2.6.167.

Table 138, iBMServeRAIDEnclosureOK

Description	Event attribute	Value
"Informational: Enclosure device responding on Controller %d, Channel %d."		
	iBMServeRAIDEnclosureOK	1.3.6.1.4.1.2.6.167.2.501
	iBMServeRAIDEnclosureOKServerName	1.3.6.1.4.1.2.6.167.2.1.3.8
	iBMServeRAIDEnclosureOKAdapterID	1.3.6.1.4.1.2.6.167.2.1.3.1
	iBMServeRAIDEnclosureOKChannelID	1.3.6.1.4.1.2.6.167.2.1.3.3

iBMServeRAIDEnclosureFail

This event occurs when an enclosure has failed in a ServeRAID configuration. The MIB file is ibmServeRAID.mib. The TRAP-TYPE = 502, the enterprise is ibmServeRaidMIB, the enterprise OID=1.3.6.1.4.1.2.6.167.

Table 139. iBMServeRAIDEnclosureFail

Description	Event attribute	Value
"Error: Enclosure device not responding on Controller %d, Channel %d."		
	iBMServeRAIDEnclosureFail	1.3.6.1.4.1.2.6.167.2.502
	iBMServeRAIDEnclosureFailServerName	1.3.6.1.4.1.2.6.167.2.1.3.8
	iBMServeRAIDEnclosureFailAdapterID	1.3.6.1.4.1.2.6.167.2.1.3.1
	iBMServeRAIDEnclosureFailChanneIID	1.3.6.1.4.1.2.6.167.2.1.3.3

iBMServeRAIDEnclosureFanOk

This event occurs when an enclosure fan is functioning properly in a ServeRAID configuration. The MIB file is ibmServeRAID.mib. The TRAP-TYPE = 503, the enterprise is ibmServeRaidMIB, the enterprise OID=1.3.6.1.4.1.2.6.167.

Table 140, iBMServeRAIDEnclosureFanOk

Description	Extended attribute	Value
"Informational: Enclosure fan %d on Controller %d, Channel %d is now operational."		
	iBMServeRAIDEnclosureFanOk	1.3.6.1.4.1.2.6.167.2.503
	iBMServeRAIDEnclosureFanOkServerName	1.3.6.1.4.1.2.6.167.2.1.3.8
	iBMServeRAIDEnclosureFanOkFanID	1.3.6.1.4.1.2.6.167.2.1.3.5
	iBMServeRAIDEnclosureFanOkAdapterID	1.3.6.1.4.1.2.6.167.2.1.3.1
	iBMServeRAIDEnclosureFanOkChannelID	1.3.6.1.4.1.2.6.167.2.1.3.3

iBMServeRAIDFanFail

This event occurs when the ServeRAID enclosure fan has failed. The MIB file is ibmServeRAID.mib. The TRAP-TYPE = 504, the enterprise is ibmServeRaidMIB, the enterprise OID=1.3.6.1.4.1.2.6.167.

Table 141. iBMServeRAIDFanFail

Description	Extended attribute	Value
"Error: Enclosure fan %d on Controller %d, Channel %d is malfunctioning."		
	iBMServeRAIDFanFail	1.3.6.1.4.1.2.6.167.2.504
	iBMServeRAIDFanFailServerName	1.3.6.1.4.1.2.6.167.2.1.3.8
	iBMServeRAIDFanFailFanID	1.3.6.1.4.1.2.6.167.2.1.3.5
	iBMServeRAIDFanFailAdapterID	1.3.6.1.4.1.2.6.167.2.1.3.1
	iBMServeRAIDFanFailChannelID	1.3.6.1.4.1.2.6.167.2.1.3.3

iBMServeRAIDFanInstalled

This event occurs when an enclosure fan is installed in a ServeRAID configuration. The MIB file is ibmServeRAID.mib. The TRAP-TYPE = 505, the enterprise is ibmServeRaidMIB, the enterprise OID=1.3.6.1.4.1.2.6.167.

Table 142, iBMServeRAIDFanInstalled

Description	Event attribute	Value
"Informational: Enclosure fan %d on Controller %d, Channel %d has been installed."		
	iBMServeRAIDFanInstalled	1.3.6.1.4.1.2.6.167.2.505
	iBMServeRAIDFanInstalledServerName	1.3.6.1.4.1.2.6.167.2.1.3.8
	iBMServeRAIDFanInstalledFanID	1.3.6.1.4.1.2.6.167.2.1.3.5
	iBMServeRAIDFanInstalledAdapterID	1.3.6.1.4.1.2.6.167.2.1.3.1
	iBMServeRAIDFanInstalledChannelID	1.3.6.1.4.1.2.6.167.2.1.3.3

iBMServeRAIDFanRemoved

This event occurs when an enclosure fan is removed from a ServeRAID configuration. The MIB file is ibmServeRAID.mib. The TRAP-TYPE = 506, the enterprise is ibmServeRaidMIB, the enterprise OID=1.3.6.1.4.1.2.6.167.

Table 143. iBMServeRAIDFanRemoved

Enclosure	Event attribute	Value
"Warning: Enclosure fan %d on Controller %d, Channel %d has been removed."		

Table 143. iBMServeRAIDFanRemoved (continued)

Enclosure	Event attribute	Value
	iBMServeRAIDFanRemoved	1.3.6.1.4.1.2.6.167.2.506
	iBMServeRAIDFanRemovedServerName	1.3.6.1.4.1.2.6.167.2.1.3.8
	iBMServeRAIDFanRemovedFanID	1.3.6.1.4.1.2.6.167.2.1.3.5
	iBMServeRAIDFanRemovedAdapterID	1.3.6.1.4.1.2.6.167.2.1.3.1
	iBMServeRAIDFanRemovedChannelID	1.3.6.1.4.1.2.6.167.2.1.3.3

iBMServeRAIDTempOk

This event occurs when an enclosure temperature is within a normal range in a ServeRAID configuration. The MIB file is ibmServeRAID.mib. The TRAP-TYPE = 507, the enterprise is ibmServeRaidMIB, the enterprise OID=1.3.6.1.4.1.2.6.167.

Table 144. iBMServeRAIDTempOk

Description	Event attribute	Value
"Informational: Enclosure temperature is in normal range on Controller %d, Channel %d."		
	iBMServeRAIDTempOk	1.3.6.1.4.1.2.6.167.2.507
	iBMServeRAIDTempOkServerName	1.3.6.1.4.1.2.6.167.2.1.3.8
	iBMServeRAIDTempOkAdapterID	1.3.6.1.4.1.2.6.167.2.1.3.1
	iBMServeRAIDTempOkChannelID	1.3.6.1.4.1.2.6.167.2.1.3.3

iBMServeRAIDTempFail

This event occurs when an enclosure temperature exceeds a normal range in the ServeRAID configuration. The MIB file is ibmServeRAID.mib. The TRAP-TYPE = 508, the enterprise is ibmServeRaidMIB, the enterprise OID=1.3.6.1.4.1.2.6.167.

Table 145. iBMServeRAIDTempFail

Description	Event attribute	Value
"Error: Enclosure temperature is out of normal range on Controller %d, Channel %d."		
	iBMServeRAIDTempFail	1.3.6.1.4.1.2.6.167.2.508
	iBMServeRAIDTempFailServerName	1.3.6.1.4.1.2.6.167.2.1.3.8
	iBMServeRAIDTempFailAdapterID	1.3.6.1.4.1.2.6.167.2.1.3.1
	iBMServeRAIDTempFailChannelID	1.3.6.1.4.1.2.6.167.2.1.3.3

iBMServeRAIDPowerSupplyOk

This event occurs when an enclosure power supply is functioning properly in a ServeRAID configuration. The MIB file is ibmServeRAID.mib. The TRAP-TYPE = 509, the enterprise is ibmServeRaidMIB, the enterprise OID=1.3.6.1.4.1.2.6.167.

Table 146. iBMServeRAIDPowerSupplyOk

Description	Event attribute	Value
"Informational: Enclosure power supply %d on Controller, Channel %d is operational."		
	iBMServeRAIDPowerSupplyOk	1.3.6.1.4.1.2.6.167.2.509
	iBMServeRAIDPowerSupplyOkServerName	1.3.6.1.4.1.2.6.167.2.1.3.8
	iBMServeRAIDPowerSupplyOkPowerSupplyID	1.3.6.1.4.1.2.6.167.2.1.3.6
	iBMServeRAIDPowerSupplyOkAdapterID	1.3.6.1.4.1.2.6.167.2.1.3.1
	iBMServeRAIDPowerSupplyOkChannelID	1.3.6.1.4.1.2.6.167.2.1.3.3

iBMServeRAIDPowerSupplyFail

This event occurs when an enclosure power supply has failed in a ServeRAID configuration. The MIB file is ibmServeRAID.mib. The TRAP-TYPE = 510, the enterprise is ibmServeRaidMIB, the enterprise OID=1.3.6.1.4.1.2.6.167.

Table 147. iBMServeRAIDPowerSupplyFail

Description	Event attribute	Value
"Error: Enclosure power supply %d on Controller %d, Channel %d is malfunctioning."		
	iBMServeRAIDPowerSupplyFail	1.3.6.1.4.1.2.6.167.2.510
	iBMServeRAIDPowerSupplyFailServerName	1.3.6.1.4.1.2.6.167.2.1.3.8
	iBMServeRAIDPowerSupplyFailPowerSupplyID	1.3.6.1.4.1.2.6.167.2.1.3.6
	iBMServeRAIDPowerSupplyFailAdapterID	1.3.6.1.4.1.2.6.167.2.1.3.1
	iBMServeRAIDPowerSupplyFailChannelID	1.3.6.1.4.1.2.6.167.2.1.3.3

iBMServeRAIDPowerSupplyInstalled

This event occurs when an enclosure power supply is installed in a ServeRAID configuration. The MIB file is ibmServeRAID.mib. The TRAP-TYPE = 511, the enterprise is ibmServeRaidMIB, the enterprise OID=1.3.6.1.4.1.2.6.167.

Table 148. iBMServeRAIDPowerSupplyInstalled

Description	Event attribute	Value
"Informational: Enclosure power supply %d on Controller %d, Channel %d has been installed."		
	iBMServeRAIDPowerSupplyInstalled	1.3.6.1.4.1.2.6.167.2.511
	iBMServeRAIDPowerSupplyInstalledServerName	1.3.6.1.4.1.2.6.167.2.1.3.8
	iBMServeRAIDPowerSupplyInstalledPowerSupplyID	1.3.6.1.4.1.2.6.167.2.1.3.6
	iBMServeRAIDPowerSupplyInstalledAdapterID	1.3.6.1.4.1.2.6.167.2.1.3.1
	iBMServeRAIDPowerSupplyInstalledChannelID	1.3.6.1.4.1.2.6.167.2.1.3.3

iBMServeRAIDPowerSupplyRemoved

This event occurs when enclosure power supply is removed from a ServeRAID configuration. The MIB file is ibmServeRAID.mib. The TRAP-TYPE = 512, the enterprise is ibmServeRaidMIB, the enterprise OID=1.3.6.1.4.1.2.6.167.

Table 149. iBMServeRAIDPowerSupplyRemoved

Description	Event attribute	Value
"Warning: Enclosure power supply %d on Controller %d, Channel %d has been removed."		
	iBMServeRAIDPowerSupplyRemoved	1.3.6.1.4.1.2.6.167.2.512
	iBMServeRAIDPowerSupplyRemovedServerName	1.3.6.1.4.1.2.6.167.2.1.3.8
	iBMServeRAIDPowerSupplyRemovedPowerSupplyID	1.3.6.1.4.1.2.6.167.2.1.3.6
	iBMServeRAIDPowerSupplyRemovedAdapterID	1.3.6.1.4.1.2.6.167.2.1.3.1
	iBMServeRAIDPowerSupplyRemovedChannelID	1.3.6.1.4.1.2.6.167.2.1.3.3

iBMServeRAIDTestEvent

This event occurs when a ServeRAID test event occurs. The MIB file is ibmServeRAID.mib. The TRAP-TYPE = 601, the enterprise is ibmServeRaidMIB, the enterprise OID=1.3.6.1.4.1.2.6.167.

Table 150. iBMServeRAIDTestEvent

Description	Event attribute	Value
"Informational: This is a test trap."		
	iBMServeRAIDTestEvent	1.3.6.1.4.1.2.6.167.2.601
	iBMServeRAIDTestEventServerName	1.3.6.1.4.1.2.6.167.2.1.3.8

Appendix B. CIM events

The information in this appendix provides the CIM event class names, the level of severity, indicates the default consumers for each severity level, and the corresponding IBM Director event types.

Note: The four columns contain the following information:

- The "CIM event class name" column indicates the name of the CIM event class.
- The "Severity" column indicates the severity level supported by a specific event.
- The "Default consumers" column lists the preconfigured event sinks for the CIM events. These can be modified through IBM Director Agent using the Health Configuration service in the Web-based Access feature.
- The "IBM Director event type" column indicates how the CIM event is displayed in the "Director" consumer. Table 151. CIM event log

CIM event class name Severity **IBM Director event type Default consumers** IBMPSG ChassisEvent System Health, Tivoli Enterprise Console®, CIM.Director Agent Events.System Normal Microsoft System Management Server (SMS), **Enclosure** Director, SNMP System Health, Graphical User Interface (GUI), Critical Tivoli Enterprise Console, SMS, Windows event log, Director, SNMP IBMPSG_FanEvent System Health, Tivoli Enterprise Console, SMS, CIM.Director Agent Events.Fan Normal Director, SNMP System Health, GUI, Tivoli Enterprise Console, Warning SMS, Windows event log, Director, SNMP Critical System Health, GUI, Tivoli Enterprise Console, SMS, Windows event log, Director, SNMP

© Copyright IBM Corp. 2004 205

Table 151. CIM event log (continued)

CIM event class name	Severity	Default consumers	IBM Director event type
IBMPSG_StorageEvent	Normal	System Health, Tivoli Enterprise Console, SMS, Director, SNMP	CIM.Director Agent Events.Disk Space Low
	Warning	System Health, GUI, Tivoli Enterprise Console, SMS, Windows event log, Director, SNMP	
	Critical	System Health, GUI, Tivoli Enterprise Console, SMS, Windows event log, Director, SNMP	
IBMPSG_TemperatureEvent	Normal	System Health, Tivoli Enterprise Console, SMS, Director, SNMP	CIM.Director Agent Events.Temperature
	Warning	System Health, GUI, Tivoli Enterprise Console, SMS, Windows event log, Director, SNMP	
	Critical	System Health, GUI, Tivoli Enterprise Console, SMS, Windows event log, Director, SNMP	
IBMPSG_Voltage Event	Normal	System Health, Tivoli Enterprise Console, SMS, Director, SNMP	CIM.Director Agent Events.Voltage
	Critical	System Health, GUI, Tivoli Enterprise Console, SMS, Windows event log, Director, SNMP	
IBMPSG_LANLeashEvent	Critical	System Health, GUI, Tivoli Enterprise Console, SMS, Windows event log, Director, SNMP	CIM.Director Agent Events.LAN Leash
IBMPSG_SMARTEvent	Normal	System Health, Tivoli Enterprise Console, SMS, Director	CIM.Director Agent Events.SMART Drive
	Critical	System Health, GUI, Tivoli Enterprise Console, SMS, Windows event log, Director, SNMP	
IBMPSG_RedundantNetwork AdapterFailoverEvent	Warning	System Health, GUI, Tivoli Enterprise Console, SMS, Windows event log, Director, SNMP	CIM.Director Agent Events.Redundant Network Adapter Failover

Table 151. CIM event log (continued)

CIM event class name	Severity	Default consumers	IBM Director event type	
IBMPSG_RedundantNetwork AdapterSwitchoverEvent	Warning	System Health, GUI, Tivoli Enterprise Console, SMS, Windows event log, Director, SNMP	CIM.Director Agent Events.Redundant Network Adapter Switchover	
IBMPSG_RedundantNetwork AdapterSwitchbackEvent	Normal	System Health, Tivoli Enterprise Console, SMS, Director, SNMP	CIM.Director Agent Events.Redundant Network Adapter Switchback	
IBMPSG_LeaseExpirationEvent	Warning	None by default	CIM.Director Agent Events.Lease Expiration	
IBMPSG_WarrantyExpiration Event	Warning	None by default	CIM.Director Agent Events.Warranty Expiration	
IBMPSG_ProcessorPFEvent	Normal	System Health, Tivoli Enterprise Console, SMS, Director, SNMP	CIM.Director Agent Events.Processor PFA	
	Critical	System Health, GUI, Tivoli Enterprise Console, SMS, Windows event log, Director, SNMP		
IBMPSG_MemoryPFEvent	Normal	System Health, Tivoli Enterprise Console, SMS, Director, SNMP	CIM.Director Agent Events.Memory PFA	
	Critical	System Health, GUI, Tivoli Enterprise Console, SMS, Windows event log, Director, SNMP		
IBMPSG_PFAEvent	Critical	Tivoli Enterprise Console, SMS, Windows event log, Director, SNMP	CIM.Director Agent Events.PFA	
IBMPSG_PowerSupply Event	Normal	System Health, Tivoli Enterprise Console, SMS, Director, SNMP	CIM.Director Agent Events.Server Power Supply	
	Critical	System Health, GUI, Tivoli Enterprise Console, SMS, Windows event log, Director, SNMP		
IBMPSG_ErrorLogEvent	Warning	Tivoli Enterprise Console, SMS, Windows event log, Director, SNMP	CIM.Director Agent Events.Error Log	

Table 151. CIM event log (continued)

CIM event class name	Severity	Default consumers	IBM Director event type	
IBMPSG_RemoteLoginEvent	Warning	None by default	CIM.Director Agent Events.Remote Login	
IBMPSG_StorageRAIDHealth	Normal	System Health, Director, SNMP	CIM.Director Agent	
Event	Warning	System Health, Director, SNMP	Events.ServeRAID Health	
IBMPSG_Network Event	Critical	System Health, GUI, Director, Windows event log, Tivoli Enterprise Console, SMS, SNMP	CIM.Director Agent Events.Network Adapter	
IBMPSG_NetworkAdapter FailedEvent	Warning	System Health, GUI, Director, Windows event log, Tivoli Enterprise Console, SMS, SNMP	CIM.Director Agent Events.Network Adapter.Failed	
IBMPSG_NetworkAdapter OfflineEvent	Normal	System Health, Director, Tivoli Enterprise Console, SMS, SNMP	CIM.Director Agent Events.Network Adapter.Offline	
IBMPSG_NetworkAdapter OnlineEvent	Critical	Windows event log, Director, SMS, Tivoli Enterprise Console, GUI, SNMP	CIM.Director Agent Events.Network Adapter.Online	
IBMPSG_GenericFanEvent	Critical	Windows event log, Director, SMS, Tivoli Enterprise Console, GUI, SNMP	CIM.Director Agent Events.Fan	
IBMPSG_GenericVoltageEvent	Critical	Windows event log, Director, SMS, Tivoli Enterprise Console, GUI, SNMP	CIM.Director Agent Events.Voltage	
IBMPSG_DASDBackplane Event	Critical	Windows event log, Director, SMS, Tivoli Enterprise Console, SNMP	CIM.Director Agent Events.DASD Backplane	
IBMPSG_StorageRAIDEvent	Normal	Tivoli Enterprise Console, SMS, SNMP	CIM.Director Agent	
	Warning	Director, Windows event log, Tivoli Enterprise Console, SMS, SNMP	Events.ServeRAID Health	
	Critical	Director, Windows event log, Tivoli Enterprise Console, SMS, SNMP		

Appendix C. IBM Director Agent events found in the event log

You can use this event log information to help you to find information for IBM Director Agent events only. IBM Director events are sent to the Windows event log for Windows systems, or to the Linux syslog for Linux systems.

IBM Director Critical status events are shown in the Windows event log as Error status and in the Linux syslog as Log Critical status. IBM Director Warning status events are shown in the Windows event log as Warning status and in the Linux syslog as Log Warning status.

By default, only IBM Director Critical and Warning status events are sent to the Windows event log or the Linux syslog. You can enable sending IBM Director CIM Normal Status events to the Windows event log or the Linux syslog by configuring IBM Director. For information, see the *IBM Director 4.20 Systems Management Guide*.

Note: The table columns contain the following information:

- (Windows only) The "Windows event ID" column indicates the numerical identifier for an event.
- The "Severity" column identifies the severity of the event.
- The "Description" column provides a description of the event.
- The "Source of the event" column indicates whether the event was generated by IBM Director or by the operating system of the managed system.
- The "New in IBM Director 4.21" column identifies events that are new in the latest release.

Table 152. IBM Director Agent events

Windows				New in IBM
event ID	Severity	Description	Source of the event	Director 4.21
1		Reserved		
2	Critical	"Temperature Sensor %d exceeded the manufacturer/user defined threshold of %d Celsius/Fahrenheit. The current value is %d Celsius/Fahrenheit."	IBM Director Agent	No

© Copyright IBM Corp. 2004

Table 152. IBM Director Agent events (continued)

Windows event ID	Severity	Description	Source of the event	New in IBM Director 4.21
2	Warning	"Temperature Sensor %d exceeded the manufacturer/user defined threshold of %d Celsius/Fahrenheit. The current value is %d Celsius/Fahrenheit."	IBM Director Agent	No
2	Normal	"Temperature Sensor %d reports normal."	IBM Director Agent	No
3	Critical	"Voltage Sensor %d exceeded/fell below threshold of %.2f Volts. The current value is %.2f Volts."	IBM Director Agent	No
3	Normal	"Voltage Sensor %d reports normal."	IBM Director Agent	No
4	Critical	"System Enclosure Sensor reported intrusion detection."	IBM Director Agent	No
4	Normal	"System Enclosure Sensor reports normal."	IBM Director Agent	No
5	Critical	"Fan Sensor %d fell below threshold of %d RPM. The current value is %d RPM."	IBM Director Agent	No
5	Warning	"Fan Sensor %d fell below threshold of %d. The current value is %d RPM."	IBM Director Agent	No
5	Normal	"Fan Sensor reports normal."	IBM Director Agent	No
6	Warning	Reserved		
7	Critical	"Logical drive %s fell below threshold of %0.2f MB. The current value is %0.2f MB."	IBM Director Agent	No
7	Warning	"Logical drive %s fell below threshold of %0.2f MB. The current value is %0.2f MB."	IBM Director Agent	No
7	Normal	"Logical drive %s free space is normal. The current value is %0.2f MB."	IBM Director Agent	No
8		Reserved		
9	Critical	"IDE/SCSI device identified as physical drive %i is predicting an imminent failure."	IBM Director Agent	No

Table 152. IBM Director Agent events (continued)

Windows event ID		Description	Source of the event	New in IBM Director 4.21
9	Normal	"IDE/SCSI device identified as physical drive %i is not predicting a failure."	IBM Director Agent	No
10		Reserved		
11		Reserved		
12	Critical	"The computer is disconnected from the network."	IBM Director Agent	No
12	Normal	"The computer is connected to the network."	IBM Director Agent	No
13	Warning	"The lease on %s expired. It expired on %s."	IBM Director Agent	No
13	Normal	"The lease on %s is normal. It will expire on %s."	IBM Director Agent	No
14	Warning	"The warranty on %s has expired. It expired on %s."	IBM Director Agent	No
14	Normal	"The warranty on %s is normal. It will expire on %s."	IBM Director Agent	No
15	Warning	"A redundant NIC event occurred."	Requires a teamed configuration	No
16	Warning	"NIC in Port/PCI Slot %d has Switched Over."	IBM Director Agent	No
17	Warning	"NIC in Port/PCI Slot %d has Switched Back."	IBM Director Agent	No
18	Critical	"Processor device identified as processor in slot %d is predicting an imminent failure."	IBM Director Agent	No
18	Normal	"Processor device identified as processor in slot %d is not predicting a failure."	IBM Director Agent	No
19	Critical	"Memory device identified as memory in bank %d is predicting an imminent failure."	IBM Director Agent	No
19	Normal	"Memory device identified as memory in bank %d is not predicting a failure."	IBM Director Agent	No

Table 152. IBM Director Agent events (continued)

Windows event ID	Severity	Description	Source of the event	New in IBM Director 4.21
22	Critical	"Predictive Failure Detected. Please check the system management processor error log for more information. This event must be cleared manually."	IBM Director Agent	No
23	Critical	"PowerSupply device identified as PowerSupply %d reports critical state with possible loss of redundancy."	IBM Director Agent	No
23	Warning	"PowerSupply device identified as PowerSupply %d has lost AC power and loss of standby power is imminent."	IBM Director Agent	No
23	Normal	"PowerSupply device identified as PowerSupply %d reports normal."	IBM Director Agent	No
24	Critical	"The system management processor error log is full. This event must be cleared manually."	IBM Director Agent	No
24	Warning	"The system management processor error log is 75% full. This event must be cleared manually."	IBM Director Agent	No
25	Warning	"The system management processor has been accessed via a remote login. This event must be cleared manually."	IBM Director Agent	No
26	Warning	"The NIC in Port/PCI Slot %d has Failed"	IBM Director Agent	Yes
27	Warning	"NIC in Port/PCI Slot %d is Offline"	IBM Director Agent	Yes
28	Normal	"NIC in Port/PCI Slot %d is Online"	IBM Director Agent	Yes
29	Critical	"PowerSupply device identified as PowerSupply %d has failed. This event must be cleared manually."	IBM Director Agent	Yes
30	Critical	"Drive %d has reported a fault. This event must be cleared manually."	IBM Director Agent	Yes
31	Critical	"A fan has failed. This event must be cleared manually."	IBM Director Agent	Yes

Table 152. IBM Director Agent events (continued)

Windows event ID	Severity	Description	Source of the event	New in IBM Director 4.21
32	Critical	"System voltage is out of specification. Please check the system management processor log for more information. This event must be cleared manually."	IBM Director Agent	Yes

Table 153. IBM Director ServeRAID events in the event log

Туре	Event	Description
Warning	20	Defunct drive (FRU Part # + [number] +" } on controller "+ [number] +" , channel "+ [number] +" , SCSI ID "+ [number] +" .
Critical	20	Commands not responding on Controller + [number] +".
Critical	20	The battery-backup cache device on Controller + [number] +" needs a new battery.
Critical	20	The battery-backup cache device on Controller + [number] +" is defective "+ [number] +"
Critical	20	Background polling commands not responding on Controller + [number] +" "+ [number] +"
Critical	20	Cannot read controller configuration
Warning	20	Controller %d version mismatch detected. The BIOS, Firmware, and Driver are not a matched set and are not compatible.
Warning	20	Controller %d battery has exceeded normal operating temperature.
Warning	20	One or more logical drives contain a bad stripe: Controller %d.
Warning	20	Controller + [number] +" failover detected. Passive controller is now active.
Critical	20	Logical Drive + [number] +" is Critical on Controller "+ [number] +".
Critical	20	Logical Drive + [number] +" is Blocked on Controller "+ [number] +".
Critical	20	Logical Drive + [number] +" is Offline on Controller "+ [number] +".
Critical	20	Rebuild failed on Logical Drive + [number] +" of Controller "+ [number] +" "+ [number] +" .
Critical	20	Synchronization failed on Logical + [number] +" of Controller "+ [number] +" "+ [number] +" .

Table 153. IBM Director ServeRAID events in the event log (continued)

Туре	Event	Description
Critical	20	Migration failed on Logical Drive + [number] +" of Controller "+ [number] +" "+ [number] +" .
Critical	20	Compression failed on Logical Drive + [number] +" of Controller "+ [number] +" "+ [number] +".
Critical	20	Decompression failed on Logical Drive + [number] +" of Controller "+ [number] +" "+ [number] +" .
Critical	20	FlashCopy failed on Logical Drive + [number] +" of Controller "+ [number] +" "+ [number] +".
Critical	20	Rebuild failed on Array + [number] +" of Controller "+ [number] +" "+ [number] +".
Critical	20	Synchronization failed on Array + [number] +" of Controller "+ [number] +" "+ [number] +" .
Critical	20	FlashCopy failed on Array + [number] +" of Controller "+ [number] +" "+ [number] +" .
Critical	20	Compaction failed on Logical Drive %d of Controller %d %d.
Critical	20	Expansion failed on Logical Drive %d of Controller %d %d.
Warning	20	Periodic scan found 1 or more critical logical drives on Controller %d.
Critical	20	Copy back failed on Logical Drive %d of Controller %d %d.
Critical	20	Initialization failed on Logical Drive %d of Controller %d %d.
Critical	20	Defunct drive on Controller + [number] +", Channel "+ [number] +", SCSI ID "+ [number] +".
Warning	20	PFA drive on Controller + [number] +", Channel "+ [number] +", SCSI ID "+ [number] +". "
Critical	20	Defunct drive (FRU Part # + [number] +" } on controller "+ [number] +" , channel "+ [number] +" , SCSI ID "+ [number] +" .
Warning	20	PFA drive (FRU Part # + [number] +") on Controller "+ [number] +", Channel "+ [number] +", SCSI ID "+ [number] +".
Warning	20	Unsupported physical drive found on Controller + [number] +", Channel "+ [number] +", SCSI ID "+ [number] +".
Critical	20	Clear failed on Controller %d, Channel %d, Device ID %d.
Critical	20	Synchronization failed on Controller %d, Channel %d, Device ID %d.
Critical	20	Verify failed on Controller %d, Channel %d, Device ID %d.

Table 153. IBM Director ServeRAID events in the event log (continued)

Туре	Event	Description		
Critical	20	Enclosure device not responding on Controller + [number] +", Channel "+ [number] +".		
Critical	20	Enclosure fan + [number] +" on Controller "+ [number] +", Channel "+ [number] +" is malfunctioning.		
Warning	20	Enclosure fan + [number] +" on Controller "+ [number] +", Channel "+ [number] +" has been removed.		
Critical	20	Enclosure temperature is in normal range on Controller + [number] +", Channel "+ [number] +".		
Critical	20	Enclosure temperature is out of normal range on Controller + [number] +", Channel "+ [number] +".		
Critical	20	Enclosure power supply + [number] +" on Controller "+ [number] +", Channel "+ [number] +" is malfunctioning.		
Warning	20	Enclosure power supply + [number] +" on Controller "+ [number] +", Channel "+ [number] +" has been removed.		

The following table provides ServeRAID event text that is sent to the CIM.Director.Agent Events.ServeRAID Health event type and describes the specific events that have occurred in the subsystem.

Table 154. ServeRAID Health event type text

Event text	Severity	Category
Defunct drive (FRU Part # + [number] + on controller "+ [number] +, channel "+ [number] +", SCSI ID "+[number] +"."	Warning	Alert
Commands not responding on Controller + [number] +" ."	Critical	Alert
The battery-backup cache device on Controller + [number]+" needs a new battery.	Critical	Alert
The battery-backup cache device on Controller +[number] +" is defective "+ [number] +" "	Critical	Alert
Background polling commands not responding on Controller + [number] +" "+ [number] +" "	Critical	Alert
Cannot read controller configuration.	Critical	Alert

Table 154. ServeRAID Health event type text (continued)

Event text	Severity	Category
Controller + [number] +" failover detected. Passive controller is now active."	Warning	Alert
Logical Drive + [number] + " is Critical on Controller "+ [number] +" ."	Critical	Alert
Logical Drive + [number] +" is Offline on Controller "+ [number] +"	Critical	Alert
Rebuild failed on Logical Drive + [number] +" of Controller "+ [number] +" "+ [number] +" ."	Critical	Alert
Synchronization failed on Logical Drive + [number] +" of Controller "+ [number] +" "+ [number] +" ."	Critical	Alert
Migration failed on Logical Drive + [number] +" of Controller "+ [number] +" "+ [number] +" ."	Critical	Alert
Compression failed on Logical Drive + [number] +" of Controller "+ [number] +" "+ [number] +" ."	Critical	Alert
Decompression failed on Logical Drive + [number] +" of Controller "+ [number] +" "+ [number] +" ."	Critical	Alert
FlashCopy failed on Logical Drive + [number] +" of Controller "+ [number] +" "+ [number] +" ."	Critical	Alert
Rebuild failed on Array + [number] +" of Controller "+ [number] +" " "+ [number] +" ."	Critical	Alert
Synchronization failed on Array + [number] +" of	Critical	Alert
Controller %d version mismatch detected. The BIOS, Firmware, and Driver are not a matched set and are not compatible.	Warning	Alert
Controller %d battery has exceeded normal operating temperature.	Warning	Alert
One or more logical drives contain a bad stripe: Controller %d.	Warning	Alert

Table 154. ServeRAID Health event type text (continued)

Event text	Severity	Category
Controller %d battery operating temperature is normal.	Normal	Alert
Copy back in progress on Logical Drive %d on Controller %d.	Normal	Alert
Copy back complete on Logical Drive %d of Controller %d.	Normal	Alert
Copy back failed on Logical Drive %d of Controller %d %d.	Critical	Alert
Initialization in progress on Logical Drive %d on Controller %d.	Normal	Alert
Initialization complete on Logical Drive %d of Controller %d.	Normal	Alert
Initialization failed on Logical Drive %d of Controller %d %d.	Critical	Alert
Logical Drive %d of Controller %d is normal.	Normal	Alert
Added Logical Drive %d of Controller %d.	Normal	Alert
Removed Logical Drive %d of Controller %d.	Normal	Alert
Drive added on Controller %d, Channel %d, Device ID %d.	Normal	Alert
Drive removed on Controller %d, Channel %d, Device ID %d.	Normal	Alert
Clear in progress on Controller %d, Channel %d, Device ID %d.	Normal	Alert
Clear complete on Controller %d, Channel %d, Device ID %d.	Normal	Alert
Clear failed on Controller %d, Channel %d, Device ID %d.	Critical	Alert
Synchronization in progress on Controller %d, Channel %d, Device ID %d.	Normal	Alert
Synchronization complete on Controller %d, Channel %d, Device ID %d.	Normal	Alert
Synchronization failed on Controller %d, Channel %d, Device ID %d.	Critical	Alert
Verify in progress on Controller %d, Channel %d, Device ID %d.	Normal	Alert
Verify complete on Controller %d, Channel %d, Device ID %d.	Normal	Alert

Table 154. ServeRAID Health event type text (continued)

Event text	Severity	Category
Verify failed on Controller %d, Channel %d, Device ID %d.	Critical	Alert

Appendix D. Terminology summary and abbreviation list

This appendix provides a summary of IBM Director terminology and a list of abbreviations and acronyms used in IBM Director publications.

IBM Director terminology summary

The following terminology is used in the IBM Director publications.

A *system* is a server, workstation, desktop computer, or mobile computer. An *SNMP device* is a device (such as a network printer) that has SNMP installed or embedded. An *IBM Director environment* is a group of systems managed by IBM Director.

IBM Director software is made up of three main components:

- IBM Director Server
- IBM Director Agent
- IBM Director Console

The hardware in an IBM Director environment is referred to in the following ways:

- A management server is a server on which IBM Director Server is installed.
- A managed system is a system on which IBM Director Agent is installed.
- A management console is a system on which IBM Director Console is installed.

The Server Plus Pack is a portfolio of tools for advanced server management that extends the functionality of IBM Director. These tools are called *extensions*.

The *IBM Director service account* is an operating-system user account on the management server. This account is used to install IBM Director Server and is the account under which the IBM Director Service runs.

The database server is the server on which the database application is installed.

© Copyright IBM Corp. 2004

Abbreviation and acronym list

The following table lists abbreviations and acronyms used in the IBM Director 4.1 publications.

Table 155. Abbreviations and acronyms used in IBM Director

Abbreviation or acronym	Definition	
ASF	Alert Standard Format	
ASM	Advanced System Management	
ASM PCI Adapter	Advanced System Management PCI adapter	
BIOS	basic input/output system	
CIM	Common Information Model	
CIMOM	CIM Object Manager	
CRC	cyclic redundancy check	
CSM	IBM Cluster Systems Management	
CSV	comma-separated value	
DES	data encryption standard	
DHCP	Dynamic Host Configuration Protocol	
DIMM	dual inline memory module	
DMI	Desktop Management Interface	
DNS	Domain Name System	
DSA	Digital Signature Algorithm	
EEPROM	electrically erasable programmable read-only memory	
FRU	field-replaceable unit	
FTMI	fault tolerant management interface	
FTP	file transfer protocol	

Table 155. Abbreviations and acronyms used in IBM Director (continued)

Abbreviation or acronym	Definition	
GB	gigabyte	
Gb	gigabit	
GMT	Greenwich Mean Time	
GUI	graphical user interface	
GUID	globally unique identifier	
HTML	hypertext markup language	
IIS	Microsoft Internet Information Server	
I/O	input/output	
IP	Internet protocol	
IPC	interprocess communication	
IPX	internetwork packet exchange	
ISDN	integrated services digital network	
ISMP	integrated system management processor	
JVM	Java® Virtual Machine	
JCE	Java Cryptography Extension	
JDBC	Java Database Connectivity	
JFC	Java Foundation Classes	
JRE	Java Runtime Environment	
КВ	kilobyte	
Kb	kilobit	
Kpbs	kilobit per second	
KVM	keyboard/video/mouse	

Table 155. Abbreviations and acronyms used in IBM Director (continued)

Abbreviation or acronym	Definition	
LAN	local area network	
LED	light-emitting diode	
MAC	media access control	
МВ	megabyte	
Mb	megabit	
Mbps	megabits per second	
MD5	message digest 5	
MDAC	Microsoft Data Access Control	
MHz	megahertz	
MIB	Management Information Base	
MIF	Management Information Format	
MMC	Microsoft Management Console	
MPA	Management Processor Assistant	
MSCS	Microsoft Cluster Server	
MST	Microsoft software transformation	
NIC	network interface card	
NNTP	Network News Transfer Protocol	
NVRAM	nonvolatile random access memory	
ODBC	Open DataBase Connectivity	
OID	object ID	
PCI	peripheral component interconnect	
PCI-X	peripheral component interconnect-extended	

Table 155. Abbreviations and acronyms used in IBM Director (continued)

Abbreviation or acronym	Definition	
PDF	Portable Document Format	
PFA	Predictive Failure Analysis®	
POST	Power On Self Test	
RAM	random access memory	
RDM	Remote Deployment Manager	
RPM	(1) Red Hat® Package Manager (2) rotations per minute	
SID	(1) security identifier (2) Oracle system identifier	
SLP	service location protocol	
SMBIOS	System Management BIOS	
SMI	System Management Information	
SMS	Systems Management Server	
SMTP	Simple Mail Transfer Protocol	
SMART	Self-Monitoring, Analysis, and Reporting Technology	
SNMP	Simple Network Management Protocol	
SNA	Systems Network Architecture	
SPB	software package block	
SQL	Structured Query Language	
SSL	Secure Sockets Layer	
TAP	Telocator Alphanumeric Protocol	
TCP/IP	Transmission Control Protocol/Internet Protocol	
TTL	time to live	
UDP	User Datagram Protocol	

Table 155. Abbreviations and acronyms used in IBM Director (continued)

Abbreviation or acronym	Definition
UID	unique ID
UIM	upward integration module
UNC	universal naming convention
USB	Universal serial bus
UUID	universal unique identifier
VPD	vital product data
VRM	voltage regulator module
WAN	wide area network
WfM	Wired for Management
WINS	Windows Internet Naming Service
WMI	Windows Management Instrumentation
XML	extensible markup language

Appendix E. Getting help and technical assistance

If you need help, service, or technical assistance or just want more information about IBM[®] products, you will find a wide variety of sources available from IBM to assist you. This appendix contains information about where to go for additional information about IBM and IBM products, what to do if you experience a problem with your xSeries or IntelliStation[®] system, and whom to call for service, if it is necessary.

Before you call

Before you call, make sure that you have taken these steps to try to solve the problem yourself:

- Check all cables to make sure that they are connected.
- Check the power switches to make sure that the system is turned on.
- Use the troubleshooting information in your system documentation, and use the diagnostic tools that come with your system.
- Go to the IBM Support Web site at http://www.ibm.com/pc/support/ to check for technical information, hints, tips, and new device drivers.
- Use an IBM discussion forum on the IBM Web site to ask questions.

You can solve many problems without outside assistance by following the troubleshooting procedures that IBM provides in the online help or in the publications that are provided with your system and software. The information that comes with your system also describes the diagnostic tests that you can perform. Most xSeries and IntelliStation systems, operating systems, and programs come with information that contains troubleshooting procedures and explanations of error messages and error codes. If you suspect a software problem, see the information for the operating system or program.

© Copyright IBM Corp. 2004 225

Using the documentation

Information about your IBM xSeries or IntelliStation system and preinstalled software, if any, is available in the documentation that comes with your system. That documentation includes printed books, online books, readme files, and help files. See the troubleshooting information in your system documentation for instructions for using the diagnostic programs. The troubleshooting information or the diagnostic programs might tell you that you need additional or updated device drivers or other software. IBM maintains pages on the World Wide Web where you can get the latest technical information and download device drivers and updates. To access these pages, go to http://www.ibm.com/pc/support/ and follow the instructions. Also, you can order publications through the IBM Publications Ordering System at http://www.elink.ibmlink.ibm.com/public/applications/publications/cgibin/pbi.cgi.

Getting help and information from the World Wide Web

On the World Wide Web, the IBM Web site has up-to-date information about IBM xSeries and IntelliStation products, services, and support. The address for IBM xSeries information is http://www.ibm.com/eserver/xseries/. The address for IBM IntelliStation information is http://www.ibm.com/pc/us/intellistation/.

You can find service information for your IBM products, including supported options, at http://www.ibm.com/pc/support/.

Software service and support

Through IBM Support Line, you can get telephone assistance, for a fee, with usage, configuration, and software problems with xSeries servers, IntelliStation workstations, and appliances. For information about which products are supported by Support Line in your country or region, go to http://www.ibm.com/services/sl/products/.

For more information about Support Line and other IBM services, go to http://www.ibm.com/services/, or go to http://www.ibm.com/planetwide/ for support telephone numbers. In the U.S. and Canada, call 1-800-IBM-SERV (1-800-426-7378).

Appendix F. Notices

This publication was developed for products and services offered in the U.S.A.

IBM may not offer the products, services, or features discussed in this document in other countries. Consult your local IBM representative for information on the products and services currently available in your area. Any reference to an IBM product, program, or service is not intended to state or imply that only that IBM product, program, or service may be used. Any functionally equivalent product, program, or service that does not infringe any IBM intellectual property right may be used instead. However, it is the user's responsibility to evaluate and verify the operation of any non-IBM product, program, or service.

IBM may have patents or pending patent applications covering subject matter described in this document. The furnishing of this document does not give you any license to these patents. You can send license inquiries, in writing, to:

IBM Director of Licensing IBM Corporation North Castle Drive Armonk, NY 10504-1785 U.S.A.

INTERNATIONAL BUSINESS MACHINES CORPORATION PROVIDES THIS PUBLICATION "AS IS" WITHOUT WARRANTY OF ANY KIND, EITHER EXPRESS OR IMPLIED, INCLUDING, BUT NOT LIMITED TO, THE IMPLIED WARRANTIES OF NON-INFRINGEMENT, MERCHANTABILITY OR FITNESS FOR A PARTICULAR PURPOSE. Some states do not allow disclaimer of express or implied warranties in certain transactions, therefore, this statement may not apply to you.

This information could include technical inaccuracies or typographical errors. Changes are periodically made to the information herein; these changes will be incorporated in new editions of the publication. IBM may make improvements and/or changes in the product(s) and/or the program(s) described in this publication at any time without notice.

© Copyright IBM Corp. 2004

Any references in this information to non-IBM Web sites are provided for convenience only and do not in any manner serve as an endorsement of those Web sites. The materials at those Web sites are not part of the materials for this IBM product, and use of those Web sites is at your own risk.

IBM may use or distribute any of the information you supply in any way it believes appropriate without incurring any obligation to you.

Some software may differ from its retail version (if available) and may not include all user manuals or all program functionality.

IBM makes no representations or warranties regarding third-party products or services.

Edition notice

© COPYRIGHT INTERNATIONAL BUSINESS MACHINES CORPORATION, 2004. All rights reserved.

U.S. Government Users Restricted Rights — Use, duplication or disclosure restricted by GSA ADP Schedule Contract with IBM Corp.

Trademarks

The following terms are trademarks of International Business Machines Corporation in the United States, other countries, or both:

> Active PCI Active PCI-X Alert on LAN Asset ID BladeCenter e-business logo eServer FlashCopy i5/OS

Netfinity NetView Predictive Failure Analysis Redbooks ServeRAID ServerProven

Tivoli

Tivoli Enterprise

Tivoli Enterprise Console

IBM IBM Virtualization Engine IntelliStation

TotalStorage Wake on LAN **xSeries**

Java and all Java-based trademarks and logos are trademarks of Sun Microsystems, Inc. in the United States, other countries, or both.

Microsoft and Windows are trademarks of Microsoft Corporation in the United States, other countries, or both.

UNIX is a registered trademark of The Open Group in the United States and other countries.

Linux is a trademark of Linus Torvalds in the United States, other countries, or both.

Red Hat, the Red Hat "Shadow Man" logo, and all Red Hat-based trademarks and logos are trademarks or registered trademarks of Red Hat, Inc., in the United States and other countries.

Other company, product, or service names may be trademarks or service marks of others.

Glossary

A

Active PCI Manager task. An IBM Director extension available in the Server Plus Pack that can be used to manage all PCI and PCI-X adapters in a managed system. The Active PCI Manager task provides two subtasks in IBM Director: Fault Tolerant Management Interface (FTMI) and Slot Manager (previously released under the name Active PCI Manager).

alert. A notification of an event occurrence. If an event action plan is configured to filter a specific event, when that event occurs an alert is generated in response to that event.

alert-forwarding profile. In the IBM Director Management Processor Assistant and BladeCenter Assistant tasks, a profile that specifies where any remote alerts for the service processor in a BladeCenter chassis are sent. Alert forwarding can ensure that alerts are sent, even if a managed system experiences a catastrophic failure, such as an operating-system failure.

alert standard format (ASF). A specification created by the Distributed Management Task Force (DMTF) that defines remote-control and alerting interfaces that can best serve a client (or agent) in an environment that does not have an operating system.

anonymous command execution. The ability to execute commands on a target system as either system account (for managed systems running Windows) or root (for managed systems running Linux). You can restrict anonymous command execution by disabling this feature and always requiring a user ID and password.

ASF. See alert standard format.

Advanced System Management (ASM) interconnect.

A feature of IBM service processors. It enables a network administrator to connect up to 24 servers to one service processor, thus eliminating the need for multiple modems, telephones, and LAN ports. It provides strong out-of-band management functions, including system power control, service processor event log management, firmware updates, alert notification, and user profile configuration.

Advanced System Management (ASM) interconnect network. A network of IBM servers created by using the ASM interconnect feature. The servers are connected through RS-485 ports and standard Cat-5 cables. When servers containing ISMPs and ASM processors are connected to such a network, IBM Director can manage them out-of-band.

Advanced System Management (ASM) PCI adapter.

An IBM service processor. It is built into the system board of Netfinity® 7000 M10 and 8500R servers; it also was available as an

© Copyright IBM Corp. 2004 230

option that could be installed in a server that contained an ASM processor. When an ASM PCI adapter is used in conjunction with an ASM processor, the ASM PCI adapter acts as an Ethernet gateway, while the ASM processor retains control of the server. When used as an ASM gateway, the ASM PCI adapter can communicate with other ASM PCI adapters and ASM processors only.

Advanced System Management (ASM) processor. A service processor built into the system board of mid-range Netfinity and early xSeries servers. IBM Director can connect out-of-band to an ASM processor located on an ASM interconnect; either an ASM PCI adapter or a Remote Supervisor Adapter must serve as the ASM gateway.

Asset ID task. An IBM Director task that can be used to track lease, warranty, user, and system information, including serial numbers. You also can use the Asset ID feature to create personalized data fields to track custom information.

association. (1) A way of displaying the members of a group in a logical ordering. For example, the Object Type association displays the managed objects in a group in folders based on their type. (2) A way to display additional information about the members of the group. For example, the Event Action Plans association displays any event action plans applied to the managed objects in the group in an Event Action Plan folder.

B

blade server. An IBM eServer BladeCenter HS20 server. Each BladeCenter chassis can hold up to 14 of these high-throughput, two-way, SMP-capable Xeon-based servers.

BladeCenter Assistant task. An IBM Director task that can be used to configure and manage BladeCenter units.

BladeCenter chassis. A BladeCenter component that acts as an enclosure. This 7-U modular chassis can contain up to 14 blade servers. It enables the individual blade servers to share resources such as the management, switch, power, and blower modules.

BladeCenter Deployment wizard. A BladeCenter Assistant subtask that can be used to configure BladeCenter chassis, including setting up security protocols, enabling network protocols, and assigning IP addresses to the management and switch modules. It also can create a reusable profile that will automatically configure new BladeCenter chassis when they are added to the IBM Director environment.

BladeCenter Diagnostics. A Real Time Diagnostics subtask that can be used to determine problems in components in a BladeCenter unit.

bottleneck. In the Capacity Manager task, a condition in which one or more performance analysis monitors meet or exceed their preset threshold settings.

C

Capacity Manager task. An IBM Director extension, available in the Server Plus Pack, that can be used to plan resource management and monitor managed-system hardware performance. It can identify bottlenecks and potential bottlenecks, recommend ways to improve performance through performance analysis reports, and forecast performance trends.

CIM. See Common Information Model.

CIM Browser task. An IBM Director task that can provide in-depth information that you can use for problem determination or developing a system-management application using the CIM layer.

Common Information Model (CIM). A standard defined by the Distributed Management Task Force (DMTF). CIM is a set of methodologies and syntaxes that describes the management features and capabilities of computer devices and software.

complex. An IBM Director managed object that comprises two physical xSeries platforms that are interconnected through their SMP Expansion Modules, for example, a multi-node xSeries 440 server. A complex defines the system partition that is made from the physical platforms, or nodes, in the complex.

component association. In the IBM Director Rack Manager task, a function that can make a managed system or device rack mountable when the inventory collection feature of IBM Director does not recognize the managed system or device. The function associates the system or device with a predefined component.

D

data encryption standard (DES). A block cipher algorithm that can be used to encrypt data transmitted between managed systems and the management server. Designed by the National Bureau of Standards, DES enciphers and deciphers data using a 64-bit key.

database server. The server on which the database application and database used in conjunction with IBM Director Server is installed.

DES. See data encryption standard.

Desktop Management Interface (DMI). A specification from the Desktop Management Task Force (DMTF) that establishes a standard framework for managing networked computers. DMI includes hardware and software, desktop systems, and servers, and it defines a model for filtering events.

DMI provides a common path to access information about all aspects of a managed system, including microprocessor type, installation date, attached printers and other peripheral devices, power sources, and maintenance history. DMI is not related to any specific hardware, operating system, or management protocols. It is mappable to existing management protocols such as Simple Network Management Protocol (SNMP).

detect-and-deploy profile. A profile created by the BladeCenter Deployment wizard. When the profile is enabled and a new BladeCenter chassis is discovered by IBM Director, the profile settings (management module name, network protocols, and assigned IP addresses) are applied automatically to the new BladeCenter chassis.

Diffie-Hellman key exchange. A security protocol developed by Whitfield Diffie and Martin Hellman in 1976. This protocol enables two users to exchange a secret digital key over an insecure medium. IBM Director uses the Diffie-Hellman key exchange protocol when establishing encrypted sessions between the management server, managed systems, and management consoles.

digital signature algorithm (DSA). A security protocol used by IBM Director. DSA uses a pair of keys (one public and one private) and a one-way encryption algorithm to provide a robust way of authenticating users and systems. If a public key can successfully decrypt a digital signature, a user can be sure that the signature was encrypted using the private key.

DirAdmin. One of two operating-system groups that are created automatically when IBM Director Server is installed. By default, members of the DirAdmin group have basic administrative privileges in the IBM Director environment.

DIRCMD. The command-line interface to IBM Director. It enables members of the DirAdmin group to use a command-line prompt to access, control, and gather information from IBM Director Server.

DirSuper. One of two operating-system groups that are created automatically when IBM Director Server is installed. The IBM Director service account is assigned automatically to the DirSuper group. Members of the DirSuper group have the same privileges as the DirAdmin group, as well as the ability to permit or restrict users' access to IBM Director.

discovery. The process by which IBM Director Server identifies and establishes connections with systems on which IBM Director Agent is installed. In a discovery operation, the management server sends out a discovery request and waits for responses from managed systems. The managed systems wait for this request and respond to the management server.

discovery, BladeCenter chassis. The process by which IBM Director Server identifies and establishes communication with a BladeCenter chassis. If the management server and the BladeCenter chassis are on the same subnet, IBM Director uses Service Location Protocol (SLP) to discover the BladeCenter chassis automatically. Otherwise, a network administrator must use IBM Director Console to create a BladeCenter chassis managed object manually.

discovery, broadcast. A type of discovery supported by IBM Director, in which the management server sends out either a general broadcast packet over the LAN or a broadcast packet to a specific subnet.

discovery, broadcast relay. A type of discovery supported by IBM Director, in which the management server sends a special discovery request to a particular managed system, instructing the managed system to perform a discovery operation on the local subnet using a general broadcast. This method of discovery enables the management server to discover TCP/IP and IPX systems when the systems are not directly reachable by broadcast packets because of network configuration.

discovery, multicast. A type of discovery supported by IBM Director, in which the management server sends a packet to a specified multicast address. Multicasts are defined with a maximum time to live (TTL) and are discarded when the TTL expires. Multicast discovery is available only for TCP/IP systems.

discovery, SNMP. A type of discovery supported by IBM Director, in which IBM Director sends discovery requests to seed addresses (such as routers and name servers). The address tables found on the specified devices are then searched; the search continues until no additional SNMP devices are found.

discovery, unicast. A type of discovery supported by IBM Director, in which the management server sends a directed request to a specific address or range of addresses. This method of discovery is useful in networks where both broadcasts and multicasts are filtered.

DMI. See Desktop Management Interface.

DMI Browser task. An IBM Director task that can provide in-depth information about DMI components. Used primarily for systems management, DMI does not support management of network devices, such as bridges, routers, and printers, as SNMP does.

dynamic group. See group, dynamic.

E

event. An occurrence of a predefined (in IBM Director) condition relating to a specific managed object that identifies a change in a system process or a device. The notification of that change can be generated and tracked, for example, notification that a managed system is offline.

event action. The action that IBM Director takes in response to a specific event or events. In the Event Action Plan Builder, you can customize an event action type by specifying certain parameters and saving the event action. You must assign the customized event action (and an event filter) to an event action plan before IBM Director can execute the event action.

event action plan. A user-defined plan that determines how IBM Director will manage certain events. An event action plan is comprised of one or more event filters and one or more customized event actions. The event filters specify which events are managed, and the event actions specify what happens when the events occur.

Event Action Plan wizard. An IBM Director Console wizard that can be used to create simple event action plans.

event-data substitution variable. A variable that can be used to customize event-specific text messages for certain event actions.

event filter. A filter that specifies the event criteria for an event action plan. Events must meet the criteria specified in the event filter in order to be processed by the event action plan that the filter is assigned to.

extension. See IBM Director extension.

F

Fault Tolerant Management Interface (FTMI). An Active PCI Manager subtask that can be used to manage PCI and PCI-X network adapters on managed systems. FTMI can be used to view network adapters that are members of fault-tolerant groups. It also can be used to perform offline, online, failover, and eject operations on the displayed adapters.

field-replaceable unit (FRU). A component of an IBM system that can be replaced in the field by a service technician. Each FRU is identified by a unique seven-digit alphanumeric code.

File Transfer task. An IBM Director task that can be used to transfer files from one location (managed system or management server) to another location and synchronizes files, directories, or drives.

file-distribution server. In the Software Distribution task, an intermediate server that is used to distribute a software package when the redirected-distribution method is used.

forecast. A function in the Capacity Manager task that can provide a prediction of future performance of a managed system using past data collected on that managed system.

FRU. See field-replaceable unit.

FTMI. See Fault Tolerant Management Interface.

G

group. A logical set of managed objects. Groups can be dynamic, static, or task-based.

group, dynamic. A group of managed systems or managed objects based on a specific criterion, for example, a group of managed systems running Windows 2000 with Service Pack 3 or later. IBM Director automatically adds or removes managed systems or managed objects to or from a dynamic group when their attributes or properties change.

group, static. A user-defined group of managed systems or managed objects, for example, all servers in a particular department. IBM Director does not automatically update the contents of a static group.

group, **task-based**. A dynamic group based on the types of tasks for which the group of managed objects is enabled. For example, selecting Rack Manager in the Available Tasks pane includes only those managed objects that can be used with the Rack Manager task.

GUID. See Universal Unique Identifier.

Н

Hardware Status task. An IBM Director task that can be used to view managed-system and -device hardware status from the management console. The Hardware Status task notifies you whenever a managed system or device has a hardware status change by displaying an icon in the lower-right corner of IBM Director Console. Whenever a managed system or device generates a hardware event, the Hardware Status task also adds the system or device to the applicable hardware status group (critical, warning, or information).

IBM Director Agent. A component of IBM Director software. When IBM Director Agent is installed on a system, the system can be managed by IBM Director. IBM Director Agent transfers data to the management server using several network protocols, including TCP/IP, NetBIOS, IPX, and SNA.

IBM Director Console. A component of IBM Director software. When installed on a system, it provides a graphical user interface (GUI) and enables network administrators to access IBM Director Server. IBM Director Console transfers data to and from the management server using TCP/IP.

IBM Director database. The database that contains the data stored by IBM Director Server.

IBM Director environment. The complex, heterogeneous environment managed by IBM Director. It encompasses systems, BladeCenter chassis, software, SNMP devices, and more.

IBM Director extension. A tool that extends the functionality of IBM Director. IBM Director extensions include the IBM Director Server Plus Pack, Remote Deployment Manager, Software Distribution, and others.

IBM Director Server. The main component of IBM Director software. When installed on the management server, it provides basic functions such as discovery of the managed systems, persistent storage of configuration and management data, an inventory database, event listening, security and authentication, management console support, and administrative tasks.

IBM Director Server Plus Pack. A portfolio of IBM Director extensions specifically designed for use with xSeries and Netfinity servers. It includes Active PCI Manager, Capacity Manager, Rack Manager, Software Rejuvenation, and System Availability.

IBM Director Server service. A service that runs automatically on the management server and provides the server engine and application logic for IBM Director.

IBM Director service account. The operating-system account that was used to install IBM Director Server.

in-band communication. Communication that occurs through the same channels as data transmissions, for example, the interprocess communication that occurs between IBM Director Server, IBM Director Agent, and IBM Director Console.

integrated systems management processor (ISMP). A service processor built into the system board of some xSeries servers. The successor to the ASM processor, the ISMP does not support in-band communication in systems running NetWare or Caldera Open UNIX[®]. In order for IBM Director Server to connect out-of-band to an ISMP, the server containing the ISMP must be installed on an ASM interconnect network with a Remote Supervisor Adapter serving as the ASM gateway.

interprocess communication (IPC). A system that lets threads and processes transfer data and messages among themselves; it is used to offer services to and receive services from other programs. Interprocess communication is used to transfer data and messages between IBM Director Server and IBM Director Agent, as well as IBM Director Server and service processors. It is also called in-band communication

inventory software dictionary. In the Inventory task, a file that tracks the software installed on managed systems in a network. The software dictionary file contains predefined software profiles that recognize most standard software packages after they are installed. If you have installed software that does not correspond to a predefined software profile included with IBM Director, you can edit the software dictionary file to update your software inventory.

Inventory task. An IBM Director task that can be used to collect data about the hardware and software currently installed on the managed systems in a network.

IPC. See interprocess communication.

ISMP. See integrated systems management processor.

J

job. In Scheduler, a single noninteractive task or set of noninteractive tasks scheduled to run at a later time.

K

keyboard/video/mouse (KVM). A select button on a BladeCenter server bay.

KVM. See keyboard/video/mouse.

L

Light Path Diagnostics. An IBM technology present in xSeries servers. It constantly monitors selected features; if a failure occurs, a light-emitting diode (LED) is illuminated, letting an administrator know that a specific component or subsystem needs to be replaced.

M

MAC address. See media access control (MAC) address.

managed device. An SMNP device managed by IBM Director.

managed group. A group of systems or objects managed by IBM Director.

managed object. An item managed by IBM Director. Managed objects include managed systems, Windows NT clusters, BladeCenter chassis, management processors, SNMP devices, multi-node servers (complexes), system partitions, physical platforms, nodes, and remote I/O enclosures. In IBM Director Console, a managed object is represented by an icon that shows its type (such as chassis, cluster, system, or complex, for example).

managed object ID. A unique identifier for each managed object. It is the key value used by IBM Director database tables.

managed system. A system (server, desktop computer, workstation, or mobile computer) on which IBM Director Agent is installed. Such a system is managed by IBM Director.

managed system, secured. A managed system that can be accessed only by an authorized management server.

managed system, unsecured. A managed system that can be accessed by any management server.

management console. A system (server, desktop computer, workstation, or mobile computer) on which IBM Director Console is installed.

management module. The BladeCenter component that handles systems-management functions. It configures the chassis and switch modules, communicates with the blade servers and all BladeCenter modules, multiplexes the keyboard/video/mouse (KVM), and monitors critical information about the chassis and blade servers.

management processor. See service processor.

Management Processor Assistant (MPA). An IBM Director task that can be used to configure, monitor, and manage service processors installed in Netfinity and xSeries servers.

Management Processor Assistant (MPA) Agent. An IBM Director Agent feature that enables in-band communication with the service processors installed in Netfinity and xSeries servers. It also handles in-band alert notification for service processors installed in managed systems running Linux, NetWare, and Caldera Open UNIX.

management server. The server on which IBM Director Server is installed.

media access control (MAC) address. A standardized data-link layer address for every port or device that is connected to a LAN. Other devices in the network use MAC addresses to locate specific ports and to create and update routing tables and data structures. The BladeCenter Deployment wizard uses the MAC address (preceded by "MM") as the default name for a BladeCenter management module.

Message Browser. An IBM Director Console window that displays alerts sent to IBM Director Console.

Microsoft Cluster Browser task. An IBM Director task that can be used to display the structure, nodes, and resources associated with a Microsoft Cluster Server (MSCS) cluster; determine the status of a cluster resource, and view the associated properties of the cluster resources.

Microsoft Management Console (MMC). An application that provides a graphical user interface and a programming environment in which consoles (collections of administrative tools) can be created, saved, and opened. It is part of the Microsoft Platform Software Development Kit and is available for general use. On managed systems running Windows, the MMC is installed at the same time as Web-based Access.

MMC. See Microsoft Management Console.

MPA. See Management Processor Assistant.

multicast discovery. See discovery, multicast.

N

node. A physical platform that has at least one SMP Expansion Module. As of March 2003, the xSeries 440 is the only server model that contains chassis that can be nodes. Additional attributes are assigned to a physical platform when it is a node. These additional attributes record the number of SMP Expansion Modules, SMP Expansion Module Ports, and RXE Expansion ports on the physical chassis.

notification. See alert.

0

out-of-band communication. Communication that occurs through a modem or other asynchronous connection, for example, service processor alerts sent through a modem. In an IBM Director environment, such communication is independent of both the operating system and interprocess communication (IPC).

P

PCI. See Peripheral Component Interconnect.

PCI-X. See Peripheral Component Interconnect-Extended.

Peripheral Component Interconnect (PCI). A computer bussing architecture that defines electrical and physical standards for electronic interconnection.

Peripheral Component Interconnect-Extended (PCI-X). An enhanced computer bussing architecture that defines electrical and physical standards for electronic interconnection. PCI-X enhances the PCI standard by doubling the throughput capability and providing new adapter-performance options while maintaining backward compatibility with PCI adapters.

PFA. See Predictive Failure Analysis.

physical platform. (1) An IBM Director managed object that represents a remote system that is discovered out-of-band by IBM Director Server. The remote system is discovered through the use of the service location protocol (SLP) and the Remote Supervisor Adapter on the remote system. As of March 2003, the only server models whose chassis can be discovered as physical platforms in this manner are the xSeries 360 and xSeries 440. A physical platform enables identification of some systems without communicating through the operating system or any IBM Director Agent that has been installed on that system. Because IBM Director Agent is not used to provide the support for physical platforms, only limited functionality exists. (2) An IBM Director managed object representing a system that has IBM Director Agent and the Management Processor Assistant (MPA) agent installed.

plug in. See IBM Director extension.

Predictive Failure Analysis (PFA). An IBM technology that periodically measures selected attributes of component activity. If a predefined threshold is met or exceeded, a warning message is generated.

private key. A central component of the digital-signature algorithm. Each management server holds a private key and uses it to generate digital signatures that managed systems use to authenticate a management server's access.

Process Management task. An IBM Director task that manages individual processes on managed systems. Specifically, you can start, stop, and monitor processes and set up process monitors to generate an event whenever an application changes state. You also can issue commands on managed systems.

process monitor. A Process Management subtask that can be used to check for when a specified application process starts, stops, or fails to start running during a specified period of time after system startup or after the monitor is sent to a managed system.

process task. A Process Management subtask that can be used to simplify the running of programs and processes. You can predefine a command that can be run on a managed system or group by dragging a process task onto a managed system or systems.

public key. A central component of the digital-signature algorithm. Each managed system holds a public key that corresponds to the private key held by the management server. When the management server requests access, the managed system sends the management server the public key and a random data block. The management server then generates a digital signature of the data block using its private key and sends it back to the managed system. The managed system then uses the public key to verify the validity of the signature.

R

Rack Manager task. An IBM Director extension available in the Server Plus Pack that can be used to group equipment in virtual racks by associating equipment such as managed systems and devices, networking devices, power devices, and monitors with a rack to visually represent an existing rack in a network environment.

RDM. See Remote Deployment Manager.

Real Time Diagnostics. An IBM Director extension that administrators can use to run industry-standard diagnostic utilities on servers while they are running. It is available for use on servers running Windows 2000 or Windows 2000 Advanced Server only.

redirected distribution. A method of software distribution that uses a file-distribution server.

Remote Control task. An IBM Director task that can be used to manage a remote system by displaying the screen image of the managed system on a management console.

Remote Deployment Manager (RDM). An extension to IBM Director that handles deployment and configuration of IBM systems. Using RDM, a network administrator can remotely flash BIOS, modify configuration settings, perform automated installations of operating systems, back up and recover primary partitions, and permanently erase data when systems are redeployed or retired.

Remote Session task. An IBM Director task that can be used to run command-line programs on a remote managed system. Remote Session uses less network traffic and system resources than the Remote Control task, and therefore is useful in low-bandwidth situations.

Remote Supervisor Adapter. An IBM service processor. It is built into the system board of some xSeries servers and available as an optional adapter for use with others. When used as an ASM gateway, the Remote Supervisor Adapter can communicate with all service processors on the ASM interconnect.

Resource Monitors task. An IBM Director task that can be used to provide statistics about critical system resources, such as microprocessor, disk, and memory usage, and is used to set thresholds to detect potential problems with managed systems or devices. When a threshold is met or exceeded, an event is generated.

resource-monitor threshold. The point at which a resource monitor generates an event.

S

Scheduler. An IBM Director function that executes a single noninteractive task or set of noninteractive tasks at a specific date and time or in a repeating interval.

secure sockets layer (SSL). A security protocol developed by Netscape. Designed to enable secure data transmission on a unsecure network, it provides encryption and authentication using digital certificates such as those provided by the digital-signature algorithm. In the IBM Director environment, it can be used to secure communications between the management server and management console.

Server Plus Pack. See IBM Director Server Plus Pack.

ServeRAID Manager task. An IBM Director task that can be used to monitor ServeRAID controllers that are installed locally or remotely on servers. In IBM Director, you can use the ServeRAID Manager task to view information related to arrays, logical drives, hot-spare drives, and physical drives and view configuration settings. You also can view alerts and locate defunct disk drives.

service location protocol (SLP). A protocol developed by the Internet Engineering Task Force (IETF) to discover the location of services on a network automatically. It is used by IBM Director Server to discover BladeCenter chassis and multi-node servers such as the xSeries 440.

service processor. A generic term for Remote Supervisor Adapters, Advanced System Management processors, Advanced System Management PCI adapters, and integrated system management processors. These hardware-based management processors used in IBM Netfinity and xSeries servers work with IBM Director to provide hardware status and alert notification.

Slot Manager. An Active PCI Manager subtask that can be used to display information about all PCI and PCI-X adapters, analyze PCI and PCI-X performance, and determine the best slots in which to install PCI and PCI-X adapters in a managed system.

SLP. See service location protocol.

SMBIOS. See systems management BIOS.

SMP Expansion Module. An IBM xSeries hardware option. It is a single module that contains microprocessors, disk cache, random access memory, and three SMP Expansion port connections. Two SMP Expansion Modules can fit in a chassis. The IBM xSeries 440 is the first hardware platform that uses SMP Expansion Modules.

SMP Expansion Module Port. A dedicated high-speed port used to interconnect SMP Expansion Modules.

SNMP Access and Trap Forwarding. An IBM Director Agent feature that, when installed on a managed system, enables SNMP-based managers to poll the managed system and receive its alerts. If System Health Monitoring is installed on the managed system also, hardware alerts can be forwarded as SNMP traps.

SNMP Browser task. An IBM Director task that can be used to view and configure the attributes of SNMP devices, for example, hubs, routers, or other SNMP-compliant management devices. You also can use it for SNMP-based management, troubleshooting problems, or monitoring the performance of SNMP devices.

SNMP device. A network device, printer, or computer that has an SNMP device installed or embedded.

SNMP discovery. See discovery, SNMP.

Software Distribution task. An IBM Director task that can be used to import and distribute software packages to an IBM Director managed system or systems. To use the full-featured Software Distribution task (Premium Edition), you must purchase and install the IBM Director Software Distribution (Premium Edition) CD.

Software Rejuvenation task. An IBM Director extension available in the Server Plus Pack that can be used to schedule the restart of managed systems or services and configure predictive rejuvenation, which monitors resource utilization and rejuvenates managed systems automatically before utilization becomes critical.

SSL. See secure sockets layer.

static group. See group, static.

switch module. The BladeCenter component that provides network connectivity for the BladeCenter chassis and blade servers. It also provides interconnectivity between the management module and blade servers.

system. A desktop computer, workstation, server, or mobile computer.

System Availability task. An IBM Director extension available in the Server Plus Pack that can be used to analyze the availability of a managed system or group and display statistics about managed system uptime and downtime through reports and graphical representations. It also can identify problematic managed systems that have had too many unplanned outages over a specified period of time.

System Health Monitoring. An IBM Director Agent feature that handles in-band communication and alert notification for managed systems running Windows. In addition to providing active monitoring of critical system functions, it also facilitates upward integration.

system variable. A user-defined keyword and value pair that can be used to test and track the status of network resources. System variables can be referred to wherever event-data substitution is allowed.

systems management BIOS (SMBIOS). A key requirement of the WfM 2.0 specification. SMBIOS extends the system BIOS to support the retrieval of management data required by the WfM specification. To run IBM Director Agent, a system must support SMBIOS, version 2.2 or later.

Т

target system. A managed system on which an IBM Director task is performed.

task-based group. See group, task-based.

time to live (TTL). The number of times a multicast discovery request is passed between subnets. When the TTL is exceeded, the packet is discarded.

triple data encryption standard (DES). A block cipher algorithm that can be used to encrypt data transmitted between managed systems and the management server. This is a security enhancement of DES that employs three successive DES block operations.

TTL. See time to live.

U

unicast discovery. See discovery, unicast.

Universal Unique Identifier (UUID). A 128-bit character string guaranteed to be globally unique and used to identify components under management. The UUID enables inventory-level functionality and event tracking of nodes, partitions, complexes, and remote I/O enclosures.

Update Assistant. A wizard that can be used to import IBM software and create software packages. It is part of the Software Distribution task.

upward integration. The methods, processes and procedures that allow lower-level systems-management software, such as IBM Director Agent, to work with higher-level systems-management software, such as Tivoli Enterprise[™] or Microsoft SMS.

upward integration module. Software that enables higher-level systems-management software, such as Tivoli Enterprise or Microsoft SMS, to interpret and display data provided by IBM Director Agent. A module also can provide enhancements that allow a system administrator to start IBM Director Agent from within the higher-level systems-management console, as well as collect IBM Director inventory data, and view IBM Director alerts.

UUID. See Universal Unique Identifier.



vital product data (VPD). The key information about a server, its components, POST/BIOS, and service processor. This includes machine type, model and serial number, component FRU number, serial number, manufacturer ID, and slot number; POST/BIOS version number, build level, and build date; and service processor build ID, revision numbers, file name, and release date.

VPD. See vital product data.

W

Wake on LAN®. A technology that enables administrators to remotely turn on systems for off-hours maintenance. A result of the Intel-IBM Advanced Manageability Alliance and part of the Wired for Management Baseline Specification, this technology permits an administrator to remotely turn on a server. Once started, the server can be controlled across the network, thus saving time on automated software installations, upgrades, disk backups, and virus scans.

Web-based Access. An IBM Director Agent feature that, when installed on a managed system running Windows, permits a network administrator to use a Web browser or Microsoft Management Console (MMC) to view real-time asset and health information about the managed system.

Index

Special characters 53, 54 67, 210, 211, 212, 213	Alert Standard Format events (continued) module 54 network 54 operating system 54	BladeCenter (continued) events 31 hardware -specific events 31 BladeCenter Assistant 58
Active PCI Manager events adapter 50 adapter removal 50	operation 54 power supply 53 progress 53 sensor 52 temperature 53	extended attributes 59 tables 58 books 15 building an event action plan 2
bus data change 50 bus speed mismatch 51 locator stop 50 power fault 50 slot 50 slot unavailable 51 too many adapters 51 tables 49 Alert Standard Format 52 table 52 technical information 56 Alert Standard Format events 52 BIOS 53 boot 54 cable interconnect 53	voltage 53 watchdog 54 alerts definition 19 filtering 33 all events filter 28 All Groups, viewing by event action plans 46 All Systems and Devices, viewing event action plans 46 managed systems 46 ASF generating events 19 associations viewing	C Capacity Manager 60 events bottleneck 61 no monitors 61 no response 61 recommendation 61 extended attributes 61 tables 60 CIM events chassis 205 DASD backplane 62, 208 disk space low 63 error log 63, 207 extended attributes 62, 66
case intrusion 52 drivebay 53 environmental 52 fan 53 firmware 53 hardware 53 heartbeat 54	B backplane,event 154 BladeCenter documentation 15 event types 31	fan 63, 205 FTMI 68 FTMI queries 69 generic fan 208 generic voltage 208 LAN leash 63, 206 lease expiration 63, 207

© Copyright IBM Corp. 2004

CIM events (continued)	D	event (continued)
memory PFA 63	deployment events	publishing 24
memory PFE 207	technical information 108	ServeRAID test 204
network 208		sources that generate 19
network adapter 64	design strategies, event action plan 21	types
failed 64, 208	documentation 15	alert 19
offline 64, 208	downloading 17	availability 24
online 64, 208	compatibility documents 17	BladeCenter Assistant-specific
PFA 64, 207	hardware compatibility information 17	events 31
power supply 207	IBM Director code 17	BladeCenter hardware-specific
processor	IBM Director publications 17	events 31
PFA 64	systems-management software 17	i5/OS-specific events 20
PFE 207	duplication event filter 29	resolution 19
redundant network adapter		Windows-specific events 20
failover 64, 206	E	voltage 156
switchback 64, 207	e-mail notification 41	Windows-specific 19, 28, 31
switchover 64, 207	environmental	event action plans
remote login 64, 208	sensor events filter 28	See also event management
server power supply 65	environmental events	alerts and resolutions, filtering 33
ServeRAID health 65, 66	technical information 108	All Systems and Devices 46
SMART drive 65	event	association 46
SMART event 206	Active PCI Manager 49	backing up 47
storage 206, 208	availability 24	Builder
system enclosure 65	BladeCenter Assistant 58	building a new event action plan 25
tables 62	definition 19	customizing action types 36
temperature 65, 206	how they work 19	interface 26
voltage 65, 206	i5/OS-specific 19, 28, 31	building 24
warranty expiration 65, 207	IBM Director Server 21	category, filtering 33
compatibility documents 17	Log All Events 20	creating 24
critical	management 18	date and time of events, filtering 33
events 28	management server 21	design strategies 21
events filter 28	overview 19	event text, filtering 34
customer support 16	processing	example 23
customizing action types 36	i5/OS-specific events 20	exporting
	Windows-specific events 20	from IBM Director Server 47 to Archive 47

event action plans (continued)	event actions	event filters (continued)
exporting (continued)	adding 44	severity levels 32
to HTML 47	customizing 34, 40	simple event filter 28
to XML 47	deleting 44	structuring 23
extended attributes, filtering 33	dragging 40	system variables 34
grouping systems 22, 23	event data substitution variables 37	threshold
how events work 19	example 41, 42	event 29
importing to IBM Director Server 48	history, enabling and viewing 46	event filter 29
Log All Events 20	locating 39	event log
managed group 44	modifying 44	tasks 30
managed systems	testing 39	event subscription, definition 20
applying to 44	types	event text 34
filtering 33	available 34	examples
modifying 44	customizing 36	event action
moving to another management	listing 27	creating a pager notification 41
server 47	event category 33	creating a phone notification 41
naming conventions 18	event data substitution	creating a pop-up message
overview 18	definition 37	notification 42
planning and designing 21	variables 37	creating an e-mail notification 41
qualify filtering criteria 33	Event Filter Builder category 30	event action plan 23
restricting 46	event filters	testing and tracking network
sources of events, filtering 31	adding 44	resources 45
structuring 23	creating 30	ticker-tape messages 36
successful implementation 18	definition 27	exclusion event filter 29
system variables 34	deleting 44	export
systems 44	displaying new 34	event action plans 47
tree 44	dragging 34	extended attributes
urgency of events, filtering 32	duplication event filter 29	Capacity Manager 61
user-defined variables, filtering 34	event action plan 33	event action plan 33
viewing	exclusion event filter 29	event filters 33
associations 46	Hardware Predictive Failure	IBM Director 75
groups 46	events 28	management processor assistant 84
wizard 25, 26	listing types 26	85
See IBM Director 4.20 Installation	modifying 44	mpa 84, 85
and Configuration Guide	preconfigured types 26	SNMP 114
	qualify filtering criteria 33	

extensions	IBM Director Console (continued)	IBM Director Server
publishing events 24	event action plan (continued)	exporting event action plan 47
	importing 48	importing event action plan
F	IBM Director events 70	from archive export 48
-	bad password 75	management server 47
fatal events filter 28	bad user id 75	processing events 21
	console 75	IBM eServer Information Center 17
G	Director agent 76	IBM systems-management software
	disabled user id 76	downloading 17
grouping	downlevel console 76	overview 16
managed systems 22	expired password 76	IBM Web sites
groups	logon failure 75	eServer Information Center 17
viewing by event action plan 46	mib 78	Redbooks 16
	offline 79	ServerProven 17
Н	online 79	Support 17
hardware	process monitors 73	Systems Management Software 17
predictive failure events 28	resource monitors 73, 77	xSeries Systems Management 17
predictive failure events filter 28	mpa 77	import
hardware compatibility 17	process alert 77	event action plans, Archive export 48
harmless events filter 28	process monitors 77	interface
	scheduler 74, 78	Event Action Plan Builder 26
help, IBM Director resources 16	job 78	interim fixes 16
history, event action 46	system 78	IPMI baseboard management controller
HTML files	success 78	generating events 19
event action plan 47	tables 75	generaling cranic
	test 79	
	action 79	L
i5/OS	too many active ids 76	Log All Events 20, 25, 26
events 19, 28, 31	too many active logons 76	
	topology 79	R A
IBM Director Agent	uplevel console 76	M
generating events 19 IBM Director Console	user logoff 76	managed systems
	user logon 76	viewing by
event action plan	IBM Director Hardware and Software	event action plan 46
expanding 44	Compatibility document 17	management processor
exporting 47	Compatibility document	generating events 19

management processor assistant tables 81 Management Processor Assistant BladeCenter hardware-specific events 31 management processor assistant events component 82 chassis 82, 83, 90 DASD 83 fan 84 kvm 84 kvm, owner 84	network resources, testing and tracking 45 network adapter failed event 149 offline events 150 online events 152 switchback 141 switchover 139 notifications definition 19	Redbooks 15 remote login 148 Remote Supervisor Adapter documentation 15 resolution definition 19 filtering 33 Resource Monitors events 18
management processor 86 memory DIMM 87 memory DIMM, failure 87 power subsystem 87, 88 power supply 89 processor blade 89 server 90, 91 switch module 91, 92 USB 92	e-mail 41 pager 41 phones 41 pop-up message 42 O operating system compatibility 17	S security events filter 28 ServeRAID array FlashCopy 177, 178 rebuild 174, 175 synchronization 166, 176 battery
component events technical information 102 environmental 95 temperature 95 voltage 96 physical node 99 platform events 98 management server backing up event action plans 47 moving event action plans 47 Mass Configuration events 80 conflict 80 overwritten 80 table 80 minor events filter 28	pager notification 41 PET, generating events 19 phone notification 41 planning and designing event action plans 21 platform events technical information 111 pop-up message notification 42 power supply event 153 process monitors event 18 publications 15	cache 158 failure 158 compaction completed 179 detected 179 failure 180 compression complete 170 detected 169, 171 failure 170 configuration failure 159 controller added 160

ServeRAID (continued)	ServeRAID (continued)	SNMP events (continued)
controller (continued)	PFA drive 187	extended attributes 114
battery 162, 163	PFA drive fru 189	fan 128
failover 161	polling failure 159	hardware 113
replaced 160	power supply 202	LAN leash 135
controller failure 158	failure 202	lease expiration 136
controllers 157	installation 203	link down 114
decompression	removed 204	link up 114
complete 171	rebuild	memory 143
failure 172	completed 165	PFA 144
defunct drive fru 189	detected 165	power supply 145
enclosure 198	failure 166	processor 142
failure 198	synchronization	redundant network adapter 138
fan 199	completed 167	SMART 132
expansion	failure 167	software 113
completed 181	temperature 201	storage 130
detected 180	failure 201	tables 113
failure 181	test event 204	temperature 124
fan 199	unsupported drive 190, 191, 192,	voltage 126
installed 200	193, 194, 195, 196, 197	warm start 114
removed 200	ServeRAID events 122	warranty expiration 137
FlashCopy	service packs 16	SNMP trap information 124
complete 173	service processors	Software Rejuvenation events 115
detected 172	documentation 15	prediction 115
failure 173	generating events 19	breach limt 115
logical drive	simple event filter	exhaustion 116
blocked 164	definition 28	linux resource 115
critical 163	expanding 27	reconfigured 116
offline 164	predefined filters 28	schedule events 117
state 163, 182, 183, 184, 185, 186,	SNMP	linux daemon 117
187	generating events 19	linux server 117, 118
unblocked 178	SNMP events 113	windows cluster server 118, 119
migration	authentication failure 114	windows server 119, 120
completed 168	chassis 127	windows service 119, 120, 121
detected 168	cold start 114	table 115, 123
failure 169	error loa 147	windows resource 116

Software Rejuvenation events (continued) breach limit 116 exhaustion 116 starting		threshold event filter 29 simple event filter 28 thresholds event action plans 18	
programs with event action plans storage events 122 storage events filter 28 structure event action plan 23 event filters 23 system variables changing 45 event action plan 34 event filters 34 viewing 45	18	ticker-tape messages example 36 trademarks 228 twgescli.exe 20 U unknown events filter 28	
Tewning 43		voltage event 156	
1		W	
tasks event action plans 18 event log 30 publishing events 24 technical information Alert Standard Format 56 terminology alert 19 event 19 event data substitution 37 event subscription 20 notification 19 resolution 19 test and track network resources example 45		warning events filter 28 Web site IBM Director resources 16 IBM Redbooks 16 IBM ServerProven 17 IBM Support 17 IBM Systems Management Software 17 IBM xSeries Systems Management 17 Windows event log generating events 19 events 19, 28, 31 Windows event log 209	
test event action 39		Windows event log description	209

Windows event log event ID 209
Windows event log ServeRAID
events 213
Windows Management Instrumentation
(WMI)
generating events 19
wizards
Event Action Plan 18, 25, 26

X XML files event action plan 47

IBW.

Part Number: 24R9672

Printed in USA

(1P) P/N: 24R9672

