PCI Adapter Placement for E1-700, E1-705, E1-715, E3-700, E3-705 or E3-715 ESCALA Power7



REFERENCE 86 A1 87FF 05

ESCALA Models Reference

The ESCALA Power7 publications concern the following models:

References to 8236-E8C models are irrelevant.

Hardware

February 2013

BULL CEDOC 357 AVENUE PATTON B.P.20845 49008 ANGERS CEDEX 01 FRANCE The following copyright notice protects this book under Copyright laws which prohibit such actions as, but not limited to, copying, distributing, modifying, and making derivative works.

Copyright © Bull SAS 2013

Printed in France

Trademarks and Acknowledgements

We acknowledge the rights of the proprietors of the trademarks mentioned in this manual.

All brand names and software and hardware product names are subject to trademark and/or patent protection.

Quoting of brand and product names is for information purposes only and does not represent trademark misuse.

The information in this document is subject to change without notice. Bull will not be liable for errors contained herein, or for incidental or consequential damages in connection with the use of this material.

Contents

Safety notices
PCI adapter placement for the 31E/2B, 31E/1C, 31E/1D, 31E/2C, or 31E/2D 1
Supported PCI adapters for the 31E/2B, 31E/1C, 31E/1D, 31E/2C, or 31E/2D
PCI adapters placement rules and slot priorities for the 31E/2B, 31E/1C, 31E/1D, 31E/2C, or 31E/2D 8
PCI adapter placement rules and slot priorities for the 31E/2B
PCI adapter placement rules and slot priorities for the 31E/1C or 31E/1D
PCI adapter placement rules and slot priorities for the 31E/2C or 31E/2D
I/O expansion units
PCI slot priorities for the 58/02 and 58/77 expansion units
Notices
Trademarks
Electronic emission notices
Class A Notices
Class B Notices
Terms and conditions

Safety notices

Safety notices may be printed throughout this guide.

- **DANGER** notices call attention to a situation that is potentially lethal or extremely hazardous to people.
- **CAUTION** notices call attention to a situation that is potentially hazardous to people because of some existing condition.
- Attention notices call attention to the possibility of damage to a program, device, system, or data.

World Trade safety information

Several countries require the safety information contained in product publications to be presented in their national languages. If this requirement applies to your country, a safety information booklet is included in the publications package shipped with the product. The booklet contains the safety information in your national language with references to the U.S. English source. Before using a U.S. English publication to install, operate, or service this product, you must first become familiar with the related safety information in the booklet. You should also refer to the booklet any time you do not clearly understand any safety information in the U.S. English publications.

Laser safety information

The servers can use I/O cards or features that are fiber-optic based and that utilize lasers or LEDs.

Laser compliance

The servers may be installed inside or outside of an IT equipment rack.

DANGER

When working on or around the system, observe the following precautions:

Electrical voltage and current from power, telephone, and communication cables are hazardous. To avoid a shock hazard:

- Connect power to this unit only with the provided power cord. Do not use the provided power cord for any other product.
- Do not open or service any power supply assembly.
- Do not connect or disconnect any cables or perform installation, maintenance, or reconfiguration of this product during an electrical storm.
- The product might be equipped with multiple power cords. To remove all hazardous voltages, disconnect all power cords.
- Connect all power cords to a properly wired and grounded electrical outlet. Ensure that the outlet supplies proper voltage and phase rotation according to the system rating plate.
- Connect any equipment that will be attached to this product to properly wired outlets.
- When possible, use one hand only to connect or disconnect signal cables.
- Never turn on any equipment when there is evidence of fire, water, or structural damage.
- Disconnect the attached power cords, telecommunications systems, networks, and modems before you open the device covers, unless instructed otherwise in the installation and configuration procedures.
- Connect and disconnect cables as described in the following procedures when installing, moving, or opening covers on this product or attached devices.

To Disconnect:

- 1. Turn off everything (unless instructed otherwise).
- 2. Remove the power cords from the outlets.
- **3.** Remove the signal cables from the connectors.
- 4. Remove all cables from the devices.
- To Connect:
- 1. Turn off everything (unless instructed otherwise).
- **2.** Attach all cables to the devices.
- **3.** Attach the signal cables to the connectors.
- 4. Attach the power cords to the outlets.
- 5. Turn on the devices.

(D005a)

DANGER

Observe the following precautions when working on or around your IT rack system:

- Heavy equipment-personal injury or equipment damage might result if mishandled.
- Always lower the leveling pads on the rack cabinet.
- Always install stabilizer brackets on the rack cabinet.
- To avoid hazardous conditions due to uneven mechanical loading, always install the heaviest devices in the bottom of the rack cabinet. Always install servers and optional devices starting from the bottom of the rack cabinet.
- Rack-mounted devices are not to be used as shelves or work spaces. Do not place objects on top of rack-mounted devices.



- Each rack cabinet might have more than one power cord. Be sure to disconnect all power cords in the rack cabinet when directed to disconnect power during servicing.
- Connect all devices installed in a rack cabinet to power devices installed in the same rack cabinet. Do not plug a power cord from a device installed in one rack cabinet into a power device installed in a different rack cabinet.
- An electrical outlet that is not correctly wired could place hazardous voltage on the metal parts of the system or the devices that attach to the system. It is the responsibility of the customer to ensure that the outlet is correctly wired and grounded to prevent an electrical shock.

CAUTION

- Do not install a unit in a rack where the internal rack ambient temperatures will exceed the manufacturer's recommended ambient temperature for all your rack-mounted devices.
- Do not install a unit in a rack where the air flow is compromised. Ensure that air flow is not blocked or reduced on any side, front, or back of a unit used for air flow through the unit.
- Consideration should be given to the connection of the equipment to the supply circuit so that overloading of the circuits does not compromise the supply wiring or overcurrent protection. To provide the correct power connection to a rack, refer to the rating labels located on the equipment in the rack to determine the total power requirement of the supply circuit.
- (*For sliding drawers.*) Do not pull out or install any drawer or feature if the rack stabilizer brackets are not attached to the rack. Do not pull out more than one drawer at a time. The rack might become unstable if you pull out more than one drawer at a time.
- (*For fixed drawers.*) This drawer is a fixed drawer and must not be moved for servicing unless specified by the manufacturer. Attempting to move the drawer partially or completely out of the rack might cause the rack to become unstable or cause the drawer to fall out of the rack.

(R001)

CAUTION:

Removing components from the upper positions in the rack cabinet improves rack stability during relocation. Follow these general guidelines whenever you relocate a populated rack cabinet within a room or building:

- Reduce the weight of the rack cabinet by removing equipment starting at the top of the rack cabinet. When possible, restore the rack cabinet to the configuration of the rack cabinet as you received it. If this configuration is not known, you must observe the following precautions:
 - Remove all devices in the 32U position and above.
 - Ensure that the heaviest devices are installed in the bottom of the rack cabinet.
 - Ensure that there are no empty U-levels between devices installed in the rack cabinet below the 32U level.
- If the rack cabinet you are relocating is part of a suite of rack cabinets, detach the rack cabinet from the suite.
- Inspect the route that you plan to take to eliminate potential hazards.
- Verify that the route that you choose can support the weight of the loaded rack cabinet. Refer to the documentation that comes with your rack cabinet for the weight of a loaded rack cabinet.
- Verify that all door openings are at least 760 x 230 mm (30 x 80 in.).
- Ensure that all devices, shelves, drawers, doors, and cables are secure.
- Ensure that the four leveling pads are raised to their highest position.
- Ensure that there is no stabilizer bracket installed on the rack cabinet during movement.
- Do not use a ramp inclined at more than 10 degrees.
- When the rack cabinet is in the new location, complete the following steps:
 - Lower the four leveling pads.
 - Install stabilizer brackets on the rack cabinet.
 - If you removed any devices from the rack cabinet, repopulate the rack cabinet from the lowest position to the highest position.
- If a long-distance relocation is required, restore the rack cabinet to the configuration of the rack cabinet as you received it. Pack the rack cabinet in the original packaging material, or equivalent. Also lower the leveling pads to raise the casters off of the pallet and bolt the rack cabinet to the pallet.

(R002)

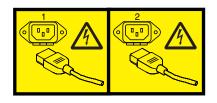
(L001)




(L002)



(L003)



or



All lasers are certified in the U.S. to conform to the requirements of DHHS 21 CFR Subchapter J for class 1 laser products. Outside the U.S., they are certified to be in compliance with IEC 60825 as a class 1 laser product. Consult the label on each part for laser certification numbers and approval information.

CAUTION:

This product might contain one or more of the following devices: CD-ROM drive, DVD-ROM drive, DVD-RAM drive, or laser module, which are Class 1 laser products. Note the following information:

- Do not remove the covers. Removing the covers of the laser product could result in exposure to hazardous laser radiation. There are no serviceable parts inside the device.
- Use of the controls or adjustments or performance of procedures other than those specified herein might result in hazardous radiation exposure.

(C026)

CAUTION:

Data processing environments can contain equipment transmitting on system links with laser modules that operate at greater than Class 1 power levels. For this reason, never look into the end of an optical fiber cable or open receptacle. (C027)

CAUTION:

This product contains a Class 1M laser. Do not view directly with optical instruments. (C028)

CAUTION:

Some laser products contain an embedded Class 3A or Class 3B laser diode. Note the following information: laser radiation when open. Do not stare into the beam, do not view directly with optical instruments, and avoid direct exposure to the beam. (C030)

CAUTION:

The battery contains lithium. To avoid possible explosion, do not burn or charge the battery.

Do Not:

- ____ Throw or immerse into water
- ____ Heat to more than 100°C (212°F)
- ____ Repair or disassemble

Exchange only with the approved part. Recycle or discard the battery as instructed by local regulations. (C003a)

Power and cabling information for NEBS (Network Equipment-Building System) GR-1089-CORE

The following comments apply to the servers that have been designated as conforming to NEBS (Network Equipment-Building System) GR-1089-CORE:

The equipment is suitable for installation in the following:

- Network telecommunications facilities
- Locations where the NEC (National Electrical Code) applies

The intrabuilding ports of this equipment are suitable for connection to intrabuilding or unexposed wiring or cabling only. The intrabuilding ports of this equipment *must not* be metallically connected to the interfaces that connect to the OSP (outside plant) or its wiring. These interfaces are designed for use as intrabuilding interfaces only (Type 2 or Type 4 ports as described in GR-1089-CORE) and require isolation from the exposed OSP cabling. The addition of primary protectors is not sufficient protection to connect these interfaces metallically to OSP wiring.

Note: All Ethernet cables must be shielded and grounded at both ends.

The ac-powered system does not require the use of an external surge protection device (SPD).

The dc-powered system employs an isolated DC return (DC-I) design. The DC battery return terminal *shall not* be connected to the chassis or frame ground.

PCI adapter placement for the 31E/2B, 31E/1C, 31E/1D, 31E/2C, or 31E/2D

Find information about the Peripheral Component Interconnect (PCI), PCI-X, and PCI Express (PCIe) adapters that are supported for the 31E/2B, 31E/1C, 31E/1D, 31E/2C, or 31E/2D systems.

The following features are electromagnetic compatibility (EMC) Class B features. See the Class B Notices in the Hardware Notices section.

Feature	Description
1912, 5736	PCI-X DDR 2.0 Dual Channel Ultra320 SCSI Adapter
1983, 5706	Port 10/100/1000 Base-TX Ethernet PCI-X Adapter
1986, 5713	1 Gb iSCSI TOE PCI-X Adapter
2728	4-port USB PCIe Adapter
4764	PCI-X Cryptographic Coprocessor
4807	PCIe Cryptographic Coprocessor
5717	4-port 10/100/1000 Base-TX PCI Express Adapter
5732	10 Gb Ethernet-CX4 PCI Express Adapter
5748	POWER [®] GXT145 PCI Express Graphics Accelerator
5767	2-port 10/100/1000 Base-TX Ethernet PCI Express Adapter
5768	2-port Gb Ethernet-SX PCI Express Adapter
5769	10 Gb Ethernet-SR PCI Express Adapter
5772	10 Gb Ethernet-LR PCI Express Adapter
5785	4 Port Async EIA-232 PCIe Adapter

Table 1. Electromagnetic compatibility (EMC) Class B features

Supported PCI adapters for the 31E/2B, 31E/1C, 31E/1D, 31E/2C, or 31E/2D

Find information about the Peripheral Component Interconnect (PCI), PCI-X, and PCI Express (PCIe) adapters that are supported for the 31E/2B, 31E/1C, 31E/1D, 31E/2C, or 31E/2D systems.

Find reference information that information technology (IT) personnel and service representatives can use in determining where to install PCI adapters in the 31E/2B, 31E/1C, 31E/1D, 31E/2C, or 31E/2D.

Adapters supported on the AIX[®], , or Linux operating system

Table 2 on page 2 lists the adapters supported on the AIX, , and Linux operating systems. Not all adapters are supported on all operating systems. Exceptions are noted in the Description column.

The following table lists the supported PCIe adapters.

System	Feature code	CCIN	Description
31E/2B, 31E/1C, 31E/1D, 31E/2C, and 31E/2D	5277	57D2	4-port Async EIA-232 PCIe 1X LP Adapter (FC 5277; CCIN 57D2)
			Low-profile adapter
			Extra-high bandwidth
			• Short, x1
			OS support: AIX and Linux operating systems
31E/2C and 31E/2D	5289	57D4	PCIe 2-port Async EIA-232 PCIe 1X LPC Adapter (FC 5289; CCIN 57D4)
			• Short, x1
			• PCIe 1.1
			• Two ports through RJ45 by using the DB9 connector
			• EIA-232 Compatible
			OS support: AIX and Linux operating systems
31E/2B, 31E/1C, 31E/1D,	5290	57D4	PCIe LP 2-port Async EIA-232 Adapter (FC 5290; CCIN 57D4)
31E/2C, and 31E/2D			Low-profile adapter
			• PCIe 1.1
			• Short, x8
			• 2 Ports through RJ45 by using the DB9 connector
			• EIA-232 compatible
			OS support: AIX and Linux operating systems
31E/2C and 31E/2D	5785	57D2	4 Port Async EIA-232 PCIe Adapter (FC 5785; CCIN 57D2)
			• Short, x1
			OS support: AIX and Linux operating systems
31E/2B, 31E/1C, 31E/1D, 31E/2C, and 31E/2D	5273	577D	8 Gb PCI Express Dual-port Fibre Channel Adapter (FC 5273; CCIN 577D)
			Low-profile adapter
			• Short, x8
			OS support: AIX, , and Linux operating systems
31E/2B, 31E/1C, 31E/1D, 31E/2C, and 31E/2D	5276	5774	4-Gb PCI Express Dual-port Fibre Channel Adapter (FC 5276; CCIN 5774)
			Low-profile adapter
			• Short, x4
			• OS support: AIX, , and Linux operating systems
31E/1D and 31E/2D	EN0B	577F	PCIe2 LP 16 Gb 2-port Fibre Channel Adapter (FC EN0B; CCIN 577F)
			• Short, low-profile, x8
			• Extra-high bandwidth
			• OS support: AIX, , and Linux operating systems

Table 2. PCIe adapters supported on the AIX, , or Linux operating system

System	Feature code	CCIN	Description
31E/2C and 31E/2D	5735	577D	 8 Gb PCI Express Dual-port Fibre Channel Adapter (FC 5735; CCIN 577D) Short, x8 Extra-high bandwidth: If only one port is planned to be
			active in normal operation, the adapter is counted as an extra-high bandwidth adapter. If both ports are planned to be active, the adapter must be treated as two extra-high bandwidth adapters.
			• OS support: AIX, , and Linux operating systems
31E/2C and 31E/2D	5773	5773	4 Gb PCI Express Single Port Fibre Channel Adapter (FC 5773; CCIN 5773)
			• Short, x4
			• High bandwidth
			OS support: AIX and Linux operating systems
31E/2C and 31E/2D	5774	5774	4 Gb PCI Express Dual-port Fibre Channel Adapter (FC 5774; CCIN 5774)
			• Short, x4
			Extra-high bandwidth
			OS support: AIX, , and Linux operating systems
31E/1C, 31E/1D, 31E/2C, and 31E/2D	EN0Y	EN0Y	PCIe2 LP 8Gb 4-port Fibre Channel Adapter (FC EN0Y; CCIN EN0Y)
			Short, low-profile
			PCIe generation 2, x8
			• Short form factor plus (SFF+) Host Bus Adapter (HBA)
			• Extra-high bandwidth
			OS support: AIX, , and Linux operating systems
31E/2B, 31E/1C, 31E/1D, 31E/2C, and 31E/2D	5269	5269	POWER GXT145 PCI Express Graphics Accelerator (FC 5269; CCIN 5269)
			Low-profile adapter
			• Short, x1
			OS support: AIX and Linux operating systems
31E/2C and 31E/2D	5748	5748	POWER GXT145 PCI Express Graphics Accelerator (FC 5748; CCIN 5748)
			• Short, x1
			• Not hot-pluggable
			OS support: AIX and Linux operating systems
31E/2B, 31E/1C, 31E/1D, 31E/2C, and 31E/2D	5260	576F	PCIe2 LP 4-port 1 GbE Adapter (FC 5260; CCIN 576F)
			Low-profile adapter
			PCIe generation 1 or generation 2, x4
			High bandwidthFour-port 1 Gb Ethernet
			 • Four-port I GD Enternet • OS support: AIX, , and Linux operating systems
21E/28 21E/1C 21E/1D	5270	2825	
31E/2B, 31E/1C, 31E/1D, 31E/2C, and 31E/2D	5270	2B3B	10 Gb FCoE PCIe Dual-port Adapter (FC 5270; CCIN 2B3B)Low-profile adapter
. , ,			Short, x8
			OS support: AIX and Linux operating systems
			ee support filst and Entax operating systems

Table 2. PCIe adapters supported on the AIX,	, or Linux operating system	(continued)
--	-----------------------------	-------------

System	Feature code	CCIN	Description
31E/2B, 31E/1C, 31E/1D, 31E/2C, and 31E/2D	5271	5717	4-port 10/100/1000 Base-TX PCI Express Adapter (FC 5271; CCIN 5717)
			Low-profile adapter
			• Short, x4
			OS support: AIX and Linux operating systems
31E/2B, 31E/1C, 31E/1D, 31E/2C, and 31E/2D	5272	5732	10 Gb Ethernet-CX4 PCI Express Adapter (FC 5272; CCIN 5272)
			Low-profile adapter
			• Short, x8
			OS support: AIX and Linux operating systems
31E/2B, 31E/1C, 31E/1D, 31E/2C, and 31E/2D	5274	5768	2-port Gb Ethernet-SX PCI Express Adapter (FC 5274; CCIN 5768)
			Low-profile adapter
			• Short, x4
			• OS support: AIX, , and Linux operating systems
31E/2B, 31E/1C, 31E/1D, 31E/2C, and 31E/2D	5275	2B54	10 Gb Ethernet-SR PCI Express Adapter (FC 5275; CCIN 2B54)
			Low-profile adapter
			• Short, x8
			OS support: AIX and Linux operating systems
31E/1C, 31E/1D, 31E/2C, and 31E/2D	5279	2B52	PCIe2 LP 2x10 GbE SFP+ Copper 2x1 GbE UTP Adapter (FC 5279; CCIN 2B52)
			• Low-profile, Short, x8
			• PCIe 2
			OS support: Linux operating system
31E/1C, 31E/1D, 31E/2C, and 31E/2D	5280	2B54	PCIe2 LP 2x10 GbE SR 2x1 GbE UTP Adapter (FC 5280; CCIN 2B54)
			Low-profile, short, x8
			• PCIe 2
			OS support: Linux operating system
31E/2B, 31E/1C, 31E/1D, 31E/2C, and 31E/2D	5281	5767	1 Gb Ethernet UTP 2-port PCIe Adapter (FC 5281; CCIN 5767)
			• Low-profile, short, x8
			• PCIe 2
			• OS support: AIX, , and Linux operating system
31E/1C, 31E/1D, 31E/2C, and	5284	5287	PCIe2 LP 2-port 10 GbE SR Adapter (FC 5284; CCIN 5287)
31E/2D			• Generation 2, x8
			Low-profile adapter
			Extra-high bandwidth
			• 10 GBASE-SR short-reach optics
			• OS support: AIX, (supported only through VIOS), Linux operating systems

System	Feature code	CCIN	Description
31E/1C, 31E/1D, 31E/2C, and 31E/2D	5286	5288	PCIe2 LP 2-port 10 GbE SFP+ Copper Adapter (FC 5286; CCIN 5288)
			Generation 2, low-profile adapter
			Two 10 Gb Ethernet ports
			• Requires available PCIe slot in the FC 5685 PCIe Riser Card (generation 2)
			OS support: AIX and Linux operating systems
31E/2C and 31E/2D	5708	2B3B	10 Gb FCoE PCIe Dual-port Adapter (FC 5708; CCIN 2B3B)
			Regular full-height
			Extra-high bandwidth
			• PCIe 2.0 adapter with x8 generation 1
			Convergence enhanced Ethernet (CEE) supported
			• OS support: AIX, , and Linux operating systems
31E/2C and 31E/2D	5717	5717	4-port 10/100/1000 Base-TX PCI Express Adapter (FC 5717; CCIN 5717)
			• Short, x4
			High bandwidth
			OS support: AIX and Linux operating systems
31E/2C and 31E/2D	5732	2B43	10 Gb Ethernet-CX4 PCI Express Adapter (FC 5732; CCIN 2B43)
			• Short, x8
			Extra-high bandwidth
			OS support: AIX and Linux operating systems
31E/2C and 31E/2D	5767	5767	2-port 10/100/1000 Base-TX Ethernet PCI Express Adapter (FC 5767; CCIN 5767)
			• Short, x4
			High bandwidth
			• OS support: AIX, , and Linux operating systems
31E/2C and 31E/2D	5768	5768	2-port Gigabit Ethernet-SX PCI Express Adapter (FC 5768; CCIN 5768)
			• Short, x4
			High bandwidth
			• OS support: AIX, , and Linux operating systems
31E/2C and 31E/2D	5769	2B44	10 Gb Ethernet-SR PCI Express Adapter (FC 5769; CCIN 2B44)
			• Short, full-high, x8
			Low-profile capable
			Extra-high bandwidth
			OS support: AIX and Linux operating systems
31E/2C and 31E/2D	5772	576E	10 Gb Ethernet-LR PCI Express Adapter (FC 5772; CCIN 576E)
			• Short, x8
			Low-profile capable
			Extra-high bandwidth
			• OS support: AIX, , and Linux operating systems

Table 2. PCIe adapters supported on the AIX, , or Linux operating system (continued)

System	Feature code	CCIN	Description
31E/2C and 31E/2D	5899	576F	 PCIe2 4-port 1 GbE Adapter (FC 5899; CCIN 576F) Regular-height adapter PCIe generation 1 or generation 2, x4
			High bandwidthFour-port 1 Gb Ethernet
			• OS support: AIX, , and Linux operating systems
31E/1C, 31E/1D, 31E/2C, and 31E/2D	9056	5767	 PCIe LP 2-port 1 GbE TX adapter (FC 9056; CCIN 5767) Low-profile, PCIe x4 PCIe 1.0a compliant High bandwidth Two full-duplex 10/100/1000 Base-TX UTP connections to gigabit Ethernet (GbE) LANs
			• OS support: AIX, , and Linux operating systems
31E/1C, 31E/1D, 31E/2C, and 31E/2D	EC27	EC27	PCIe2 LP 2-port 10 GbE RoCE SFP+ adapter (FC EC27; CCIN EC27)
			Short, low-profile
			• PCIe generation 2, x8
			• Extra-high bandwidth, low latency 10 Gb Ethernet
			OS support: AIX and Linux operating systems
			Firmware level 7.6 or later
31E/1D and 31E/2D	EN0J	2B93	PCIe2 LP 4-port (10 Gb FCoE, 1 GbE) SFP+ Adapter (FC EN0J, CCIN 2B93)
			• Extra-high bandwidth
			OS support: AIX, , and Linux operating systems
31E/1C, 31E/1D, 31E/2C, and 31E/2D	EC29	EC29	PCIe2 LP 2-port 10 GbE RoCE SR adapter (FC EC29; CCIN EC29)
			Low-profile adapter
			• PCIe generation 2, x8
			• Extra-high bandwidth, low latency 10 Gb Ethernet
			OS support: AIX and Linux operating systems
			Firmware level 7.6 or later
31E/2C and 31E/2D	2728	57D1	4-port USB PCIe Adapter (FC 2728; CCIN 57D1)
			Low-profile adapter
			Single-slot, half-length PCIe adapter
			• PCIe 1.1
	1000		OS support: AIX and Linux operating systems
31E/2C and 31E/2D	4808	4765	PCIe Cryptographic Coprocessor (FC 4808; CCIN 4765)
			Generation 3 blind-swap cassette
			PCIe x4, full-height, half-length
			OS support: AIX and operating systems

Table 2. PCIe adapters supported on the AIX, , or Linux operating system (continued)

System	Feature code	CCIN	Description
31E/1C, 31E/1D, 31E/2C, and 31E/2D	5283	58E2	PCIe2 LP 2-port 4X InfiniBand QDR Adapter (FC 5283; CCIN 58E2)
			Generation 2 low-profile adapter
			Extra-high bandwidth
			• Requires available PCIe slot in the FC 5685 PCIe Riser Card (generation 2)
			OS support: AIX and Linux operating systems
31E/2B, 31E/1C, 31E/1D, 31E/2C, and 31E/2D	2053	57CD	PCIe RAID and SSD SAS Adapter 3 Gb Low-profile (FC 2053; CCIN 57CD)
			Low-profile adapter, requires two slots
			• Short, x8
			• OS support: AIX, , and Linux operating systems
			• VIOS attachment requires version 2.2, or later
31E/2C and 31E/2D	2055	57CD	PCIe RAID and SSD SAS Adapter 3 Gb with Blind-Swap Cassette (FC 2055; CCIN 57CD)
			Low-profile adapter, requires two slots
			• Short, x8
			• OS support: AIX, , and Linux operating systems
			• VIOS attachment requires version 2.2, or later
31E/2B, 31E/1C, 31E/1D,	5278	57B3	PCIe Dual-x4 SAS Adapter (FC 5278; CCIN 57B3)
31E/2C, and 31E/2D			Low-profile adapter
			• Extra-high bandwidth
			• Short, x8
			• OS support: AIX, , and Linux operating systems
31E/2C and 31E/2D	5805	574E	PCIe 380 MB Cache Dual - x4 3 Gb SAS RAID Adapter (FC 5805; CCIN 574E)
			• Short, dual x4
			SAS RAID adapter
			• Installed in pairs
			• OS support: AIX, , and Linux operating systems
31E/2C and 31E/2D	5901	57B3	PCIe Dual - x4 SAS Adapter (FC 5901; CCIN 57B3)
012, 20 and 012, 2 2	0701	0120	• Short
			Extra-high bandwidth
			• OS support: AIX, , and Linux operating systems
31E/2C and 31E/2D	5913	57B5	PCIe2 1.8-GB Cache RAID SAS Tri-port 6 Gb Adapter (FC 5913; CCIN 57B5)
			 Full-height, short, PCIe2 x8
			Transfer speed of 6 Gbps
			Write cache backup of 1.8 GB
			One PCIe x8 slot per adapter
			Adapters are installed in pairs
			 OS support: AIX, , and Linux operating systems
			ob support. Aix, , and Linux operating systems

Table 2. PCIe adapters supported on the AIX, , or Linux operating system (continued)

System	Feature code	CCIN	Description
31E/2C and 31E/2D	ESA1	57B4	PCIe2 RAID SAS Adapter Dual-port 6 Gb (FC ESA1; CCIN 57B4)
			Regular-height adapter
			PCIe generation 2, x8
			OS support: AIX, , and Linux operating systems
31E/1C, 31E/1D, 31E/2C, and 31E/2D	ESA2	57B4	PCIe2 RAID SAS Adapter Dual-port 6 Gb LP (FC ESA2; CCIN 57B4)
			Short, low-profile
			PCIe generation 2, x8
			OS support: AIX, , and Linux operating systems
31E/2C and 31E/2D	2893	576C	PCI Express 2-Line WAN with Modem (FC 2893; CCIN 576C)
			• Short, x4
			• Non-CIM
			• OS support: AIX, , and Linux operating systems
31E/2C and 31E/2D	2894	576C	PCI Express 2-Line WAN with Modem (FC 2894; CCIN 576C)
			• Short, x4
			• CIM
			• OS support: AIX, , and Linux operating systems

Table 2. PCIe adapters supported on the AIX, , or Linux operating system (continued)

PCI adapters placement rules and slot priorities for the 31E/2B, 31E/1C, 31E/1D, 31E/2C, or 31E/2D

Find information about the placement rules and slot priorities for the Peripheral Component Interconnect (PCI), PCI-X, and PCI Express (PCIe) adapters that are supported for the 31E/2B, 31E/1C, 31E/1D, 31E/2C, or 31E/2D systems that contain the POWER7[®] processor and the associated I/O expansion units.

PCI adapter placement rules and slot priorities for the 31E/2B

Some adapters must be placed in specific PCI Express (PCIe) slots to function correctly or to perform optimally. Learn how to determine the slot to install PCI adapters for the 31E/2B system.

PCI slot descriptions

Figure 1 on page 9 shows the rear view of the 31E/2B system with the location codes for the PCI adapter slots. Table 3 on page 9 describes the slots. Table 4 on page 9 shows details of the slot priorities and the maximum supported adapters on the 31E/2B system.

All slots in this system are low-profile slots only. Each PCIe is a separate PCI host bridge (PHB).

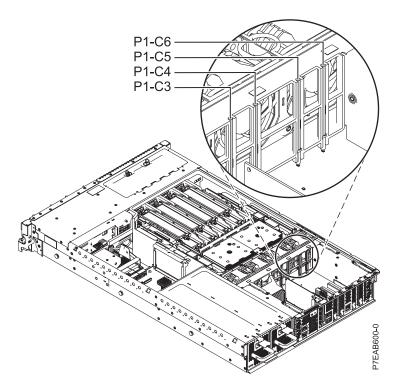


Figure 1. Rear view of the 31E/2B with location codes for the PCI slots

Table 3. PCI slot locations and descriptions	

Slot	Location code	Description	РНВ	Adapter size
Slot 1	P1-C3	PCIe x8	PCIe PHB0 module A	Low-profile
Slot 2	P1-C4	PCIe x8	PCIe PHB1 module A	Low-profile
Slot 3	P1-C5	PCIe x8	PCIe PHB2 module A	Low-profile
Slot 4	P1-C6	PCIe x8	PCIe PHB3 module A	Low-profile

PCIe adapters

All slots in this system are the same and have equal importance while installing the adapter. Use this information to identify slot placement priorities and the maximum number of specified adapters that you can install. Verify whether the adapter is supported for your system. For details about the supported adapters, see "Supported PCI adapters for the 31E/2B, 31E/1C, 31E/1D, 31E/2C, or 31E/2D" on page 1.

Table 4. Adapter slot priorities and maximums for PCIe adapters

Feature code	Description	Maximum number of adapters supported per system
5277	4-port Async EIA-232 PCIe 1X LP Adapter (FC 5277; CCIN 57D2)	4
	Low-profile adapter	
	• Extra-high bandwidth	
	• Short, x1	
	OS support: AIX and Linux operating systems	

Feature code	Description	Maximum number of adapters supported per
5290		system
5290	PCIe LP 2-port Async EIA-232 Adapter (FC 5290; CCIN 57D4)Low-profile adapter	4
	PCIe 1.1	
	• Short, x8	
	 2 Ports through RJ45 by using the DB9 connector 	
	 EIA-232 compatible 	
	OS support: AIX and Linux operating systems	
5273	8 Gb PCI Express Dual-port Fibre Channel Adapter (FC 5273; CCIN 577D)	4
	Low-profile adapter	
	• Short, x8	
	• OS support: AIX, , and Linux operating systems	
5276	4-Gb PCI Express Dual-port Fibre Channel Adapter (FC 5276; CCIN 5774)	4
	Low-profile adapter	
	• Short, x4	
	• OS support: AIX, , and Linux operating systems	
5269	POWER GXT145 PCI Express Graphics Accelerator (FC 5269; CCIN 5269)	4
	Low-profile adapter	
	• Short, x1	
	OS support: AIX and Linux operating systems	
5260	PCIe2 LP 4-port 1 GbE Adapter (FC 5260; CCIN 576F)	4
	Low-profile adapter	
	• PCIe generation 1 or generation 2, x4	
	• High bandwidth	
	Four-port 1 Gb Ethernet	
	• OS support: AIX, , and Linux operating systems	
5270	10 Gb FCoE PCIe Dual-port Adapter (FC 5270; CCIN 2B3B)	4
	Low-profile adapter	
	• Short, x8	
	OS support: AIX and Linux operating systems	
5271	4-port 10/100/1000 Base-TX PCI Express Adapter (FC 5271; CCIN 5717)	4
	Low-profile adapter	
	• Short, x4	
	OS support: AIX and Linux operating systems	
5272	10 Gb Ethernet-CX4 PCI Express Adapter (FC 5272; CCIN 5272)	4
	Low-profile adapter	
	• Short, x8	
	OS support: AIX and Linux operating systems	

Table 4. Adapter slot priorities and maximums for PCIe adapters (continued)

Feature code	Description	Maximum number of adapters supported per system
5274	2-port Gb Ethernet-SX PCI Express Adapter (FC 5274; CCIN 5768)	4
	Low-profile adapter	
	• Short, x4	
	OS support: AIX, , and Linux operating systems	
5275	10 Gb Ethernet-SR PCI Express Adapter (FC 5275; CCIN 2B54)	4
	Low-profile adapter	
	• Short, x8	
	OS support: AIX and Linux operating systems	
5281	1 Gb Ethernet UTP 2-port PCIe Adapter (FC 5281; CCIN 5767)	4
	• Low-profile, short, x8	
	• PCIe 2	
	OS support: AIX, , and Linux operating system	
2053	PCIe RAID and SSD SAS Adapter 3 Gb Low-profile (FC 2053; CCIN 57CD)	2
	Low-profile adapter, requires two slots	
	• Short, x8	
	OS support: AIX, , and Linux operating systems	
	• VIOS attachment requires version 2.2, or later	
5278	PCIe Dual-x4 SAS Adapter (FC 5278; CCIN 57B3)	4
	Low-profile adapter	
	• Extra-high bandwidth	
	• Short, x8	
	OS support: AIX, , and Linux operating systems	

Table 4. Adapter slot priorities and maximums for PCIe adapters (continued)

Performance notes

Use the information in this section to help determine the maximum number of adapters that can be placed in a system while still maintaining optimum performance.

Performance notes regarding GX++ channel adapters

Table 4 on page 9 identifies the slot placement priorities and the maximum number of specified adapters that can be installed for connectivity. However, for optimum performance, you might want to further limit the total number of high bandwidth and extra-high bandwidth adapters. The system supports the FC 5266 GX++ dual port adapter. When plugging in these adapters, if only one adapter is being configured it must be placed in the GX++ slot 2. This placement helps distribute the I/O traffic over the GX buses to the processors.

PCI adapter placement rules and slot priorities for the 31E/1C or 31E/1D

Some adapters must be placed in specific PCI Express (PCIe) slots to function correctly or to perform optimally. Learn how to determine the slot to install PCI adapters for the 31E/1C or 31E/1D system.

PCI slot descriptions

The 31E/1C or 31E/1D system has five PCIe x8 G2 low-profile slots and one PCIe x4 low-profile slot. All slots support enhanced error handling (EEH), but are not hot pluggable. Figure 2 shows the rear view of the system with the location codes for the PCI adapter slots. Table 5 describes the slots. All slots in this system are low-profile slots only. Each PCIe is a separate PCI host bridge (PHB). PCIe slots 1 and 4 have an x16 connector and the other slots have an x8 connector.

For the information about the maximum adapters supported on your system, see Table 6 on page 13.

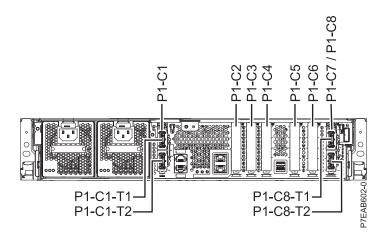


Figure 2. Rear view of the system with location codes

Table 5. PCI slot locations and descriptions
--

Slot	Location code	Description	РНВ	Adapter size
Slot 1	P1-C2	PCIe x8 G2	PCIe-PHB5	Low-profile
Slot 2	P1-C3	PCIe x8 G2	PCIe-PHB4	Low-profile
Slot 3	P1-C4	PCIe x8 G2	PCIe-PHB3	Low-profile
Slot 4	P1-C5	PCIe x8 G2	PCIe-PHB2	Low-profile
Slot 5	P1-C6	PCIe x8 G2	PCIe-PHB1	Low-profile
Slot 6 ^{1, 2}	P1-C7	PCIe x4 G2	PCIe-PHB0	Low-profile

² The following PCIe adapters are not supported at PCIe slot 6 (P1-C7):

- FC 5277
- FC 5269
- FC 5278

PCIe adapters

Use this information to identify slot placement priorities and the maximum number of specified adapters that you can install. Verify whether the adapter is supported for your system. For details about the supported adapters, see "Supported PCI adapters for the 31E/2B, 31E/1C, 31E/1D, 31E/2C, or 31E/2D" on page 1.

Feature	Description	Clat anionities	Maximum number of adapters
code	Description	Slot priorities	supported
5277	4-port Async EIA-232 PCIe 1X LP Adapter (FC 5277; CCIN 57D2)	1, 2, 3, 4, 5 ¹	5
	Low-profile adapter		
	Extra-high bandwidth		
	• Short, x1		
	OS support: AIX and Linux operating systems		
5290	PCIe LP 2-port Async EIA-232 Adapter (FC 5290; CCIN 57D4)	1, 2, 3, 4, 5, 6	5
	Low-profile adapter		
	• PCIe 1.1		
	• Short, x8		
	• 2 Ports through RJ45 by using the DB9 connector		
	• EIA-232 compatible		
	OS support: AIX and Linux operating systems		
5273	8 Gb PCI Express Dual-port Fibre Channel Adapter (FC 5273; CCIN 577D)	1, 2, 3, 4, 5, 6	5
	Low-profile adapter		
	• Short, x8		
	• OS support: AIX, , and Linux operating systems		
5276	4-Gb PCI Express Dual-port Fibre Channel Adapter (FC 5276; CCIN 5774)	1, 2, 3, 4, 5, 6	5
	Low-profile adapter		
	• Short, x4		
	• OS support: AIX, , and Linux operating systems		
EN0B	PCIe2 LP 16 Gb 2-port Fibre Channel Adapter (FC EN0B; CCIN 577F)	1, 2, 3, 4, 5, 6	5
	• Short, low-profile, x8		
	• Extra-high bandwidth		
	• OS support: AIX, , and Linux operating systems		
EN0Y	PCIe2 LP 8Gb 4-port Fibre Channel Adapter (FC EN0Y; CCIN EN0Y)	1, 2, 3, 4, 5, 6	5
	Short, low-profile		
	• PCIe generation 2, x8		
	• Short form factor plus (SFF+) Host Bus Adapter (HBA)		
	• Extra-high bandwidth		
	• OS support: AIX, , and Linux operating systems		
5269	POWER GXT145 PCI Express Graphics Accelerator (FC 5269; CCIN 5269)	1, 2, 3, 4, 5 ¹	4
	Low-profile adapter		
	• Short, x1		
	• OS support: AIX and Linux operating systems		

Table 6. Adapter slot priorities and maximums for PCIe adapters

Feature code			Maximum number of adapters supported	
5260	PCIe2 LP 4-port 1 GbE Adapter (FC 5260; CCIN 576F)	Slot priorities 6, 1, 2, 3, 4, 5	6	
5200	Low-profile adapter	0, 1, 2, 3, 4, 3	0	
	 PCIe generation 1 or generation 2, x4 			
	High bandwidth			
	Four-port 1 Gb Ethernet			
	• OS support: AIX, , and Linux operating systems			
5270	10 Gb FCoE PCIe Dual-port Adapter (FC 5270; CCIN 2B3B)	1, 2, 3, 4, 5, 6	5	
	Low-profile adapter			
	• Short, x8			
	OS support: AIX and Linux operating systems			
5271	4-port 10/100/1000 Base-TX PCI Express Adapter (FC 5271; CCIN 5717)	1, 2, 3, 4, 5, 6	5	
	Low-profile adapter			
	• Short, x4			
	OS support: AIX and Linux operating systems			
5272	10 Gb Ethernet-CX4 PCI Express Adapter (FC 5272; CCIN 5272)	1, 2, 3, 4, 5, 6	5	
	Low-profile adapter			
	• Short, x8			
	OS support: AIX and Linux operating systems			
5274	2-port Gb Ethernet-SX PCI Express Adapter (FC 5274; CCIN 5768)	1, 2, 3, 4, 5, 6	5	
	Low-profile adapter			
	• Short, x4			
	• OS support: AIX, , and Linux operating systems			
5275	10 Gb Ethernet-SR PCI Express Adapter (FC 5275; CCIN 2B54)	1, 2, 3, 4, 5, 6	5	
	Low-profile adapter			
	• Short, x8			
	OS support: AIX and Linux operating systems			
5279	PCIe2 LP 2x10 GbE SFP+ Copper 2x1 GbE UTP Adapter (FC 5279; CCIN 2B52)	1, 2, 3, 4, 5, 6	5	
	Low-profile, Short, x8			
	• PCIe 2			
	OS support: Linux operating system			
5280	PCIe2 LP 2x10 GbE SR 2x1 GbE UTP Adapter (FC 5280; CCIN 2B54)	1, 2, 3, 4, 5, 6	5	
	• Low-profile, short, x8			
	• PCIe 2			
	OS support: Linux operating system			

Table 6. Adapter slot priorities and maximums for PCIe adapters (continued)

Feature code			Maximum number of adapters supported	
		Slot priorities	5	
5281	1 Gb Ethernet UTP 2-port PCIe Adapter (FC 5281; CCIN 5767)	1, 2, 3, 4, 5, 6	5	
	Low-profile, short, x8			
	• PCIe 2			
	• OS support: AIX, , and Linux operating system			
5284	PCIe2 LP 2-port 10 GbE SR Adapter (FC 5284; CCIN 5287)	1, 2, 3, 4, 5, 6	5	
	Generation 2, x8			
	Low-profile adapter			
	Extra-high bandwidth			
	• 10 GBASE-SR short-reach optics			
	• OS support: AIX, (supported only through VIOS), Linux operating systems			
5286	PCIe2 LP 2-port 10 GbE SFP+ Copper Adapter (FC 5286; CCIN 5288)	1, 2, 3, 4, 5, 6	5	
	Generation 2, low-profile adapter			
	Two 10 Gb Ethernet ports			
	• Requires available PCIe slot in the FC 5685 PCIe Riser Card (generation 2)			
	OS support: AIX and Linux operating systems			
9056	PCIe LP 2-port 1 GbE TX adapter (FC 9056; CCIN 5767)	6, 1, 2, 3, 4, 5	1	
	Low-profile, PCIe x4			
	PCIe 1.0a compliant			
	High bandwidth			
	Two full-duplex 10/100/1000 Base-TX UTP connections to gigabit Ethernet (GbE) LANs			
	• OS support: AIX, , and Linux operating systems			
EC27	PCIe2 LP 2-port 10 GbE RoCE SFP+ adapter (FC EC27; CCIN EC27)	1, 2, 3, 4, 5, 6	5	
	Short, low-profile			
	PCIe generation 2, x8			
	• Extra-high bandwidth, low latency 10 Gb Ethernet			
	• OS support: AIX and Linux operating systems			
	Firmware level 7.6 or later			
EN0J	PCIe2 LP 4-port (10 Gb FCoE, 1 GbE) SFP+ Adapter (FC EN0J, CCIN 2B93)	1, 2, 3, 4, 5, 6	5	
	Extra-high bandwidth			
	• OS support: AIX, , and Linux operating systems			
EC29	PCIe2 LP 2-port 10 GbE RoCE SR adapter (FC EC29; CCIN EC29)	1, 2, 3, 4, 5, 6	5	
	Low-profile adapter			
	PCIe generation 2, x8			
	Extra-high bandwidth, low latency 10 Gb Ethernet			
	OS support: AIX and Linux operating systems			
	Firmware level 7.6 or later			

Table 6. Adapter slot priorities and maximums for PCIe adapters (continued)

Feature code	Description	Slot priorities	Maximum number of adapters supported
5283	PCIe2 LP 2-port 4X InfiniBand QDR Adapter (FC 5283; CCIN 58E2)	1, 2, 3, 4, 5, 6	2
	Generation 2 low-profile adapter		
	• Extra-high bandwidth		
	• Requires available PCIe slot in the FC 5685 PCIe Riser Card (generation 2)		
	OS support: AIX and Linux operating systems		
2053	PCIe RAID and SSD SAS Adapter 3 Gb Low-profile (FC 2053; CCIN 57CD)	1, 3, 5 ²	
	Low-profile adapter, requires two slots		
	• Short, x8		
	• OS support: AIX, , and Linux operating systems		
	• VIOS attachment requires version 2.2, or later		
5278	PCIe Dual-x4 SAS Adapter (FC 5278; CCIN 57B3)	1, 2, 3, 4, 5 ¹	5
	Low-profile adapter		
	Extra-high bandwidth		
	• Short, x8		
	OS support: AIX, , and Linux operating systems		
ESA2	PCIe2 RAID SAS Adapter Dual-port 6 Gb LP (FC ESA2; CCIN 57B4)	1, 2, 3, 4, 5, 6	2
	Short, low-profile		
	• PCIe generation 2, x8		
	• OS support: AIX, , and Linux operating systems		
¹ The adap	ter can be installed in any slot other than slot 6 and is	not supported in s	lot 6.
		* *	
² The adap	ter requires two adjacent slots.		

Table 6. Adapter slot priorities and maximums for PCIe adapters (continued)

Performance notes

Use the information in this section to help determine the maximum number of adapters that can be placed in a system while still maintaining optimum performance.

Performance notes regarding GX++ channel adapters

Table 6 on page 13 identifies the slot placement priorities and the maximum number of specified adapters that can be installed for connectivity. However, for optimum performance, you might want to further limit the total number of high bandwidth and extra-high bandwidth adapters. The system supports only one type of GX++ adapter, feature code (FC) EJ0H (GX++ LP 1-port PCIe2 x8 adapter). When plugging in these adapters, if only one adapter is being configured it must be placed in the GX++ slot 2. This placement helps distribute the I/O traffic over the GX buses to the processors.

PCI adapter placement rules and slot priorities for the 31E/2C or 31E/2D

Some adapters must be placed in specific PCI Express (PCIe) slots to function correctly or to perform optimally. Learn how to determine the slot to install PCI adapters for the 31E/2C or 31E/2D system.

PCI slot descriptions

The 31E/2C or 31E/2D system has five PCIe x8 G2 low-profile slots and one PCIe x4 low-profile slot. All slots support enhanced error handling (EEH), but are not hot pluggable. Figure 3 shows the rear view of the system with the location codes for the PCI adapter slots. Table 7 provides information about the slots. All slots in this system are low-profile slots only. Each PCIe is a separate PCI host bridge (PHB). PCIe slots 1 and 4 have an x16 connector and the other slots have x8 connector.

For the information about the maximum adapters supported on your system, see Table 8 on page 18.

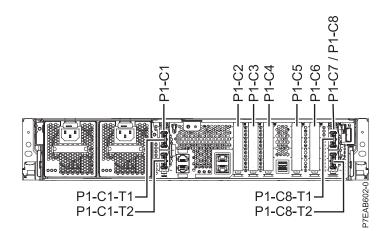


Figure 3. Rear view of the system with location codes

Slot	Location code	Description	РНВ	Adapter size
Slot 1 ¹	P1-C2	PCIe x8 G2	PCIe-PHB5	Low-profile
Slot 2	P1-C3	PCIe x8 G2	PCIe-PHB4	Low-profile
Slot 3	P1-C4	PCIe x8 G2	PCIe-PHB3	Low-profile
Slot 4	P1-C5	PCIe x8 G2	PCIe-PHB2	Low-profile
Slot 5 ¹	P1-C6	PCIe x8 G2	PCIe-PHB1	Low-profile
Slot 6 ^{1, 2}	P1-C7	PCIe x4 G2	PCIe-PHB0	Low-profile

Table 7. PCI slot locations and descriptions

¹Slot 1, slot 5, and slot 6 availability:

• If the 2-Port 12X InfiniBand2 adapter (feature code (FC) EJ0G) is installed in GX++ slot 2 in the 31E/2C system, slot 6 (P1-C7), slot 5 (P1-C6), and slot 1 (P1-C2) are not available to install any PCI adapter.

• The FC EJOG adapter occupies slot 6 and slot 5

• The SPCN connector on the GX adapter tailstock occupies slot 1

² The following PCIe adapters are not supported at PCIe slot 6 (P1-C7):

- FC 5269
- FC 5277
- FC 5278

PCIe adapters

Use this information to identify slot placement priorities and the maximum number of specified adapters that you can install. Verify whether the adapter is supported for your system. For details about the supported adapters, see "Supported PCI adapters for the 31E/2B, 31E/1C, 31E/1D, 31E/2C, or 31E/2D" on page 1.

Feature code	Description	Slot priorities	Maximum number of adapters supported
5277	4-port Async EIA-232 PCIe 1X LP Adapter (FC 5277; CCIN 57D2)	1, 2, 3, 4, 5 ¹	5
	Low-profile adapter		
	Extra-high bandwidth		
	• Short, x1		
	OS support: AIX and Linux operating systems		
5289	PCIe 2-port Async EIA-232 PCIe 1X LPC Adapter (FC 5289; CCIN 57D4)	6	20
	• Short, x1		
	• PCIe 1.1		
	• Two ports through RJ45 by using the DB9 connector		
	• EIA-232 Compatible		
	OS support: AIX and Linux operating systems		
5290	PCIe LP 2-port Async EIA-232 Adapter (FC 5290; CCIN 57D4)	1, 2, 3, 4, 5, 6	2
	Low-profile adapter		
	• PCIe 1.1		
	• Short, x8		
	• 2 Ports through RJ45 by using the DB9 connector		
	• EIA-232 compatible		
	OS support: AIX and Linux operating systems		
5785	4 Port Async EIA-232 PCIe Adapter (FC 5785; CCIN 57D2)	1, 2, 3, 4, 5, 6	20
	Chart 1		

Table 8. Adapter slot priorities and maximums for PCIe adapters

	• 2 Ports through RJ45 by using the DB9 connector		
	• EIA-232 compatible		
	OS support: AIX and Linux operating systems		
5785	4 Port Async EIA-232 PCIe Adapter (FC 5785; CCIN 57D2)	1, 2, 3, 4, 5, 6	20
	• Short, x1		
	• OS support: AIX and Linux operating systems		
5273	8 Gb PCI Express Dual-port Fibre Channel Adapter (FC 5273; CCIN 577D)	1, 2, 3, 4, 5, 6	5
	Low-profile adapter		
	• Short, x8		
	• OS support: AIX, , and Linux operating systems		
5276	4-Gb PCI Express Dual-port Fibre Channel Adapter (FC 5276; CCIN 5774)	1, 2, 3, 4, 5, 6	5
	Low-profile adapter		
	• Short, x4		
	• OS support: AIX, , and Linux operating systems		

Feature code	Description	Slot priorities	Maximum number of adapters supported
EN0B	PCIe2 LP 16 Gb 2-port Fibre Channel Adapter (FC EN0B; CCIN 577F)	1, 2, 3, 4, 5, 6	5
	Short, low-profile, x8		
	Extra-high bandwidth		
	OS support: AIX, , and Linux operating systems		
5735	8 Gb PCI Express Dual-port Fibre Channel Adapter (FC 5735; CCIN 577D)	6	20
	• Short, x8		
	• Extra-high bandwidth: If only one port is planned to be active in normal operation, the adapter is counted as an extra-high bandwidth adapter. If both ports are planned to be active, the adapter must be treated as two extra-high bandwidth adapters.		
	OS support: AIX, , and Linux operating systems		
5773	4 Gb PCI Express Single Port Fibre Channel Adapter (FC 5773; CCIN 5773)	6	20
	• Short, x4		
	High bandwidth		
	OS support: AIX and Linux operating systems		
5774	4 Gb PCI Express Dual-port Fibre Channel Adapter (FC 5774; CCIN 5774)	6	20
	• Short, x4		
	Extra-high bandwidth		
	OS support: AIX, , and Linux operating systems		
EN0Y	PCIe2 LP 8Gb 4-port Fibre Channel Adapter (FC EN0Y; CCIN EN0Y)	1, 2, 3, 4, 5, 6	5
	Short, low-profile		
	• PCIe generation 2, x8		
	• Short form factor plus (SFF+) Host Bus Adapter (HBA)		
	Extra-high bandwidth		
	• OS support: AIX, , and Linux operating systems		
5269	POWER GXT145 PCI Express Graphics Accelerator (FC 5269; CCIN 5269)	1, 2, 3, 4, 5 ¹	5
	Low-profile adapter		
	• Short, x1		
	• OS support: AIX and Linux operating systems		
5748	POWER GXT145 PCI Express Graphics Accelerator (FC 5748; CCIN 5748)	6	8
	• Short, x1		
	Not hot-pluggable		
	• OS support: AIX and Linux operating systems		

Table 8. Adapter slot priorities and maximums for PCIe adapters (continued)

Feature code	Description	Slot priorities	Maximum number of adapters supported
5260	PCIe2 LP 4-port 1 GbE Adapter (FC 5260; CCIN 576F)	6, 1, 2, 3, 4, 5	6
	Low-profile adapter		
	• PCIe generation 1 or generation 2, x4		
	High bandwidth		
	• Four-port 1 Gb Ethernet		
	• OS support: AIX, , and Linux operating systems		
5270	10 Gb FCoE PCIe Dual-port Adapter (FC 5270; CCIN 2B3B)	1, 2, 3, 4, 5, 6	5
	Low-profile adapter		
	• Short, x8		
	OS support: AIX and Linux operating systems		
5271	4-port 10/100/1000 Base-TX PCI Express Adapter (FC 5271; CCIN 5717)	1, 2, 3, 4, 5, 6	5
	Low-profile adapter		
	• Short, x4		
	OS support: AIX and Linux operating systems		
5272	10 Gb Ethernet-CX4 PCI Express Adapter (FC 5272; CCIN 5272)	1, 2, 3, 4, 5, 6	5
	Low-profile adapter		
	• Short, x8		
	OS support: AIX and Linux operating systems		
5274	2-port Gb Ethernet-SX PCI Express Adapter (FC 5274; CCIN 5768)	1, 2, 3, 4, 5, 6	5
	Low-profile adapter		
	• Short, x4		
	• OS support: AIX, , and Linux operating systems		
5275	10 Gb Ethernet-SR PCI Express Adapter (FC 5275; CCIN 2B54)	1, 2, 3, 4, 5 ¹	5
	Low-profile adapter		
	• Short, x8		
	OS support: AIX and Linux operating systems		
5279	PCIe2 LP 2x10 GbE SFP+ Copper 2x1 GbE UTP Adapter (FC 5279; CCIN 2B52)	1, 2, 3, 4, 5, 6	5
	• Low-profile, Short, x8		
	• PCIe 2		
	• OS support: Linux operating system		
5280	PCIe2 LP 2x10 GbE SR 2x1 GbE UTP Adapter (FC 5280; CCIN 2B54)	1, 2, 3, 4, 5, 6	5
	Low-profile, short, x8		
	• PCIe 2		
	OS support: Linux operating system		

Table 8. Adapter slot priorities and maximums for PCIe adapters (continued)

Feature code	Description	Slot priorities	Maximum number of adapters supported
5281	1 Gb Ethernet UTP 2-port PCIe Adapter (FC 5281; CCIN 5767)	1, 2, 3, 4, 5, 6	5
	• Low-profile, short, x8		
	• PCIe 2		
	• OS support: AIX, , and Linux operating system		
5284	PCIe2 LP 2-port 10 GbE SR Adapter (FC 5284; CCIN 5287)	1, 2, 3, 4, 5, 6	5
	• Generation 2, x8		
	Low-profile adapter		
	• Extra-high bandwidth		
	• 10 GBASE-SR short-reach optics		
	• OS support: AIX, (supported only through VIOS), Linux operating systems		
5286	PCIe2 LP 2-port 10 GbE SFP+ Copper Adapter (FC 5286; CCIN 5288)	1, 2, 3, 4, 5, 6	5
	Generation 2, low-profile adapter		
	• Two 10 Gb Ethernet ports		
	• Requires available PCIe slot in the FC 5685 PCIe Riser Card (generation 2)		
	OS support: AIX and Linux operating systems		
5708	10 Gb FCoE PCIe Dual-port Adapter (FC 5708; CCIN 2B3B)	6	20
	• Regular full-height		
	• Extra-high bandwidth		
	• PCIe 2.0 adapter with x8 generation 1		
	Convergence enhanced Ethernet (CEE) supported		
	• OS support: AIX, , and Linux operating systems		
5717	4-port 10/100/1000 Base-TX PCI Express Adapter (FC 5717; CCIN 5717)	6	20
	• Short, x4		
	• High bandwidth		
	OS support: AIX and Linux operating systems		
5732	10 Gb Ethernet-CX4 PCI Express Adapter (FC 5732; CCIN 2B43)	6	20
	• Short, x8		
	• Extra-high bandwidth		
	• OS support: AIX and Linux operating systems		
5767	2-port 10/100/1000 Base-TX Ethernet PCI Express Adapter (FC 5767; CCIN 5767)	1, 2, 3, 4, 5, 6	20
	• Short, x4		
	• High bandwidth		
	• OS support: AIX, , and Linux operating systems		

Table 8. Adapter slot priorities and maximums for PCIe adapters (continued)

Feature code	Description	Slot priorities	Maximum number of adapters supported
5768	2-port Gigabit Ethernet-SX PCI Express Adapter (FC 5768; CCIN 5768)	6	20
	• Short, x4		
	High bandwidth		
	OS support: AIX, , and Linux operating systems		
5769	10 Gb Ethernet-SR PCI Express Adapter (FC 5769; CCIN 2B44)	6	20
	• Short, full-high, x8		
	Low-profile capable		
	• Extra-high bandwidth		
	OS support: AIX and Linux operating systems		
5772	10 Gb Ethernet-LR PCI Express Adapter (FC 5772; CCIN 576E)	1, 2, 3, 4, 5 ¹	20
	• Short, x8		
	Low-profile capable		
	Extra-high bandwidth		
	OS support: AIX, , and Linux operating systems		
5899	PCIe2 4-port 1 GbE Adapter (FC 5899; CCIN 576F)	1, 2, 3, 4, 5, 6	20
	Regular-height adapter		
	• PCIe generation 1 or generation 2, x4		
	High bandwidth		
	Four-port 1 Gb Ethernet		
	• OS support: AIX, , and Linux operating systems		
9056	PCIe LP 2-port 1 GbE TX adapter (FC 9056; CCIN 5767)	6, 1, 2, 3, 4, 5	1
	Low-profile, PCIe x4		
	PCIe 1.0a compliant		
	High bandwidth		
	Two full-duplex 10/100/1000 Base-TX UTP connections to gigabit Ethernet (GbE) LANs		
	• OS support: AIX, , and Linux operating systems		
EC27	PCIe2 LP 2-port 10 GbE RoCE SFP+ adapter (FC EC27; CCIN EC27)	1, 2, 3, 4, 5, 6	5
	Short, low-profile		
	• PCIe generation 2, x8		
	• Extra-high bandwidth, low latency 10 Gb Ethernet		
	OS support: AIX and Linux operating systems		
	• Firmware level 7.6 or later		
EN0J	PCIe2 LP 4-port (10 Gb FCoE, 1 GbE) SFP+ Adapter (FC EN0J, CCIN 2B93)	1, 2, 3, 4, 5, 6	5
	Extra-high bandwidth		
	• OS support: AIX, , and Linux operating systems		

 Table 8. Adapter slot priorities and maximums for PCIe adapters (continued)

Feature code	Description	Slot priorities	Maximum number of adapters supported
EC29	PCIe2 LP 2-port 10 GbE RoCE SR adapter (FC EC29; CCIN EC29)	1, 2, 3, 4, 5, 6	5
	Low-profile adapter		
	• PCIe generation 2, x8		
	Extra-high bandwidth, low latency 10 Gb Ethernet		
	OS support: AIX and Linux operating systems		
	• Firmware level 7.6 or later		
2728	4-port USB PCIe Adapter (FC 2728; CCIN 57D1)	6	20
	Low-profile adapter		
	Single-slot, half-length PCIe adapter		
	• PCIe 1.1		
	OS support: AIX and Linux operating systems		
4808	PCIe Cryptographic Coprocessor (FC 4808; CCIN 4765)	1, 2, 3, 4, 5, 6	8
	Generation 3 blind-swap cassette		
	PCIe x4, full-height, half-length		
	OS support: AIX and operating systems		
5283	PCIe2 LP 2-port 4X InfiniBand QDR Adapter (FC 5283; CCIN 58E2)	1, 2, 3, 4, 5, 6	2
	Generation 2 low-profile adapter		
	• Extra-high bandwidth		
	• Requires available PCIe slot in the FC 5685 PCIe Riser Card (generation 2)		
	OS support: AIX and Linux operating systems		
2053	PCIe RAID and SSD SAS Adapter 3 Gb Low-profile (FC 2053; CCIN 57CD)	1, 3, 5 ²	2
	• Low-profile adapter, requires two slots		
	• Short, x8		
	• OS support: AIX, , and Linux operating systems		
	• VIOS attachment requires version 2.2, or later		
2055	PCIe RAID and SSD SAS Adapter 3 Gb with Blind-Swap Cassette (FC 2055; CCIN 57CD)	1, 3, 5 ²	10
	Low-profile adapter, requires two slots		
	• Short, x8		
	• OS support: AIX, , and Linux operating systems		
	• VIOS attachment requires version 2.2, or later		
5278	PCIe Dual-x4 SAS Adapter (FC 5278; CCIN 57B3)	1, 2, 3, 4, 5 ¹	5
	Low-profile adapter		
	Extra-high bandwidth		
	• Short, x8		
	• OS support: AIX, , and Linux operating systems		

Table 8. Adapter slot priorities and maximums for PCIe adapters (continued)

 PCIe 380 MB Cache Dual - x4 3 Gb SAS RAID Adapter (FC 5805; CCIN 574E) Short, dual x4 SAS RAID adapter Installed in pairs OS support: AIX, , and Linux operating systems PCIe Dual - x4 SAS Adapter (FC 5901; CCIN 57B3) Short Extra-high bandwidth OS support: AIX, , and Linux operating systems PCIe2 1.8-GB Cache RAID SAS Tri-port 6 Gb Adapter (FC 5913; CCIN 57B5) Full-height, short, PCIe2 x8 Transfer speed of 6 Gbps Write cache hadown of 1 8 CP 	1, 2, 3, 4, 5, 6 1, 2, 3, 4, 5, 6 1, 2, 3, 4, 5, 6	supported 20 20 20 20 20 16
 SAS RAID adapter Installed in pairs OS support: AIX, , and Linux operating systems PCIe Dual - x4 SAS Adapter (FC 5901; CCIN 57B3) Short Extra-high bandwidth OS support: AIX, , and Linux operating systems PCIe2 1.8-GB Cache RAID SAS Tri-port 6 Gb Adapter (FC 5913; CCIN 57B5) Full-height, short, PCIe2 x8 Transfer speed of 6 Gbps 		
 Installed in pairs OS support: AIX, , and Linux operating systems PCIe Dual - x4 SAS Adapter (FC 5901; CCIN 57B3) Short Extra-high bandwidth OS support: AIX, , and Linux operating systems PCIe2 1.8-GB Cache RAID SAS Tri-port 6 Gb Adapter (FC 5913; CCIN 57B5) Full-height, short, PCIe2 x8 Transfer speed of 6 Gbps 		
 OS support: AIX, , and Linux operating systems PCIe Dual - x4 SAS Adapter (FC 5901; CCIN 57B3) Short Extra-high bandwidth OS support: AIX, , and Linux operating systems PCIe2 1.8-GB Cache RAID SAS Tri-port 6 Gb Adapter (FC 5913; CCIN 57B5) Full-height, short, PCIe2 x8 Transfer speed of 6 Gbps 		
 PCIe Dual - x4 SAS Adapter (FC 5901; CCIN 57B3) Short Extra-high bandwidth OS support: AIX, , and Linux operating systems PCIe2 1.8-GB Cache RAID SAS Tri-port 6 Gb Adapter (FC 5913; CCIN 57B5) Full-height, short, PCIe2 x8 Transfer speed of 6 Gbps 		
 Short Extra-high bandwidth OS support: AIX, , and Linux operating systems PCIe2 1.8-GB Cache RAID SAS Tri-port 6 Gb Adapter (FC 5913; CCIN 57B5) Full-height, short, PCIe2 x8 Transfer speed of 6 Gbps 		
 Extra-high bandwidth OS support: AIX, , and Linux operating systems PCIe2 1.8-GB Cache RAID SAS Tri-port 6 Gb Adapter (FC 5913; CCIN 57B5) Full-height, short, PCIe2 x8 Transfer speed of 6 Gbps 	1, 2, 3, 4, 5, 6	16
 OS support: AIX, , and Linux operating systems PCIe2 1.8-GB Cache RAID SAS Tri-port 6 Gb Adapter (FC 5913; CCIN 57B5) Full-height, short, PCIe2 x8 Transfer speed of 6 Gbps 	1, 2, 3, 4, 5, 6	16
 PCIe2 1.8-GB Cache RAID SAS Tri-port 6 Gb Adapter (FC 5913; CCIN 57B5) Full-height, short, PCIe2 x8 Transfer speed of 6 Gbps 	1, 2, 3, 4, 5, 6	16
(FC 5913; CCIN 57B5)Full-height, short, PCIe2 x8Transfer speed of 6 Gbps	1, 2, 3, 4, 5, 6	16
Transfer speed of 6 Gbps		
· ·	1	
• Write each a headrup of 19 CP		
Write cache backup of 1.8 GB		
One PCIe x8 slot per adapter		
Adapters are installed in pairs		
• OS support: AIX, , and Linux operating systems		
PCIe2 RAID SAS Adapter Dual-port 6 Gb (FC ESA1; CCIN 57B4)	6	20
Regular-height adapter		
• PCIe generation 2, x8		
• OS support: AIX, , and Linux operating systems		
PCIe2 RAID SAS Adapter Dual-port 6 Gb LP (FC ESA2; CCIN 57B4)	1, 2, 3, 4, 5, 6	2
Short, low-profile		
• PCIe generation 2, x8		
• OS support: AIX, , and Linux operating systems		
PCI Express 2-Line WAN with Modem (FC 2893; CCIN 576C)	6	20
• Short, x4		
• Non-CIM		
• OS support: AIX, , and Linux operating systems		
PCI Express 2-Line WAN with Modem (FC 2894; CCIN 576C)	6	20
• Short, x4		
• CIM		
• OS support: AIX, , and Linux operating systems		
er can be installed in any slot other than slot 6 and is a	not supported in sl	ot 6.
	 Adapters are installed in pairs OS support: AIX, , and Linux operating systems PCIe2 RAID SAS Adapter Dual-port 6 Gb (FC ESA1; CCIN 57B4) Regular-height adapter PCIe generation 2, x8 OS support: AIX, , and Linux operating systems PCIe2 RAID SAS Adapter Dual-port 6 Gb LP (FC ESA2; CCIN 57B4) Short, low-profile PCIe generation 2, x8 OS support: AIX, , and Linux operating systems PCI generation 2, x8 OS support: AIX, , and Linux operating systems PCI Express 2-Line WAN with Modem (FC 2893; CCIN 576C) Short, x4 Non-CIM OS support: AIX, , and Linux operating systems PCI Express 2-Line WAN with Modem (FC 2894; CCIN 576C) Short, x4 OS support: AIX, , and Linux operating systems 	 Adapters are installed in pairs OS support: AIX, , and Linux operating systems PCIe2 RAID SAS Adapter Dual-port 6 Gb (FC ESA1; CCIN 57B4) Regular-height adapter PCIe generation 2, x8 OS support: AIX, , and Linux operating systems PCIe2 RAID SAS Adapter Dual-port 6 Gb LP (FC ESA2; CCIN 57B4) Short, low-profile PCIe generation 2, x8 OS support: AIX, , and Linux operating systems PCI egeneration 2, x8 OS support: AIX, , and Linux operating systems PCI Express 2-Line WAN with Modem (FC 2893; CCIN 576C) Short, x4 Non-CIM OS support: AIX, , and Linux operating systems PCI Express 2-Line WAN with Modem (FC 2894; CCIN 576C) Short, x4 OS support: AIX, , and Linux operating systems PCI Express 2-Line WAN with Modem (FC 2894; CCIN 576C) Short, x4 OS support: AIX, , and Linux operating systems PCI Express 2-Line WAN with Modem (FC 2894; CCIN 576C) Short, x4 OS support: AIX, , and Linux operating systems PCI Express 2-Line WAN with Modem (FC 2894; CCIN 576C) Short, x4 OS support: AIX, , and Linux operating systems PCI Express 2-Line WAN with Modem (FC 2894; CCIN 576C) Short, x4 OS support: AIX, , and Linux operating systems

Table 8. Adapter slot priorities and maximums for PCIe adapters (continued)

Performance notes

Use the information in this section to help determine the maximum number of adapters that can be placed in a system while still maintaining optimum performance.

Performance notes regarding GX++ channel adapters

Table 8 on page 18 identifies the slot placement priorities and the maximum number of specified adapters that can be installed for connectivity. However, for optimum performance, you might want to further limit the total number of high-bandwidth and extra-high bandwidth adapters. The system supports the following GX++ adapters feature codes (FCs):

- FC EJ0G: 2-Port 12X InfiniBand2 adapter
- FC EJ0H: GX++ LP 1-port PCIe2 x8 adapter

When plugging FC EJ0G GX adapter, ensure that it is placed in GX++ slot 2. If this adapter is installed in GX++ slot 2, PCIe slot 6 (P1-C7) is not available to install any PCIe adapter. Also, the system power control network (SPCN) cable of this GX adapter is installed in PCIe slot 1 (P1-C2).

The FC EJ0H GX adapter can be installed in any GX++ slot. The PCIe cable, such as FC EN05 or FC EN07, connects the FC EJ0H GX adapter and the 58/88 PCIe storage enclosure to the system.

Note: The FC EJ0H GX adapter provides only half of the FC 58/88 PCIe storage enclosure connections required.

The I/O enclosures, such as FC 5802 and FC 5877, are supported for the 31E/2C or 31E/2D system.

I/O expansion units

Find information about the Peripheral Component Interconnect (PCI), PCI-X, and PCI Express (PCIe) adapters supported in the I/O expansion units that are supported for the systems servers that contain the POWER7 processor.

PCI slot priorities for the 58/02 and 58/77 expansion units

Learn about the PCI Express (PCIe) slots in the 58/02 and 58/77 expansion units.

System description

The 58/02 and 58/77 expansion units are 19-inch, rack-mountable, I/O expansion drawers that are designed to be attached to the system using 12X double data rate (DDR) cables.

The expansion units can accommodate 10 generation-3 cassettes. These cassettes can be installed and removed without removing the drawer from the rack. The expansion units do not support I/O processor (IOP) adapters.

Note: PCIe2 adapters that provide extra-high bandwidths are not supported in the 58/02 and 58/77 expansion units.

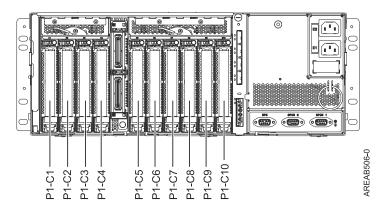


Figure 4. Rear view. This figure shows the rear view of the expansion unit.

T , , , , , , , , , , , , , , , , , , ,		
Table 9. Location code descriptions.	I his table describes the location	codes that are shown in Figure 4.

Location code	I/O chip	PCI host bridge (PHB)	Description
P1-C1	I/O chip 1	PHB1	PCIe x8 slot
P1-C2		PHB2	
P1-C3		РНВ3	
P1-C4	I/O chip 2	PHB4	
P1-C5		PHB5	
P1-C6		РНВ6	
P1-C7	I/O chip 3	PHB7	
P1-C8		PHB8	
P1-C9		РНВ9	
P1-C10		PHB10	

Slot priority

The slot priority for all adapters is P1-C1, P1-C4, P1-C2, P1-C5, P1-C3, P1-C6, P1-C7, P1-C8, P1-C9, and P1-C10.

There are three I/O chips. Each I/O chip controls three or 4 PCI host bridges (PHBs) and each PCIe slot connects directly to a PHB.

- One I/O chip controls slots P1-C1, P1-C2, and P1-C3.
- A second I/O chip controls slots P1-C4, P1-C5, and P1-C6.
- A third I/O chips controls slots P1-C7, P1-C8, P1-C9, and P1-C10.

For best performance, fill P1-C1, P1-C4, P1-C2, P1-C5, P1-C3, and P1-C6 first with the highest bandwidth adapters. Then fill the remaining slots.

Notices

This information was developed for products and services offered in the U.S.A.

The manufacturer may not offer the products, services, or features discussed in this document in other countries. Consult the manufacturer's representative for information on the products and services currently available in your area. Any reference to the manufacturer's product, program, or service is not intended to state or imply that only that product, program, or service may be used. Any functionally equivalent product, program, or service that does not infringe any intellectual property right of the manufacturer may be used instead. However, it is the user's responsibility to evaluate and verify the operation of any product, program, or service.

The manufacturer may have patents or pending patent applications covering subject matter described in this document. The furnishing of this document does not grant you any license to these patents. You can send license inquiries, in writing, to the manufacturer.

The following paragraph does not apply to the United Kingdom or any other country where such provisions are inconsistent with local law: THIS PUBLICATION IS PROVIDED "AS IS" WITHOUT WARRANTY OF ANY KIND, EITHER EXPRESS OR IMPLIED, INCLUDING, BUT NOT LIMITED TO, THE IMPLIED WARRANTIES OF NON-INFRINGEMENT, MERCHANTABILITY OR FITNESS FOR A PARTICULAR PURPOSE. Some states do not allow disclaimer of express or implied warranties in certain transactions, therefore, this statement may not apply to you.

This information could include technical inaccuracies or typographical errors. Changes are periodically made to the information herein; these changes will be incorporated in new editions of the publication. The manufacturer may make improvements and/or changes in the product(s) and/or the program(s) described in this publication at any time without notice.

Any references in this information to websites not owned by the manufacturer are provided for convenience only and do not in any manner serve as an endorsement of those websites. The materials at those websites are not part of the materials for this product and use of those websites is at your own risk.

The manufacturer may use or distribute any of the information you supply in any way it believes appropriate without incurring any obligation to you.

Any performance data contained herein was determined in a controlled environment. Therefore, the results obtained in other operating environments may vary significantly. Some measurements may have been made on development-level systems and there is no guarantee that these measurements will be the same on generally available systems. Furthermore, some measurements may have been estimated through extrapolation. Actual results may vary. Users of this document should verify the applicable data for their specific environment.

Information concerning products not produced by this manufacturer was obtained from the suppliers of those products, their published announcements or other publicly available sources. This manufacturer has not tested those products and cannot confirm the accuracy of performance, compatibility or any other claims related to products not produced by this manufacturer. Questions on the capabilities of products not produced by this manufacturer should be addressed to the suppliers of those products.

All statements regarding the manufacturer's future direction or intent are subject to change or withdrawal without notice, and represent goals and objectives only.

The manufacturer's prices shown are the manufacturer's suggested retail prices, are current and are subject to change without notice. Dealer prices may vary.

This information is for planning purposes only. The information herein is subject to change before the products described become available.

This information contains examples of data and reports used in daily business operations. To illustrate them as completely as possible, the examples include the names of individuals, companies, brands, and products. All of these names are fictitious and any similarity to the names and addresses used by an actual business enterprise is entirely coincidental.

If you are viewing this information in softcopy, the photographs and color illustrations may not appear.

The drawings and specifications contained herein shall not be reproduced in whole or in part without the written permission of the manufacturer.

The manufacturer has prepared this information for use with the specific machines indicated. The manufacturer makes no representations that it is suitable for any other purpose.

The manufacturer's computer systems contain mechanisms designed to reduce the possibility of undetected data corruption or loss. This risk, however, cannot be eliminated. Users who experience unplanned outages, system failures, power fluctuations or outages, or component failures must verify the accuracy of operations performed and data saved or transmitted by the system at or near the time of the outage or failure. In addition, users must establish procedures to ensure that there is independent data verification before relying on such data in sensitive or critical operations. Users should periodically check the manufacturer's support websites for updated information and fixes applicable to the system and related software.

Homologation statement

This product may not be certified in your country for connection by any means whatsoever to interfaces of public telecommunications networks. Further certification may be required by law prior to making any such connection. Contact an IBM representative or reseller for any questions.

Trademarks

IBM, the IBM logo, and ibm.com are trademarks or registered trademarks of International Business Machines Corp., registered in many jurisdictions worldwide. Other product and service names might be trademarks of IBM or other companies. A current list of IBM trademarks is available on the web at Copyright and trademark information at www.ibm.com/legal/copytrade.shtml.

INFINIBAND, InfiniBand Trade Association, and the INFINIBAND design marks are trademarks and/or service marks of the INFINIBAND Trade Association.

Linux is a registered trademark of Linus Torvalds in the United States, other countries, or both.

Electronic emission notices

When attaching a monitor to the equipment, you must use the designated monitor cable and any interference suppression devices supplied with the monitor.

Class A Notices

The following Class A statements apply to the servers.

Federal Communications Commission (FCC) statement

Note: This equipment has been tested and found to comply with the limits for a Class A digital device, pursuant to Part 15 of the FCC Rules. These limits are designed to provide reasonable protection against

harmful interference when the equipment is operated in a commercial environment. This equipment generates, uses, and can radiate radio frequency energy and, if not installed and used in accordance with the instruction manual, may cause harmful interference to radio communications. Operation of this equipment in a residential area is likely to cause harmful interference, in which case the user will be required to correct the interference at his own expense.

Properly shielded and grounded cables and connectors must be used in order to meet FCC emission limits. IBM is not responsible for any radio or television interference caused by using other than recommended cables and connectors or by unauthorized changes or modifications to this equipment. Unauthorized changes or modifications could void the user's authority to operate the equipment.

This device complies with Part 15 of the FCC rules. Operation is subject to the following two conditions: (1) this device may not cause harmful interference, and (2) this device must accept any interference received, including interference that may cause undesired operation.

Industry Canada Compliance Statement

This Class A digital apparatus complies with Canadian ICES-003.

Avis de conformité à la réglementation d'Industrie Canada

Cet appareil numérique de la classe A est conforme à la norme NMB-003 du Canada.

European Community Compliance Statement

This product is in conformity with the protection requirements of EU Council Directive 2004/108/EC on the approximation of the laws of the Member States relating to electromagnetic compatibility. IBM[®] cannot accept responsibility for any failure to satisfy the protection requirements resulting from a non-recommended modification of the product, including the fitting of non-IBM option cards.

This product has been tested and found to comply with the limits for Class A Information Technology Equipment according to European Standard EN 55022. The limits for Class A equipment were derived for commercial and industrial environments to provide reasonable protection against interference with licensed communication equipment.

European Community contact: IBM Deutschland GmbH Technical Regulations, Department M372 IBM-Allee 1, 71139 Ehningen, Germany Tele: +49 7032 15 2941 email: lugi@de.ibm.com

Warning: This is a Class A product. In a domestic environment, this product may cause radio interference, in which case the user may be required to take adequate measures.

VCCI Statement - Japan

この装置は、クラスA 情報技術装置です。この装置を家庭環境で使用すると電波妨害 を引き起こすことがあります。この場合には使用者が適切な対策を講ずるよう要求され ることがあります。 VCCI-A

The following is a summary of the VCCI Japanese statement in the box above:

This is a Class A product based on the standard of the VCCI Council. If this equipment is used in a domestic environment, radio interference may occur, in which case, the user may be required to take corrective actions.

Japanese Electronics and Information Technology Industries Association (JEITA) Confirmed Harmonics Guideline (products less than or equal to 20 A per phase)

高調波ガイドライン適合品

Japanese Electronics and Information Technology Industries Association (JEITA) Confirmed Harmonics Guideline with Modifications (products greater than 20 A per phase)

高調波ガイドライン準用品

Electromagnetic Interference (EMI) Statement - People's Republic of China

声 明 此为A级产品,在生活环境中、 该产品可能会造成无线电干扰。 在这种情况下,可能需要用户对其 干扰采取切实可行的措施。

Declaration: This is a Class A product. In a domestic environment this product may cause radio interference in which case the user may need to perform practical action.

Electromagnetic Interference (EMI) Statement - Taiwan

警告使用者: 這是甲類的資訊產品,在 居住的環境中使用時,可 能會造成射頻干擾,在這 種情況下,使用者會被要 求採取某些適當的對策。

The following is a summary of the EMI Taiwan statement above.

Warning: This is a Class A product. In a domestic environment this product may cause radio interference in which case the user will be required to take adequate measures.

Electromagnetic Interference (EMI) Statement - Korea

이 기기는 업무용(A급)으로 전자파적합기기로 서 판매자 또는 사용자는 이 점을 주의하시기 바라며, 가정외의 지역에서 사용하는 것을 목 적으로 합니다.

Germany Compliance Statement

Deutschsprachiger EU Hinweis: Hinweis für Geräte der Klasse A EU-Richtlinie zur Elektromagnetischen Verträglichkeit

Dieses Produkt entspricht den Schutzanforderungen der EU-Richtlinie 2004/108/EG zur Angleichung der Rechtsvorschriften über die elektromagnetische Verträglichkeit in den EU-Mitgliedsstaaten und hält die Grenzwerte der EN 55022 Klasse A ein.

Um dieses sicherzustellen, sind die Geräte wie in den Handbüchern beschrieben zu installieren und zu betreiben. Des Weiteren dürfen auch nur von der IBM empfohlene Kabel angeschlossen werden. IBM übernimmt keine Verantwortung für die Einhaltung der Schutzanforderungen, wenn das Produkt ohne Zustimmung von IBM verändert bzw. wenn Erweiterungskomponenten von Fremdherstellern ohne Empfehlung von IBM gesteckt/eingebaut werden.

EN 55022 Klasse A Geräte müssen mit folgendem Warnhinweis versehen werden: "Warnung: Dieses ist eine Einrichtung der Klasse A. Diese Einrichtung kann im Wohnbereich Funk-Störungen verursachen; in diesem Fall kann vom Betreiber verlangt werden, angemessene Maßnahmen zu ergreifen und dafür aufzukommen."

Deutschland: Einhaltung des Gesetzes über die elektromagnetische Verträglichkeit von Geräten

Dieses Produkt entspricht dem "Gesetz über die elektromagnetische Verträglichkeit von Geräten (EMVG)". Dies ist die Umsetzung der EU-Richtlinie 2004/108/EG in der Bundesrepublik Deutschland.

Zulassungsbescheinigung laut dem Deutschen Gesetz über die elektromagnetische Verträglichkeit von Geräten (EMVG) (bzw. der EMC EG Richtlinie 2004/108/EG) für Geräte der Klasse A

Dieses Gerät ist berechtigt, in Übereinstimmung mit dem Deutschen EMVG das EG-Konformitätszeichen - CE - zu führen.

Verantwortlich für die Einhaltung der EMV Vorschriften ist der Hersteller: International Business Machines Corp. New Orchard Road Armonk, New York 10504 Tel: 914-499-1900

Der verantwortliche Ansprechpartner des Herstellers in der EU ist: IBM Deutschland GmbH Technical Regulations, Abteilung M372 IBM-Allee 1, 71139 Ehningen, Germany Tel: +49 7032 15 2941 email: lugi@de.ibm.com Generelle Informationen:

Das Gerät erfüllt die Schutzanforderungen nach EN 55024 und EN 55022 Klasse A.

Electromagnetic Interference (EMI) Statement - Russia

ВНИМАНИЕ! Настоящее изделие относится к классу А. В жилых помещениях оно может создавать радиопомехи, для снижения которых необходимы дополнительные меры

Class B Notices

The following Class B statements apply to features designated as electromagnetic compatibility (EMC) Class B in the feature installation information.

Federal Communications Commission (FCC) statement

This equipment has been tested and found to comply with the limits for a Class B digital device, pursuant to Part 15 of the FCC Rules. These limits are designed to provide reasonable protection against harmful interference in a residential installation.

This equipment generates, uses, and can radiate radio frequency energy and, if not installed and used in accordance with the instructions, may cause harmful interference to radio communications. However, there is no guarantee that interference will not occur in a particular installation.

If this equipment does cause harmful interference to radio or television reception, which can be determined by turning the equipment off and on, the user is encouraged to try to correct the interference by one or more of the following measures:

- Reorient or relocate the receiving antenna.
- Increase the separation between the equipment and receiver.
- Connect the equipment into an outlet on a circuit different from that to which the receiver is connected.
- Consult an IBM-authorized dealer or service representative for help.

Properly shielded and grounded cables and connectors must be used in order to meet FCC emission limits. Proper cables and connectors are available from IBM-authorized dealers. IBM is not responsible for any radio or television interference caused by unauthorized changes or modifications to this equipment. Unauthorized changes or modifications could void the user's authority to operate this equipment.

This device complies with Part 15 of the FCC rules. Operation is subject to the following two conditions: (1) this device may not cause harmful interference, and (2) this device must accept any interference received, including interference that may cause undesired operation.

Industry Canada Compliance Statement

This Class B digital apparatus complies with Canadian ICES-003.

Avis de conformité à la réglementation d'Industrie Canada

Cet appareil numérique de la classe B est conforme à la norme NMB-003 du Canada.

European Community Compliance Statement

This product is in conformity with the protection requirements of EU Council Directive 2004/108/EC on the approximation of the laws of the Member States relating to electromagnetic compatibility. IBM cannot accept responsibility for any failure to satisfy the protection requirements resulting from a non-recommended modification of the product, including the fitting of non-IBM option cards.

This product has been tested and found to comply with the limits for Class B Information Technology Equipment according to European Standard EN 55022. The limits for Class B equipment were derived for typical residential environments to provide reasonable protection against interference with licensed communication equipment.

European Community contact: IBM Deutschland GmbH Technical Regulations, Department M372 IBM-Allee 1, 71139 Ehningen, Germany Tele: +49 7032 15 2941 email: lugi@de.ibm.com

VCCI Statement - Japan

この装置は、クラスB情報技術装置です。この装置は、家庭環境で使用 することを目的としていますが、この装置がラジオやテレビジョン受信機に 近接して使用されると、受信障害を引き起こすことがあります。 取扱説明書に従って正しい取り扱いをして下さい。 VCCI-B

Japanese Electronics and Information Technology Industries Association (JEITA) Confirmed Harmonics Guideline (products less than or equal to 20 A per phase)

高調波ガイドライン適合品

Japanese Electronics and Information Technology Industries Association (JEITA) Confirmed Harmonics Guideline with Modifications (products greater than 20 A per phase)

高調波ガイドライン準用品

Electromagnetic Interference (EMI) Statement - Korea

이 기기는 가정용(B급)으로 전자파적합기기로 서 주로 가정에서 사용하는 것을 목적으로 하 며, 모든 지역에서 사용할 수 있습니다.

Germany Compliance Statement

Deutschsprachiger EU Hinweis: Hinweis für Geräte der Klasse B EU-Richtlinie zur Elektromagnetischen Verträglichkeit

Dieses Produkt entspricht den Schutzanforderungen der EU-Richtlinie 2004/108/EG zur Angleichung der Rechtsvorschriften über die elektromagnetische Verträglichkeit in den EU-Mitgliedsstaaten und hält die Grenzwerte der EN 55022 Klasse B ein.

Um dieses sicherzustellen, sind die Geräte wie in den Handbüchern beschrieben zu installieren und zu betreiben. Des Weiteren dürfen auch nur von der IBM empfohlene Kabel angeschlossen werden. IBM übernimmt keine Verantwortung für die Einhaltung der Schutzanforderungen, wenn das Produkt ohne Zustimmung von IBM verändert bzw. wenn Erweiterungskomponenten von Fremdherstellern ohne Empfehlung von IBM gesteckt/eingebaut werden.

Deutschland: Einhaltung des Gesetzes über die elektromagnetische Verträglichkeit von Geräten

Dieses Produkt entspricht dem "Gesetz über die elektromagnetische Verträglichkeit von Geräten (EMVG)". Dies ist die Umsetzung der EU-Richtlinie 2004/108/EG in der Bundesrepublik Deutschland.

Zulassungsbescheinigung laut dem Deutschen Gesetz über die elektromagnetische Verträglichkeit von Geräten (EMVG) (bzw. der EMC EG Richtlinie 2004/108/EG) für Geräte der Klasse B

Dieses Gerät ist berechtigt, in Übereinstimmung mit dem Deutschen EMVG das EG-Konformitätszeichen - CE - zu führen.

Verantwortlich für die Einhaltung der EMV Vorschriften ist der Hersteller: International Business Machines Corp. New Orchard Road Armonk, New York 10504 Tel: 914-499-1900

Der verantwortliche Ansprechpartner des Herstellers in der EU ist: IBM Deutschland GmbH Technical Regulations, Abteilung M372 IBM-Allee 1, 71139 Ehningen, Germany Tel: +49 7032 15 2941 email: lugi@de.ibm.com

Generelle Informationen:

Das Gerät erfüllt die Schutzanforderungen nach EN 55024 und EN 55022 Klasse B.

Terms and conditions

Permissions for the use of these publications are granted subject to the following terms and conditions.

Applicability: These terms and conditions are in addition to any terms of use for the manufacturer website.

Personal Use: You may reproduce these publications for your personal, noncommercial use provided that all proprietary notices are preserved. You may not distribute, display or make derivative works of these publications, or any portion thereof, without the express consent of the manufacturer.

Commercial Use: You may reproduce, distribute and display these publications solely within your enterprise provided that all proprietary notices are preserved. You may not make derivative works of

these publications, or reproduce, distribute or display these publications or any portion thereof outside your enterprise, without the express consent of the manufacturer.

Rights: Except as expressly granted in this permission, no other permissions, licenses or rights are granted, either express or implied, to the Publications or any information, data, software or other intellectual property contained therein.

The manufacturer reserves the right to withdraw the permissions granted herein whenever, in its discretion, the use of the publications is detrimental to its interest or, as determined by the manufacturer, the above instructions are not being properly followed.

You may not download, export or re-export this information except in full compliance with all applicable laws and regulations, including all United States export laws and regulations.

THE MANUFACTURER MAKES NO GUARANTEE ABOUT THE CONTENT OF THESE PUBLICATIONS. THE PUBLICATIONS ARE PROVIDED "AS-IS" AND WITHOUT WARRANTY OF ANY KIND, EITHER EXPRESSED OR IMPLIED, INCLUDING BUT NOT LIMITED TO IMPLIED WARRANTIES OF MERCHANTABILITY, NON-INFRINGEMENT, AND FITNESS FOR A PARTICULAR PURPOSE.

Printed in USA